

Fastener and Fitting Seals

aerospace climate control electromechanical filtration fluid & gas handling hydraulics pneumatics process control sealing & shielding



ENGINEERING YOUR SUCCESS.





FAILURE OR IMPROPER SELECTION OR IMPROPER USE OF THE PRODUCTS AND/OR SYSTEMS DESCRIBED HEREIN OR RELATED ITEMS CAN CAUSE DEATH, PERSONAL INJURY AND PROPERTY DAMAGE.

This document and other information from Parker Hannifin Corporation, its subsidiaries and authorized distributors provide product and/or system options for further investigation by users having technical expertise. It is important that you analyze all aspects of your application and review the information concerning the product or system in the current product catalog. Due to the variety of operating conditions and applications for these products or systems, the user, through its own analysis and testing, is solely responsible for making the final selection of the products and systems and assuring that all performance, safety and warning requirements of the application are met.

The products described herein, including without limitation, product features, specifications, designs, availability and pricing, are subject to change by Parker Hannifin Corporation and its subsidiaries at any time without notice.

Fastener and Fitting Seals

Table of Contents

| Fastener and Fitting Seals | |
|---|------|
| Introduction | 2 |
| How to Use This Guide | 3 |
| Stat-O-Seal® | |
| How the Stat-O-Seal Works | 4 |
| Stat-O-Seal Features | 4 |
| 600 Series Stat-O-Seal | 5 |
| NAS 1523 Series Stat-O-Seal | |
| 610 Series Stat-O-Seal | 10 |
| High Pressure Considerations | |
| Stat-O-Seal Recommended Fastening Torque | 13 |
| ThredSeal™ | |
| Applications | 14 |
| ThredSeal Features | 14 |
| Key Benefits | 14 |
| Design Requirements | 14 |
| Maximum Pressure Recommendation | 14 |
| Installation Notes | 15 |
| Special Considerations for Adjusting Screws | 16 |
| 750 Series ThredSeal | 16 |
| Lock-O-Seal® | |
| 800 Series Lock-O-Seal | 17 |
| Part Number Conversion List | 19 |
| Specialty Products | 20 |
| Offer of SaleInside Back Co | over |

Fastener and Fitting Seals

Introduction

Most fluid systems have fasteners that must be sealed. Parker's fastener seal designs found in the Stat-O-Seals and ThredSeals feature an elastomeric sealing element molded in place within a metal retainer (washer). Although resembling a simple O-ring groove concept, the mold in place fastener seal offers numerous advantages. Ideal for sealing small and miniature sizes, the Parker Lock-O-Seal is a two-piece combination seal comprising a separately molded O-ring fitted within a surrounding metal washer. Other speciality fastener seals are also available.

Stat-O-Seals

- Intended to seal immediately under the head of a bolt
- 600 Series: Intended for sealing English unit fasteners
- NAS1523 Series: Applications that require conformance to NAS1523
- 610 Series: Intended for sealing metric unit fasteners from 5mm to 22mm

ThredSeals

- · Intended for sealing directly on the fastener threads
- 750 Series: Intended for sealing most UNC and UNF threads

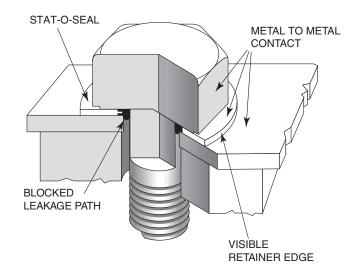
Lock-O-Seals

- 800 Series: Intended to seal immediately under the head of a bolt
- · Ideal for sealing small and miniature sizes
- Special material combinations not available as a 600 Series Stat-O-Seal

Specialty Products

- · Fastener seal kits
- 250 Lock-O-Seals for sealing straight tube fittings and banjo style fittings
- · Food, beverage and FDA related applications
- Custom designed fastener and fitting seals







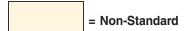
How to Use This Guide

Building a Part Number

This guide includes an intelligent part numbering system which allows users to build their own part number from a wide selection of available elastomers, retainer materials, and part sizes. Each material option and size is color coded to guide the user towards the most economical and readily available part number selections.



Whenever possible materials and sizes represented in white should be selected. These material combinations and sizes are the most economical and readily available, and will work for most general industrial applications.



If there are specific application requirements such as sealing aggressive fluids, extreme temperatures, or certification requirements that are outside the recommended usage parameters for "white" coded materials, those that are color coded yellow should be evaluated next. Some part numbers built from "yellow" coded materials may have price premiums and/or slightly longer lead times due to raw material cost, manufacturability and economies of scale.

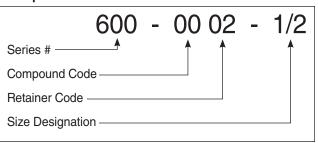


When none of the "white" and/or "yellow" coded material or size combinations meet your application requirements the options that are color coded "gray" should then be considered. Consult the Parker CSS Division prior to ordering part numbers which consist of "gray" coded material or size options. Special minimums, production preparation charges, and/or extended lead times may apply. Some material and size combinations are not feasible to manufacture and are thus not available.

NAS1523 Series

Material color codes do not apply to NAS1523 Series. Material selections are governed by NAS specifications.

Example Part Number



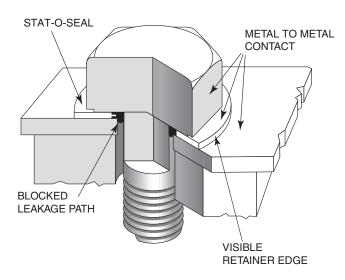


Stat-O-Seal

How the Stat-O-Seal Works

The Stat-O-Seal is designed with a pre-calculated interference factor built into the teardrop shaped elastomeric seal. The cross section free height of the rubber is greater than the metal retainer, providing the proper compression without squeezing the seal beyond its elastic limit.

As the fastener is installed into the mating hardware, the Stat-O-Seal is compressed down to the retainer thickness. The retainer provides a positive alternate load path for fastener torque and forms a protective gland area for the confinement of the seal in a controlled state. Since the elastomer seal cannot move outward, the mass of the seal is forced inward against the shank of the fastener and against the mating surfaces, creating a positive seal. This principle is known as **controlled confinement sealing.** The diameter of the fastener head should always exceed that of the maximum "E diameter" (see dimensional sketch on page 5) in order to preserve this principle.



Stat-O-Seal Features

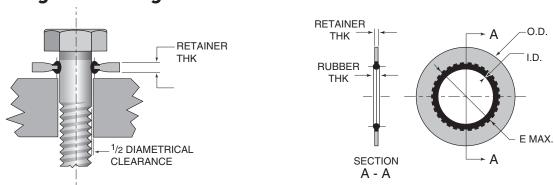
Parker Stat-O-Seals are one-piece, molded-in-place seals with the rubber sealing element mechanically and/or chemically bonded to the metal retainer. Parker's "Splined and Coined" mechanical bonding feature is used on many 600, NAS1523 and 610 series sizes. This feature ensures a positive attachment of the rubber to the retainer, eliminating missing or loose seal elements associated with bonded seals. Stat-O-Seals are designed to seal beneath the head of the fastener as shown for both internal and external pressure and vacuum systems.

Stat-O-Seals offer users long and reliable service, a high degree of reusability and easy assembly. The Stat-O-Seal's unique features provide many advantages and benefits as shown below:

- No machined O-ring grooves are required in the mating flange
- Precisely controlled optimum percent squeeze eliminates over compression
- The retainer edge is visible after installation allowing for easy visual inspection and reducing failures caused by missing seals
- The self centering design provides easy and accurate placement of the seal
- The solid metal to metal contact improves joint stability and eliminates re-torquing
- · Long reliable service and a high level of reusability
- · Rubber/bolt interference provides for easy assembly

600 Series Stat-O-Seal

Designed for English Unit Fasteners



| | | 600 \$ | Series Stat-O | -Seal Dimens | ions | | |
|---------------------------|--------------------------|-------------------------|---------------------------------|-------------------------|--|--|---|
| Fastener Size | Thread Major Diameter | I.D. ± .010 | E Diameter ¹ Max. | O.D. ± .010 | Retainer Thickness | Rubber Thickness | Diametrical Clearance ² |
| #6 #8 #10 | .138 .164 .190 | .130 .156 .180 | .229 .255 .317 | .385 .385 .443 | .040 ±.004 .040 ±.004 .050 ±.005 | .050 ±.003 .050 ±.003 .072 ±.005 | 1/64 Max. 1/64 Max. 1/64 Max. |
| #10 O/S 1/4 1/4 OS | .190 .250 .250 | .186 .240 .245 | .365 .381 .422 | .468 .505 .531 | | | 1/64 to 1/32 1/64 Max. 1/64 to 1/32 |
| 5/16 3/8 7/16 | .312 .375 .438 | .301 .364 .427 | .488 .546 .618 | .603 .666 .760 | | | |
| 1/2 9/16 5/8 | .500 .562 .625 | .490 .552 .615 | .696 .759 .818 | .880 1.067 1.193 | 1 | 1 | |
| 11/16 3/4 13/16 | .688 .750 .812 | .674 .740 .798 | .898 .982 1.048 | 1.260 1.322 1.416 | .050 ±.005 .064 ±.005 | .072 ±.005 .096 ±.005 | |
| 7/8 15/16 1 | .875 .938 1.000 | .864 .921 .988 | 1.105 1.172 1.234 | 1.510 1.635 1.760 | | | |
| 1-1/16 1-1/8 1-3/16 | 1.063 1.125 1.188 | 1.050 1.106 1.167 | 1.290 1.351 1.442 | 1.822 1.885 1.947 | | | |
| 1-1/4 1-5/16 1-3/8 | 1.250 1.313 1.375 | 1.229 1.290 1.352 | 1.474 1.567 1.631 | 2.010 2.072 2.135 | | 1 | |
| 1-7/16 1-1/2 1-5/8 | 1.438 1.500 1.625 | 1.413 1.475 1.600 | 1.693 1.817 1.942 | 2.197 2.260 2.385 | .064 ±.005 .091 ±.005 | .096 ±.005 .133 ±.005 | |
| 1-3/4 1-7/8 2 | 1.750 1.875 2.000 | 1.725 1.850 1.975 | 2.067 2.192 2.317 | 2.510 2.635 2.760 | .091 ±.005 | .133 ±.005 | |
| 3 | 3.000 | 2.975 | 3.430 | 5.500 | .120 ±.005 | .175 ±.005 | 1/64 to 1/32 |

Notes:



¹⁾ The fastener head diameter must be greater than the "E" diameter. A cover washer is recommended when the fastener head is near or below the "E" diameter.

²⁾ In place of a clearance diameter, a chamfer with an outside diameter equal to that of the recommended diametrical clearance may be used.

600 Series Stat-O-Seal

600 - XX XX - X

| Code | Seal Compound | Specification | Recommended Uses | Recommended Operating Temperature |
|------|-----------------------------------|--|--|---|
| 00 | Commercial Standard Nitrile | None General Purpose | General industrial environments, petroleum fluids and cold/room temperature water | -30°F to +225°F |
| 01 | N406-60 Nitrile | SAE AMS-R-6855, Class 1, Grade 60 | General industrial environments, petroleum fluids and cold/room temperature water | -40°F to +225°F |
| 15 | N1840-90 Nitrile | ASTM D2000 M3CH910 B34 EO16 EO36 | General industrial environments, petroleum fluids and cold/room temperature water | -40°F to +225°F |
| 02 | NM304-75 Nitrile | MIL-P-25732 | Jet fuel, low temperature applications, petroleum fluids and cold/room temperature water | -65°F to +225°F |
| 04 | 47-071 Nitrile | SAE AMS-R-7362, Type 1 | MIL-PRF-7808 Synthetic engine oil | -60°F to +180°F |
| 06 | S604-70 Silicone | SAE AMS 3304 | Air, weathering and gases | -65°F to +400°F |
| 07 | C408-70 Neoprene | ASTM D2000 M3BC710 A14 B14 E034 F17 Z1 | Refrigerant, Silicate ester fluids, weathering | -35°F to +250°F |
| 31 | V720-75 Fluorocarbon | SAE AMS 7276 | Air, petroleum fluids, hydrocarbons, silicone fluids, many acids, and vacuum applications | -20°F to +400°F |
| 50 | E1267-80 Ethylene Propylene | NAS 1613 | Water, steam, ozone and weather resistant, automotive brake fluid, Skydrol, phosphate esters | -70°F to +250°F |
| 60 | L1830-60 Fluorosilicone | MIL-DTL-25988, Type I, Class 1, Grade 60 | Petroleum fluids, silicone fluids, silicate esters | -85°F to +350°F |
| 63 | SM355-75 Silicone | SAE AMS 7267 | FDA conforming compound: Air, weathering and gases | -60°F to +400°F |
| 83 | E515-80 Ethylene Propylene | Commercial | Water, steam, ozone and weather resistant, automotive brake fluid, Skydrol, phosphate esters | -65°F to +250°F |
| 05 | N602-70 Nitrile | SAE AMS-P-5315 | General industrial environments, petroleum fluids and cold/room temperature water | -70°F to +180°F |
| 09 | Special Compound | Add Parker | compound number to end of part number to complete c | all out |
| 82 | B318-70 Butyl | SAE AMS 3238 | Skydrol and other phosphate esters, water, steam and air | -65°F to +212°F |
| 81 | E529-60 Ethylene Propylene | Commercial | Water, steam, ozone and weather resistant, automotive brake fluid, Skydrol, phosphate esters | -65°F to +250°F |

600 - XX XX - X

| Code | Retainer Material | Finish |
|------|---|--|
| 02 | Low-Carbon Steel, ASTM A 109/A 109M | Zinc Plated Per ASTM B 633 Type I |
| 00 | Low-Carbon Steel, Commercial Grade | Cadmium Plated, Commercial Grade |
| 01 | Low-Carbon Steel, ASTM A 109/A 109M | Cadmium Plated Per SAE AMS-QQ-P-416 |
| 15 | 7075-T6 Aluminum SAE AMS-QQ- A-250/12 | Anodize Per MIL-A-8625, Type II, Class I |
| 30 | 302/304 Stainless Steel, SAE AMS 5513 | Passivate Per AMS 2700 |
| 32 | 316 Stainless Steel Per SAE AMS 5524 Annealed | Passivate Per AMS 2700 |
| 42 | 4130 Chrome Molybdenum Steel, SAE-AMS 6350, Heat Treated to 120,000 psi min. tensile strength HR _c 26-30 | Cadmium Plated Per SAE AMS-QQ-P-416 Type II, Dyed Black, Class 2 |
| 43 | 4130 Chrome Molybdenum Steel, SAE-AMS 6350, Heat Treated to 120,000 psi min. tensile strength, HR _c 26-30 | Zinc Plated Per ASTM B 633 Type II, Dyed Black |

| 10 |
|--------|
| 10 O/S |
| 1/4 |
| 1/4 OS |
| 5/16 |
| 3/8 |
| 7/16 |
| 1/2 |
| 9/16 |
| 5/8 |
| 3/4 |
| 7/8 |
| 1 |
| 11/16 |
| 13/16 |
| 15/16 |
| 1-1/16 |
| 1-1/8 |
| 1-3/16 |
| 1-1/4 |
| 1-5/16 |
| 1-3/8 |
| 1-7/16 |
| 1-1/2 |
| 1-5/8 |
| 1-3/4 |
| 1-7/8 |
| 2 |
| 3 |
| |

Size (dash number) 6 8

= Standard: General Application

= Non Standard

= Special: Consult Factory Prior to Ordering

Notes:

1) For more detailed compound information see the Parker O-Ring Handbook (ORD 5700).

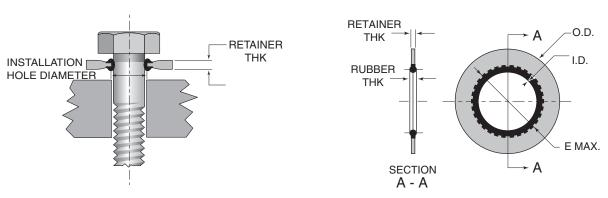
Example P/N:

600-0002-1/2 = Commercial Nitrile, Steel-Zinc Plated, Size 1/2



NAS 1523 Series Stat-O-Seal

Designed for Applications Requiring NAS1523 Conformance



| | | NAS | S1523 Stat-O- | Seal Dimensi | ons | | |
|-----------------------|---------------------------|-------------------------|-------------------------|-------------------------|--------------------------|--------------------------|---|
| NAS Dash Number | Fastener Size | I.D. ± .010 | E Diameter Max. | O.D. + .020 /005 | Retainer Thickness | Rubber Thickness | Installation Hole Dia. |
| -06 -08 | #6 #8 | .130 .156 | .229 .255 | 0.375 0.375 | .040 ±.004 .040 ±.004 | .050 ±.003 .050 ±.003 | .137/.154 .165/.180 |
| -3 | #10 | .180 | .317 | 0.438 | .050 ±.005 | .072 ±.005 | .191/.205 |
| -4 -5 -6 | 1/4 5/16 3/8 | .240 .301 .364 | .445 .508 .571 | 0.500 0.593 0.656 | | | .251/.265 .327/.344 .390/.405 |
| -7 -8 -9 | 7/16 1/2 9/16 | .427 .490 .552 | .634 .696 .759 | 0.750 0.875 1.062 | | | .453/.468 .515/.531 .577/.594 |
| -10 -11 -12 | 5/8 11/16 3/4 | .615 .674 .740 | .818 .924 .982 | 1.188 1.250 1.312 | .050 ±.005 .064 ±.005 | .072 ±.005 .096 ±.005 | .640/.656 .703/.718 .765/.781 |
| -13 -14 -15 | 13/16 7/8 15/16 | .798 .864 .921 | 1.048 1.105 1.172 | 1.406 1.500 1.625 | | | .827/.843 .890/.906 .953/.968 |
| -16 -17 -18 | 1 1-1/16 1-1/8 | .988 1.050 1.106 | 1.234 1.290 1.351 | 1.750 1.812 1.875 | | | 1.015/1.032 1.077/1.093 1.140/1.156 |
| -19 -20 -21 | 1-3/16 1-1/4 1-5/16 | 1.167 1.229 1.290 | 1.413 1.474 1.536 | 1.937 2.000 2.062 | | | 1.203/1.218 1.265/1.281 1.328/1.344 |
| -22 -23 -24 | 1-3/8 1-7/16 1-1/2 | 1.352 1.413 1.475 | 1.597 1.641 1.820 | 2.125 2.187 2.250 | .064 ±.005 .091 ±.005 | .096 ±.005 .133 ±.005 | 1.390/1.406 1.452/1.468 1.515/1.531 |
| -26 -28 -30 | 1-5/8 1-3/4 1-7/8 | 1.600 1.725 1.850 | 1.945 2.070 2.195 | 2.375 2.500 2.625 | | | 1.640/1.656 1.765/1.781 1.890/1.906 |
| -32 | 2 | 1.975 | 2.320 | 2.750 | .091 ±.005 | .133 ±.005 | 2.015/2.031 |

NAS1523 XX XX

| Code | Retainer Material | Finish |
|------|---|--|
| AA | 7075-T6 Aluminum SAE-AMS- QQ-A-250/12 (*1) | Anodize Per MIL-A-8625, Type II, Class I |
| С | 302/304 Stainless Steel, SAE AMS 5513 | Passivate Per AMS 2700 Method 1, Class 4 |
| _ | 4130 Chrome Molybdenum Steel, SAE AMS 6350, Heat Treated to Rockwell C26 to C33 | Cadmium Plated Per SAE AMS-QQ-P-416 Type II, Class 2, Dyed Black |

| Co | de | Size (dash number) | Со | de | Seal Compound | Specification | Recommended Uses | Recommended Operating Temperature | Color Code | | | |
|----|---------------|--------------------------|----------|----|----------------------------|---|---|---|---------------|------------------|----------|------|
| 06 | - | 6 8 | | | N406-60 | SAE AMS-R-6855. | General industrial environments, | -40°F to | | | | |
| 3 | \rightarrow | 10 | - | В | Nitrile | Class 1, Grade 60 | petroleum fluids and cold/room | +225°F | Black | | | |
| 5 | 5 | 5/16 | | | | | temperature water | | | | | |
| 6 | 3 | 3/8 | | | | | Air, petroleum fluids, hydrocarbons, | _ | | | | |
| 7 | 7 | 7/16 | E | Е | V720-75 Fluorocarbon | SAE AMS 7276 | silicone fluids, many | -20°F to +400°F | Gray | | | |
| 8 | 3 | 1/2 | | | Tuolocarbon | AIVIG 7270 | acids, and vacuum | 7400 1 | | | | |
| 9 |) | 9/16 | | | | | applications | | | | | |
| 10 | 0 | 5/8 | | | | SAE | General industrial environments. | | | | | |
| 11 | 1 | 11/16 | F | F | F | F | F | N406-60 | AMS-R-6855, | petroleum fluids | -40°F to | None |
| 12 | \rightarrow | 3/4 | | | Nitrile | Class 1, Grade 60 | and cold/room | +225°F | | | | |
| 10 | 3 | 13/16 | | | \rightarrow | | Grade 00 | temperature water | | | | |
| 14 | \rightarrow | 7/8 | Н | | SM355-75 | SAE | Air, weathering | -60°F to | | | | |
| 15 | - | 15/16 | | Н | Silicone | AMS 7267 | and gases, FDA conforming | +400°F | Brown | | | |
| 16 | - | 1 | | | | | Skydrol and other | | | | | |
| 17 | \rightarrow | 1-1/16 | N | J | B318-70 Butyl | SAE AMS 3238 | phosphate esters, | -65°F to +212°F | Green | | | |
| 19 | - | 1-3/16 | | | Butyi | AIVIO 0200 | water, steam and air | 72121 | | | | |
| 20 | - | 1-3/16 | | | | | Water, steam, | | | | | |
| 2 | - | 1-5/16 | | , | E1267-80 Ethylene | NAS 1613 | ozone and weather resistant, automotive | -70°F to | Purple | | | |
| 22 | • | 1-3/8 | ' | | Propylene | 10.00 1010 | brake fluid, Skydrol, | +250°F | I dipic | | | |
| 23 | - | 1-7/16 | | | | | phosphate esters | | | | | |
| 24 | - | 1-1/2 | | | | MIL-DTL-25988, | Petroleum fluids. | _ | | | | |
| 26 | 6 | 1-5/8 | F | 2 | L1830-60 Fluorosilicone | Type I, Class 1, | silicone fluids, | -85°F to +350°F | Red | | | |
| 28 | 8 | 1-3/4 | | | Fluorosilicone | Grade 60 | silicate esters | +350 F | | | | |
| 30 | 0 | 1-7/8 | <u> </u> | | S604-70 | SAE | Air, weathering | -65°F to | | | | |
| 32 | 2 | 2 | V | V | Silicone | AMS 3304 | and gases | +400°F | White | | | |
| | | | Y | , | 47-071 Nitrile | SAE AMS-R-7362, Type 1, Grade 60 | MIL-L-7808 Synthetic engine oil | -60°F to +180°F | Yellow | | | |

1) Material specifications shown are prior to molding. The processing conditions for some elastomers may slightly anneal the retainer.

Example Part Numbers:

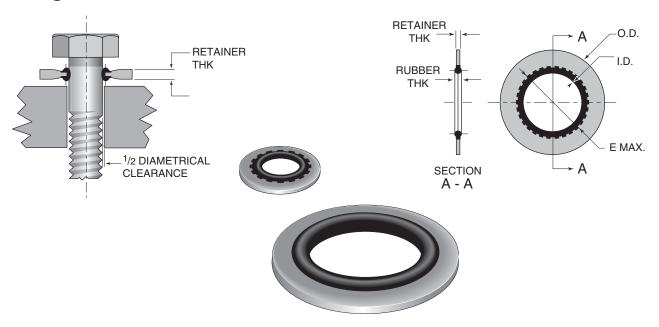
Material color codes do not apply. Material selections are governed by NAS specifications.

NAS1523AA12R = 7075-T6 Aluminum - Anodized, L1830-60 Elastomer, 3/4 Size NAS1523C10B = 302/304 Stainless Steel – Passivated, N406-60 Elastomer, 5/8 Size NAS1523-10B = Chrome Moly Steel - Cad Plated, N406-60 Elastomer, 5/8 Size



610 Series Stat-O-Seal

Designed for Metric Fasteners



| 610 Series Stat-O-Seal Dimensions | | | | | | | |
|-----------------------------------|-----------------------------------|---|-----------------------------------|--|--|---|--|
| Fastener Size mm | I.D. ± 0.25 mm (± .010 in.) | E Diameter ¹ ± 0.25 mm (± .010 in.) | O.D. ± 0.25 mm (± .010 in.) | Retainer Thickness ± 0.13 mm (± .005 in.) | Rubber Thickness ± 0.13 mm (± .005 in.) | Diametrical Clearance ² Max. mm (in.) | |
| 5 | 4.83 | 6.40 | 9.78 | 1.02 | 1.32 | 0.25 | |
| | (.190) | (.252) | (.385) | (.040) | (.052) | (.010) | |
| 6 | 5.79 | 7.80 | 11.25 | 1.27 | 1.68 | 0.25 | |
| | (.228) | (.307) | (.443) | (.050) | (.066) | (.010) | |
| 8 | 7.77 | 10.57 | 13.49 | 1.27 | 1.68 | 0.38 | |
| | (.306) | (.416) | (.531) | (.050) | (.066) | (.015) | |
| 10 | 9.73 | 12.24 | 15.32 | 1.27 | 1.68 | 0.38 | |
| | (.383) | (.482) | (.603) | (.050) | (.066) | (.015) | |
| 12 | 11.71 | 15.52 | 19.30 | 1.27 | 1.68 | 0.38 | |
| | (.461) | (.611) | (.760) | (.050) | (.066) | (.015) | |
| 14 | 13.67 | 17.60 | 22.35 | 1.27 | 1.68 | 0.38 | |
| | (.538) | (.693) | (.880) | (.050) | (.066) | (.015) | |
| 16 | 15.67 | 19.18 | 27.10 | 1.27 | 1.68 | 0.38 | |
| | (.617) | (.755) | (1.067) | (.050) | (.066) | (.015) | |
| 20 | 19.66 | 24.21 | 33.38 | 1.63 | 2.44 | 0.38 | |
| | (.774) | (.953) | (1.314) | (.064) | (.096) | (.015) | |
| 22 | 21.62 | 27.38 | 31.50 | 1.27 | 1.68 | 0.38 | |
| | (.851) | (1.080) | (1.240) | (.050) | (.066) | (.015) | |

Notes:



¹⁾ The fastener head diameter must be greater than the "E" diameter. A cover washer is recommended when the fastener head is near or below the

²⁾ In place of a clearance diameter, a chamfer with an outside diameter equal to that of the recommended diametrical clearance may be used.

610-XX XX - X

| | 01 | | | Recommended | |
|------|-----------------------------------|--|---|--------------------------|--|
| Code | Seal Compound | Specification | Recommended Uses | Operating Temperature | |
| 00 | Commercial Standard Nitrile | None General Purpose | General industrial environments, petroleum fluids and cold/room temperature water | -30°F to +225°F | |
| 01 | N406-60 Nitrile | SAE AMS-R-6855, Class 1, Grade 60 | General industrial environments, petroleum fluids and cold/room temperature water | -40°F to +225°F | |
| 15 | N1840-90 Nitrile | ASTM D2000 M3CH910 B34 EO16 EO36 | General industrial environments, petroleum fluids and cold/room temperature water | -40°F to +225°F | |
| 02 | NM304-75 Nitrile | MIL-P-25732 | Jet fuel, low temperature applications, petroleum fluids and cold/room temperature water | -65°F to +225°F | |
| 04 | 47-071 Nitrile | SAE AMS-R-7362, Type 1 | MIL-PRF-7808 Synthetic engine oil | -60°F to +180°F | |
| 06 | S604-70 Silicone | SAE AMS 3304 | Air, weathering and gases | -65°F to +400°F | |
| 07 | C408-70 Neoprene | ASTM D2000 M3BC710 A14 E034 F17 Z1 | Refrigerant, Silicate ester fluids, weathering | -35°F to +250°F | |
| 31 | V720-75 Fluorocarbon | SAE AMS 7276 | Air, petroleum fluids, hydrocarbons, silicone fluids, many acids, and vacuum applications | -20°F to +400°F | |
| 50 | E1267-80 Ethylene Propylene | NAS 1613 | Water, steam, ozone and weather resistant, automotive brake fluid, Skydrol, phosphate esters | -70°F to +250°F | |
| 60 | L1830-60 Fluorosilicone | MIL-DTL-25988, Type I, Class 1, Grade 60 | Petroleum fluids, silicone fluids, silicate esters | -85°F to +350°F | |
| 63 | SM355-75 Silicone | SAE AMS 7267 | FDA conforming compound: Air, weathering and gases | -60°F to +400°F | |
| 83 | E515-80 Ethylene Propylene | Commercial | Water, steam, ozone and weather resistant, automotive brake fluid, Skydrol, phosphate esters | -65°F to +250°F | |
| 05 | N602-70 Nitrile | SAE AMS-P-5315 | General industrial environ- ments, petroleum fluids and cold/room temperature water | -70°F to +180°F | |
| 09 | Special Compound | Add Parke | Add Parker compound number to end of part to complete call out | | |
| 82 | B318-70 Butyl | SAE AMS 3238 | Skydrol and other phosphate esters, water, steam and air | -65°F to +212°F | |
| 81 | E529-60 Ethylene Propylene | Commercial | Water, steam, ozone and weather resistant, automotive brake fluid, Skydrol, phosphate esters | -65°F to +250°F | |

| Code | Retainer Material | Finish |
|------|---|---|
| 02 | Low-Carbon Steel SAE 1020/1030 per ASTM A109/109M | Zinc Plated per ASTM B633, Type II, SC 3 Dyed Black, Trivalent Chromate |
| 30 | Type 302/304 Stainless Steel Per SAE AMS 5513 Annealed | Passivate Per AMS 2700 |
| 44 | 4130 Chrome Molybdenum Steel, SAE-AMS6350, Heat Treated to 120,000 psi min. tensile strength, HR _c 26-30 | Zinc Plated Per ASTM B 633 Type III, Clear |

= Standard: General Application = Non Standard

> = Special: Consult Factory Prior to Ordering

Example Part Number:

610-1544-10 = N1840-90 Elastomer, 4120 Chrome Moly Steel - Zinc Plated, N1840-90 Elastomer, 10mm Size



Stat-O-Seal

Stat-O-Seal High Pressure Considerations

Maximum Pressures Guidelines

The operating pressure of a Stat-O-Seal must be kept well below the pressure at which the retainer metal would rupture. The tables on this page give the maximum recommended internal operating pressure for 600 and 610 Series Stat-O-Seals as determined by hoop stress calculations. A safety factor of 3 was used along with the tensile yield strength for low carbon steel and chrome moly steel.

Although 7075-T6 is used for the aluminum retainers the actual material temper may vary on parts containing certain elastomers due to exposure to heat during processing. A safety factor of 4 was used when calculating the maximum safe operating pressure for aluminum to account for this variation. A safety factor of 2 was used for 304 stainless steel (annealed) due to the large differential between yield and ultimate strength.

All of the values assume adequate joint integrity to preclude flange separation and are based on static pressure. Metal fatigue should be factored in when necessary. Consult the factory for more information on sealing external pressures, vacuum service, or when sealing gaseous pressure greater than 200 psi.

Bolt Torque for High Pressure Applications

High pressure fluids acting under the head of a bolt tend to stretch it, lifting the bolt head off its seat. When this happens, the space exposed under the bolt head can permit the Stat-O-Seal elastomer to extrude and fail. It is, therefore, important in high pressure applications to torque the bolt well at assembly, providing enough prestress in the bolt to prevent stretching.

Clearance for Extra Rubber

Most Stat-O-Seals have some excess rubber (see recommended diametrical clearance), and clearance must be provided to receive it. In low pressure applications, this clearance may be either in the mounting surface or in a washer between the bolt head and the Stat-O-Seal. In high pressure applications, however, the normal clearance must be on the high pressure side of the Stat-O-Seal, with little or no clearance on the low pressure side. Otherwise, the fluid pressure will extrude too much rubber into the clearance gap, resulting in a leak.

| 600 Series – Maximum Recommended Safe Operating Pressure | | | | | |
|--|----------------------------|-------------------------------|----------------------------------|-----------------------------|--|
| Fastener Size | 7075-T6 Aluminum psi | Low Carbon Steel psi | 304 Stainless Steel psi | Chrome Moly Steel psi | |
| -6 | 10800 | 10800 | 9500 | 20000 | |
| -8 | 8000 | 8000 | 7000 | 14900 | |
| -10 | 6220 | 6200 | 5500 | 11500 | |
| -10 OS | 4350 | 4300 | 3800 | 8000 | |
| 1/4 | 5100 | 5000 | 4500 | 9500 | |
| 1/4 OS | 4000 | 4000 | 3500 | 7500 | |
| 5/16 | 3650 | 3600 | 3200 | 6800 | |
| 3/8 | 3400 | 3400 | 3000 | 6400 | |
| 7/16 | 3650 | 3600 | 3200 | 6800 | |
| 1/2 | 4250 | 4200 | 3750 | 7900 | |
| 9/16 | 6675 | 6600 | 5900 | 12400 | |
| 5/8 | 7600 | 7500 | 6700 | 14100 | |
| 11/16 | 6700 | 6600 | 5900 | 12400 | |
| 3/4 | 5700 | 5700 | 5000 | 10600 | |
| 13/16 | 5800 | 5800 | 5100 | 10800 | |
| 7/8 | 6075 | 6000 | 5350 | 11300 | |
| 15/16 | 6575 | 6500 | 5800 | 12250 | |
| 1 | 7100 | 7000 | 6275 | 13250 | |
| Above 1" Co | nsult Factory | | | | |

| 610 | 610 Series – Maximum Recommended | | | | | | |
|------|----------------------------------|----------------------------|--|-----|--|--|--|
| | Safe O | perating P | ressure | | | | |
| Size | Chrome Mo to 175KS | oly Steel HT SI Tensile | Chrome Moly Steel HT to 120KSI Tensile | | | | |
| (mm) | psi | MPa | psi | MPa | | | |
| 5 | 22500 | 155 | 15250 | 105 | | | |
| 6 | 18875 | 130 | 12850 | 89 | | | |
| 8 | 11600 | 80 | 7900 | 54 | | | |
| 10 | 10500 | 72 | 7200 | 50 | | | |
| 12 | 10500 | 72 | 7100 | 49 | | | |
| 14 | 11750 | 81 | 8000 | 55 | | | |
| 16 | 18400 | 127 | 12500 | 86 | | | |
| 20 | 17000 | 117 | 11500 | 79 | | | |
| 22 | 6300 | 43 | 4350 | 30 | | | |

Stat-O-Seal Recommended Fastening Torque

When fastening torques are discussed by engineers there is often controversy. There are many variables such as wrenching methods and thread friction (influenced by lubrication, plating, surface finishes, length of grip, class of thread, etc.) that may influence the load applied to a fastener.

Parker Stat-O-Seals provide a certain amount of latitude when it comes to torque requirements. Actually, Stat-O-Seals are capable of sealing low pressures when only finger tight.

When using a Stat-O-Seal the fastener should be torqued adequately to prevent joint separation when the system is pressurized and below the level at which the fastener or Stat-O-Seal retainer will yield. The tables on this page show a recommended range that will work for most Stat-O-Seal applications. The torque values displayed in the table may exceed the permissible torque values for many fastener materials. Contact your fastener supplier for the recommended torque limits of your fastener. Consult the factory for sizes not shown.

Lubricants are not required when installing Stat-O-Seals. If a lubricant is used, be sure it is compatible with the elastomer selected.

| 600 Series – Bolt Torque Recommendations | | | | | | | | |
|--|---------------|---------------|---------------|---------------|---------------|-----------------|---------------|---------------|
| | 7075 Al | uminum | Low Carl | bon Steel | Stainle | Stainless Steel | | /loly Steel |
| Size | lbin. Max. | lbin. Min. | lbin. Max. | lbin. Min. | lbin. Max. | lbin. Min. | lbin. Max. | lbin. Min. |
| -6 | 25 | 5 | 33 | 5 | 33 | 5 | 45 | 5 |
| -8 | 50 | 10 | 60 | 10 | 60 | 10 | 75 | 10 |
| -10 | 70 | 13 | 60 | 13 | 60 | 13 | 90 | 13 |
| -10 O/S | 80 | 13 | 60 | 13 | 60 | 13 | 95 | 13 |
| -1/4 | 110 | 40 | 100 | 40 | 100 | 40 | 145 | 40 |
| -1/4 OS | 110 | 40 | 100 | 40 | 100 | 40 | 145 | 40 |
| -5/16 | 115 | 60 | 180 | 60 | 140 | 60 | 180 | 60 |
| -3/8 | 216 | 80 | 220 | 80 | 220 | 80 | 230 | 80 |
| -7/16 | 330 | 110 | 280 | 110 | 300 | 110 | 400 | 110 |
| -1/2 | 360 | 130 | 540 | 130 | 420 | 130 | 600 | 130 |
| -9/16 | 500 | 450 | 800 | 450 | 1000 | 450 | 1000 | 450 |
| -5/8 | 1040 | 650 | 1100 | 650 | 1100 | 650 | 1700 | 650 |
| -3/4 | 1550 | 550 | 2900 | 550 | 2900 | 550 | 3800 | 550 |
| -7/8 | 1900 | 650 | 3900 | 650 | 3900 | 650 | 5400 | 650 |
| 1 | 2840 | 720 | 5900 | 720 | 5900 | 720 | 8000 | 720 |

| | 610 Series – Bolt Torque Recommendations | | | | | | | |
|--------------------|--|-----------------|----------------|-------------|---------------|---------------|----------------|-------------|
| | Chro | me Moly Steel I | HT to 175KSITe | ensile | Chro | me Moly Steel | HT to 120KSITe | ensile |
| Fastener Size (mm) | lbin. Min. | N-m Min. | lbin. Max. | N-m Max. | lbin. Min. | N-m Min. | lbin. Max. | N-m Max. |
| 5 | 13 | 1 | 106 | 12 | 13 | 1 | 74 | 8 |
| 6 | 40 | 5 | 177 | 20 | 40 | 5 | 125 | 14 |
| 8 | 60 | 7 | 399 | 45 | 60 | 7 | 275 | 31 |
| 10 | 80 | 9 | 798 | 90 | 80 | 9 | 550 | 62 |
| 12 | 130 | 15 | 1375 | 155 | 130 | 15 | 960 | 109 |
| 14 | 450 | 50 | 2217 | 250 | 450 | 50 | 1550 | 175 |
| 16 | 650 | 75 | 3326 | 375 | 650 | 75 | 2325 | 263 |

Note: The values in the tables above may exceed those recommended for some fasteners. Consult your fastener supplier for the recommended values.



ThredSeal

Applications

ThredSeals are safe and reliable seals for threaded devices. They are self-centering and non-directional, designed to seal directly against threads, without any special requirements.

ThredSeals can also offer considerable savings because they enable the use of low cost standard fasteners and full threaded fittings. They are easy to assemble and do not require special skills or tooling; simply push them on with a slight twisting motion and tighten the fastener.

ThredSeal Features

Unlike other cure-in-place thread sealing methods, ThredSeals are mechanical, not chemical in application. They can be easily assembled and removed, do not require set up cure time, and are easily parted from contacting surfaces without special tools or chemicals, providing easy access to the sealed areas.

ThredSeals seal at the recommended pressure and temperature levels by utilizing the bolt threads to form a contained elastomeric dam. If the elastomeric element is not damaged to the extent of tearing or rupturing, the seals are reusable. Close visual inspection after each removal is recommended, and the use of cover washers will reduce the possibility of tears or breaks in the rubber, as well as provide adequate seating surfaces for the nut.

Key Benefits

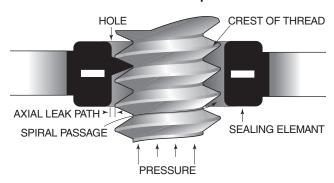
- Effective sealing for standard fastener sizes
- Self-centering
- · Non-directional
- · Easy to assemble and disassemble
- Readily available in standard fastener sizes

Design Requirements

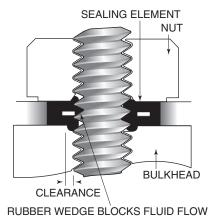
ThredSeals work by blocking all leak paths in a threaded fastener. They are used with standard bolts or screws and generally are seated on the nut side of the fastener. Unlike sealing directly underneath the bolt head, the nut side of the fastener has an additional spiral leak path, created by the threads, which will permit the fluid to wind its way through the helix.

ThredSeals have three wedge shaped protrusions on the inside of the seal. Since all standard screw threads have only a single V-shaped spiral channel, one of these wedges will always be in position to block the flow of fluid through this channel.

ThredSeal Uncompressed



ThredSeal Assembled



Maximum Pressure Recommendation

All standard ThredSeal sizes consisting of a low carbon steel retainer and commercial standard Nitrile have been static pressure tested to the limits shown in the following table. Many ThredSeal sizes are capable of sealing at pressures in excess of those shown in the table below, but it is recommend that customers test the part in their specific application when sealing higher pressures.

| Maximum Recommended Pressure | | | | |
|------------------------------|----------------------|------------------|--|--|
| Fastener | Material Combination | | | |
| Size | Commercial Nitrile | Low Carbon Steel | | |
| #6 to #12 | 2000 psi | | | |
| 1/4 to 1 | 5000 psi | | | |
| 1-1/8 and Up | Consult Factory | | | |



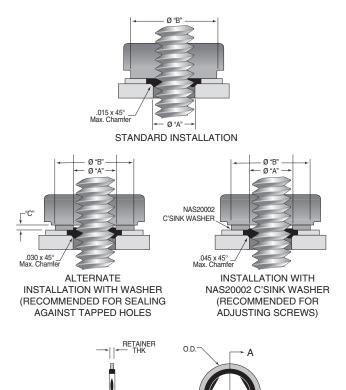
Installation Notes

In all ThredSeal applications, it is important that the rubber sealing element is completely covered by the adjacent metal parts to prevent extrusion of the rubber. To ensure proper coverage, the nut and/or washer that sits on the ThredSeal must have a minimum flat surface of diameter "B" in the table below.

Rubber is not a compressible material and thus must have a void into which it can flow while under load. ThredSeals are designed to seat against a clearance hole of diameter "A" in the table below. The required void can be provided through the clearance hole in the mounting surface, but in cases where the mounting hole is tapped, the same effect can be achieved with a washer or a counterbore of diameter "A" (clearance), either in the mounting surface or in the nut. In these cases, in order to provide adequate void space for the rubber, the washer thickness or counterbore depth is defined per dimension "C" in the table below. An NAS 20002 countersunk cover washer is recommended in adjusting screw applications.

Lubricants are not required to install ThredSeals. If a lubricant is used be sure it is compatible with the elastomer selected.

Note: For critical applications using UNF (Fine) threads, up to 20% additional void is recommended to avoid an overfill condition.



SECTION

| | 750 Series ThredSeal Dimensions | | | | | | | |
|------------------|---------------------------------|--------------------------------|----------------|---------------------------------|----------------------------|-------------------------------------|--|--|
| Fastener Size | Threads Pe UNC (Coarse) | r Inch (Ref.) UNF (Fine) | O.D. ± .010 | Retainer Thickness ± .005 | A Clearance Diameter | B Min. Dia. of Mating Surface | C Min. Washer Thk. or C-Bore Depth | |
| #6 | 32 | 40 | 0.406 | .050 | .143/.149 | 3/8 | 3/64 | |
| #8 | 32 | 36 | 0.406 | .050 | .170/.177 | 3/8 | 3/64 | |
| #10 | 24 | 32 | 0.469 | .050 | .198/.206 | 3/8 | 1/16 | |
| #12 | 24 | 28 | 0.562 | .050 | .224/.234 | 7/16 | 1/16 | |
| 1/4 | 20 | 28 | 0.562 | .050 | .260/.271 | 7/16 | 1/16 | |
| 5/16 | 18 | 24 | 0.687 | .064 | .327/.339 | 1/2 | 1/16 | |
| 3/8 | 16 | 24 | 0.750 | .064 | .392/.406 | 5/8 | 1/16 | |
| 7/16 | 14 | 20 | 0.906 | .078 | .458/.474 | 11/16 | 1/16 | |
| 1/2 | 13 | 20 | 1.000 | .078 | .523/.541 | 3/4 | 1/16 | |
| 9/16 | 12 | 18 | 1.094 | .094 | .589/.609 | 7/8 | 1/16 | |
| 5/8 | 11 | 18 | 1.187 | .094 | .654/.676 | 1 | 1/16 | |
| 3/4 | 10 | 16 | 1.375 | .109 | .788/.812 | 1-1/8 | 3/32 | |
| 7/8 | 9 | 14 | 1.562 | .109 | .921/.947 | 1-1/4 | 3/32 | |
| 1 | 8 | 12 | 1.750 | .120 | 1.054/1.082 | 1-7/16 | 3/32 | |
| 1-1/8 | 8 ¹ | 12 | 1.875 | .120 | 1.187/1.217 | 1-9/16 | 3/16 | |
| 1-1/4 | 8 ¹ | 12 | 2.000 | .120 | 1.321/1.353 | 1-11/16 | 3/16 | |
| 1-3/8 | 8 ¹ | 12 | 2.125 | .120 | 1.454/1.488 | 1-13/16 | 3/16 | |
| 1-1/2 | 8 ¹ | 12 | 2.250 | .120 | 1.587/1.623 | 1-15/16 | 3/16 | |
| 1-3/4 | 5 | N/A | 3.375 | .179 | 1.865/1.920 | 2-7/16 | 3/8 | |

¹⁾ Sizes 1-1/8, 1-1/4, 1-3/8, & 1-1/2 are not designed for standard course threads. Testing is recommended prior to use.



ThredSeal

Special Considerations for Adjusting Screws

When sealing adjusting screws or other applications where the seal will be disturbed frequently, a cover washer should be provided to reduce the tearing action of repeated adjustments. A cover washer is especially important if the screw will be adjusted while hydraulic pressure is applied. Since adjusting screws generally fasten into tapped holes, this washer is the most convenient place to provide the needed extra void. A

cone shaped void causes much less wear and tear than a clearance hole. NAS 20002 countersunk washers have proved useful for this purpose. There are occasions when this countersink cannot be provided by a cover washer and may be machined into the mating boss or nut, although the cover washer is the preferred method. Such a countersunk type void is mandatory with adjusting screws subject to frequent adjustment and may be used in a permanent installation as well.

750 - **XX XX** - **X**

| Code | Seal Compound | Specification | Recommended Uses | Recommended Operating Temperature |
|------|-----------------------------------|---|---|---|
| 00 | Commercial Standard Nitrile | None General Purpose | General industrial environments, petroleum fluids and cold/room temperature water | -30°F to +225°F |
| 01 | N406-60 Nitrile | SAE AMS-R-6855, Class 1, Grade 60 | General industrial environments, petroleum fluids and cold/room temperature water | -40°F to +225°F |
| 06 | S604-70 Silicone | SAE AMS 3304 | Air, weathering and gasses | -65°F to +180°F |
| 31 | V720-75 Fluorocarbon | SAE AMS 7276 | Air, petroleum fluids, hydrocarbons, silicone fluids, many acids, and vacuum applications | -20°F to +400°F |
| 83 | E515-80 Ethylene Propylene | Commercial | Water, steam, ozone and weather resistant, automotive brake fluid, Skydrol, phosphate esters | -65°F to +250°F |
| 09 | Special Compound | Add Parker of | compound number to end to complete call out | of part number |
| 30 | V1854-75 | ASTM D2000 M2HK710 A1-10 B37 EF31 E078 | Air, petroleum fluids, hydrocarbons, silicone fluids, many acids, and vacuum applications | -20°F to +400°F |
| 84 | E1823-75 Ethylene Propylene | Commercial | Water, steam, ozone and weather resistant, automotive brake fluid, Skydrol, phosphate esters | -65°F to +250°F |

| Code | Retainer Material | Finish | Size (dash number) |
|------|---------------------------------|------------------|--------------------------|
| | Low-Carbon | Zinc Plated, | 6 |
| 02 | Steel, ASTM A109/A109M | Commercial Grade | 8 |
| | | | 10 |
| | Low-Carbon Steel. | Cadmium Plated. | 12 |
| 00 | Commercial | Commercial Grade | 1/4 |
| | Grade | | 5/16 |
| | 7075-T6 | Anodize Per | 3/8 |
| 15 | Aluminum | MIL-A-8625, | 7/16 |
| | SAE AMS-QQ- A-250/12 | Type II, Class I | 1/2 |
| | Low-Carbon | | 9/16 |
| | Steel. | | 5/8 |
| 03 | Commercial | Nickel Plated | 3/4 |
| | Grade | | 7/8 |
| | 302/304 | Passivate Per | 1 |
| 30 | Stainless Steel, SAE AMS5513 | SAE AMS 2700 | 1-1/8 |
| | 316 Stainless Steel | Passivate Per | 1-1/4 |
| 32 | Per SAE AMS 5524 | SAE | 1-3/8 |
| J | Annealed | AMS 2700 | 1-1/2 |
| | | | 1-3/4 |
| | | | |

Notes:

1) For more detailed compound information see the Parker O-Ring Handbook (ORD 5700).

= Standard: General Application

= Non Standard

= Special: Consult Factory Prior to Ordering

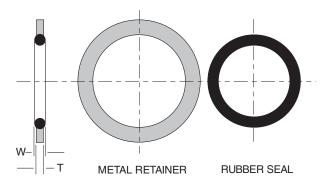
Example Part Number: 750-0002-1/2 = Commercial Nitrile, Steel-Zinc Plated, Size 1/2



800 Series Lock-O-Seals

The 800 Series Lock-O-Seal is a two piece combination seal comprised of a separately molded O-ring fitted within a surrounding metal washer. These Lock-O-Seals are intended to seal beneath the head of a fastener. Lock-O-Seals are recommended for use instead of 600 series Stat-O-Seals under the following circumstances:

- (1) To seal bolts, studs, or other fasteners in the small and miniature sizes –specifically #2, #4 and #5
- (2) The elastomer, retainer material or combination of both is not offered as a 600 Series Stat-O-Seal



| | 800 Series Lock-O-Seal Dimensions | | | | | | | | |
|----------|-----------------------------------|-----------|---------|----------|-----------|-----------|-----------|--------------|--|
| | Rubbe | er Seal | Metal F | Retainer | | | | | |
| Fastener | | W | | | | Т | | Diametrical | |
| Size | I.D. | Thickness | I.D. | O.D. | Tolerance | Thickness | Tolerance | Clearance | |
| 2 | .078 | .030 | .136 | .250 | ±.010 | .024 | ±.003 | 1/64 Max. | |
| 4 | .100 | .038 | .171 | .312 | | .027 | | 1/64 Max. | |
| 5 | .116 | .038 | .187 | .312 | | .027 | | 1/64 Max. | |
| 6 | .128 | .050 | .224 | .375 | | .040 | | 1/64 to 1/32 | |
| 8 | .154 | .050 | .250 | .375 | | .040 | | 1/64 Max. | |
| 10 | .176 | .050 | .274 | .438 | | .040 | | 1/64 to 1/32 | |
| 10 O/S | .176 | .066 | .312 | .438 | | .050 | | | |
| 1/4 | .239 | .051 | .333 | .500 | | .040 | | | |
| 1/4 O/S | .239 | .070 | .375 | .531 | | .050 | | | |
| 5/16 | .301 | .070 | .437 | .593 | | .050 | \ | | |
| 3/8 | .364 | .070 | .500 | .687 | | .050 | ±.003 | | |
| 7/16 | .425 | .070 | .562 | .750 | | .050 | ±.004 | | |
| 1/2 | .489 | .070 | .625 | .875 | | .050 | | | |
| 9/16 | .550 | .070 | .687 | 1.062 | | .050 | | | |
| 5/8 | .612 | .070 | .750 | 1.188 | | .050 | | | |
| 11/16 | .676 | .070 | .812 | 1.250 | | .050 | | | |
| 3/4 | .737 | .103 | .947 | 1.312 | | .075 | | | |
| 13/16 | .799 | .103 | 1.010 | 1.406 | | .075 | | | |
| 7/8 | .862 | .103 | 1.073 | 1.500 | | .075 | | | |
| 15/16 | .924 | .103 | 1.137 | 1.625 | | .075 | | | |
| 1 | .987 | .103 | 1.198 | 1.750 | | .075 | | | |
| 1-1/16 | 1.049 | .103 | 1.260 | 1.812 | | .075 | | | |
| 1-1/8 | 1.112 | .103 | 1.323 | 1.875 | | .075 | | | |
| 1-1/4 | 1.237 | .103 | 1.443 | 2.000 | | .075 | | | |
| 1-5/16 | 1.299 | .103 | 1.510 | 2.062 | | .075 | | | |
| 1-3/8 | 1.362 | .103 | 1.572 | 2.125 | + | .075 | | | |
| 1-7/16 | 1.424 | .103 | 1.635 | 2.188 | ±.010 | .075 | | | |
| 1-1/2 | 1.487 | .103 | 1.699 | 2.250 | ±.015 | .075 | | | |
| 1-5/8 | 1.612 | .103 | 1.827 | 2.375 | | .075 | | | |
| 1-3/4 | 1.737 | .103 | 1.947 | 2.500 | + | .075 | \ | \ | |
| 1-7/8 | 1.862 | .103 | 2.073 | 2.625 | ±.015 | .075 | ±.004 | 1/64 to 1/32 | |

Notes:



¹⁾ Refer to the Parker O-Ring Handbook (ORD 5700) for O-Ring shrinkage factors and tolerances.

²⁾ In place of a clearance diameter, a chamfer with an outside diameter equal to that of the recommended diametrical clearance may be used.

800 Series Lock-O-Seals

800 - XX XX - X

| Code | Seal Compound | Specification | Recommended Uses | Recommended Operating Temperature |
|------|-----------------------------------|---|---|---|
| 00 | Commercial Standard Nitrile | None General Purpose | General industrial environments, petroleum fluids and cold/room temperature water | -40°F to +225°F |
| 01 | N406-60 Nitrile | SAE AMS-R-6855, Class 1, Grade 60 | General industrial environments, petroleum fluids and cold/room temperature water | -40°F to +225°F |
| 02 | NM304-75 Nitrile | MIL-P-25732 | Jet fuel, low temperature applications, petroleum fluids and cold/room temperature water | -65°F to +225°F |
| 04 | 47-071 Nitrile | SAE AMS-R-7362, Type 1 | MIL-PRF-7808 Synthetic engine oil | -60°F to +180°F |
| 05 | N602-70 Nitrile | SAE AMS-P-5315 | General industrial environments, petroleum fluids and cold/room temperature water | -70°F to +180°F |
| 06 | S604-70 Silicone | SAE AMS3304 | Air, weathering and gases | -65°F to +400°F |
| 32 | V747-75 Fluorocarbon | ASTM D2000 M2HK710 A1-10 (MIL-R-83248 Type I, CL I-Cancelled) | Air, petroleum fluids, hydrocarbons, silicone fluids, many acids, and vacuum applications | -15°F to +400°F |
| 35 | V1164-75 Fluorocarbon | AMS 7276 | Air, petroleum fluids, hydrocarbons, silicone fluids, many acids, and vacuum applications | -15°F to +400°F |
| 50 | E1267-80 | NAS 1613 | Water, steam, ozone and weather resistant, automotive brake fluid, Skydrol, phosphate esters | -70°F to +250°F |
| 65 | L1223-60 Fluorosili- cone | MIL-DTL-25988, Type I, Class 1, Grade 60 | Petroleum fluids, silicone fluids, silicate esters | -85°F to +350°F |
| 83 | E515-80 Ethylene Propylene | Commercial | Water, steam, ozone and weather resistant, automotive brake fluid, Skydrol, phosphate esters | -65°F to +250°F |
| 09 | Special Compound | Add Parker | compound number to end of to complete call out | part number |

| Code | Retainer Material | Finish |
|------|--|--|
| 02 | Low-Carbon Steel, ASTM A109/A109M | Zinc Plated Per ASTM B633 Type I |
| 01 | Low-Carbon Steel, ASTM A109 | Cadmium Plated Per SAE AMS-QQ-P-416 Ty. II, CL.2, Gold |
| 15 | 7075-T6 Aluminum SAE AMS-QQ- A-250/12 | Anodize Per MIL-A-8625, Type II, Class I |
| 30 | 302/304 Stainless Steel, SAE AMS 5513 | Passivate Per SAE AMS-QQ-P-35 |
| 42 | 4130 Chrome Molybdenum Steel, SAE-AMS 6350, Heat Treated to 120,000 psi min. tensile strength HR _C 26-30 | Cadmium Plated Per SAE AMS-QQ-P-416 Type II, Dyed Black, Class 2 |
| 44 | 4130 Chrome Molybdenum Steel, SAE-AMS 6350, Heat Treated to 120,000 psi min. tensile strength, HR _c 26-30 | Zinc Plated Per ASTM B 633 Type II, Dyed Black |

| 4 | |
|---------|--|
| 5 | |
| 6 | |
| 8 | |
| 10 | |
| 10 O/S | |
| 1/4 | |
| 1/4 O/S | |
| 5/16 | |
| 3/8 | |
| 7/16 | |
| 1/2 | |
| 9/16 | |
| 5/8 | |
| 3/4 | |
| 7/8 | |
| 1 | |
| 11/16 | |
| 13/16 | |
| 15/16 | |
| 1-1/16 | |
| 1-1/8 | |
| 1-1/4 | |
| 1-5/16 | |
| 1-3/8 | |
| 1-7/16 | |
| 1-1/2 | |
| 1-5/8 | |
| 1-3/4 | |
| 1-7/8 | |

Size (dash number) 2

| N | ote | S |
|---|-----|---|
| | | |

1) For more detailed compound information see the Parker O-Ring Handbook (ORD 5700).

Example Part Number:

800-0002-1/2 = Commercial Nitrile, Steel-Zinc Plated, Size 1/2 **800-0902-1/2 V720-75** = Parker V720-75 Elastomer, Steel-Zinc Plated, Size 1/2 = Standard: General Application

= Non Standard

= Special: Consult Factory Prior to Ordering

Part Number Conversion List

The part numbers for many of Parker fastener seals have changed since their implementation over 40 years ago. As a convenience to our customers the charts below can be used as a reference to convert obsolete part numbers, which may be specified on prints, part lists or other documentation, into the current part number. If you have an obsolete part number not listed, please contact the Composite Sealing Systems Division for assistance in making the conversion.

| 600 Series Stat-O-Seals | |
|------------------------------------|--------------------------------------|
| Alternative (Obsolete) Part Number | Current Fastener Seal Part Number |
| 600-0101-() | 600-0000-() |
| 600-001-() | 600-0101-() |
| 600-015-() | 600-0115-() |
| 600-030-() | 600-0130-() |
| 600-042-() | 600-0142-() |
| 600-415-() | 600-0415-() |
| 600-430-() | 600-0430-() |
| 600-442-() | 600-0442-() |
| 600-701-() | 600-0701-() |
| 600-742-() | 600-0742-() |
| 600-6230-() | 600-0630-() |
| 600-6242-() | 600-0642-() |
| 600-501-() | 600-0501-() |
| 600-901-() XXXX | 600-0901-() XXXX |
| 600-915-() XXXX | 600-0915-() XXXX |
| 600-930-() XXXX | 600-0930-() XXXX |
| 600-942-() XXXX | 600-0942-() XXXX |

| 750 Series ThredSeals | | |
|------------------------------------|--------------------------------------|--|
| Alternative (Obsolete) Part Number | Current Fastener Seal Part Number | |
| 7500-() | 750-0000-() | |

| 800 Series Lock-O-Seals | |
|------------------------------------|--------------------------------------|
| Alternative (Obsolete) Part Number | Current Fastener Seal Part Number |
| 800-001-() | 800-0101-() |
| 800-201-() | 800-0201-() |
| 800-401-() | 800-0401-() |
| 800-501-() | 800-0501-() |
| 800-601-() | 800-0601-() |
| 800-6001-() | 800-6501-() |
| 800-8101-() | 800-8301-() |
| 800-015-() | 800-0115-() |
| 800-215-() | 800-0215-() |
| 800-415-() | 800-0415-() |
| 800-515-() | 800-0515-() |
| 800-615-() | 800-0615-() |
| 800-6015-() | 800-6515-() |
| 800-8115-() | 800-8315-() |
| 800-030-() | 800-0130-() |
| 800-230-() | 800-0230-() |
| 800-430-() | 800-0430-() |
| 800-530-() | 800-0530-() |
| 800-630-() | 800-0630-() |
| 800-6030-() | 800-6530-() |
| 800-8130-() | 800-8330-() |
| 800-042-() | 800-0142-() |
| 800-242-() | 800-0242-() |
| 800-442-() | 800-0442-() |
| 800-542-() | 800-0542-() |
| 800-642-() | 800-0642-() |
| 800-6042-() | 800-6542-() |
| 800-8142-() | 800-8342-() |
| 800-901-() XXXX | 800-0901-() XXXX |
| 800-915-() XXXX | 800-0915-() XXXX |
| 800-930-() XXXX | 800-0930-() XXXX |
| 800-942-() XXXX | 800-0942-() XXXX |



www.parker.com

Specialty Products

Fastener Seal Kit and Assemblies

Bolts, nuts, fasteners and seals are often required to complete your assembly. Parker offers the value added services of providing design assistance and kitting for all of these components. Our convenient custom seal kits offer reduced inventory to OEMs and provides an easy one stop shop for aftermarket suppliers. Let us help you design your custom sealing solution and supply one easy to order fastener seal kit or assembly.

250 Series Lock-O-Seal

The 250 Series Lock-O-Seal is a two-piece combination seal comprised of a separately molded O-ring fitted within a surrounding metal washer. This series is designed for sealing two specific applications: (1) Straight tube fittings and bosses, and (2) NAS banjo style fittings and bosses. Contact your local Parker sales representative or the CSS Division for more information.

Food, Beverage and FDA Related Applications

Parker fasteners and fitting seals are available in FDA conforming materials. A complete list of Parker's FDA conforming elastomers can be found in the Parker O-Ring Handbook (ORD 5700). It is important to note that formal FDA approvals are not given to fasteners and fitting seals. It is ultimately up to the user to determine if the product meets the requirements of the particular application. Contact your local Parker sales representative or the Composite Sealing Systems Division for more information or technical literature regarding the use of fastener seals in food, beverage or FDA related industries.

Custom Fastener and Fitting Seals

Parker designs and manufactures custom fastener and fitting seals for a wide range of industries and applications as listed below. Minimum order requirements and engineering charges may apply. Contact your local Parker sales representative or the Composite Sealing Systems Division for more information.

- Automotive A/C connectors, drain plugs and more
- Aerospace fasteners and fittings with special material or quality requirements
- Special compounds for explosive decompression, chemical processing, and offshore drilling
- · Banjo fittings, MS fittings, and custom fasteners
- · Brass retainers for oxygen sealing applications
- · Many more!





Offer of Sale

The items described in this document and other documents and descriptions provided by Parker Hannifin Corporation, its subsidiaries and its authorized distributors ("Seller") are hereby offered for sale at prices to be established by Seller. This offer and its acceptance by any customer ("Buyer") shall be governed by all of the following Terms and Conditions. Buyer's order for any item described in its document, when communicated to Seller verbally, or in writing, shall constitute acceptance of this offer. All goods or work described will be referred to as "Products".

- 1. Terms and Conditions. Seller's willingness to offer Products, or accept an order for Products, to or from Buyer is expressly conditioned on Buyer's assent to these Terms and Conditions and to the terms and conditions found on-line at www.parker.com/saleterms/. Seller objects to any contrary or additional term or condition of Buyer's order or any other document issued by Buyer.
- 2. Price Adjustments; Payments. Prices stated on the reverse side or preceding pages of this document are valid for 30 days. After 30 days, Seller may change prices to reflect any increase in its costs resulting from state, federal or local legislation, price increases from its suppliers, or any change in the rate, charge, or classification of any carrier. The prices stated on the reverse or preceding pages of this document do not include any sales, use, or other taxes unless so stated specifically, Unless otherwise specified by Seller, all prices are F.O.B. Seller's facility, and payment is due 30 days from the date of invoice. After 30 days, Buyer shall pay interest on any unpaid invoices at the rate of 1.5% per month or the maximum allowable rate under applicable law.
- 3. Delivery Dates; Title and Risk; Shipment. All delivery dates are approximate and Seller shall not be responsible for any damages resulting from any delay. Regardless of the manner of shipment, title to any products and risk of loss or damage shall pass to Buyer upon tender to the carrier at Seller's facility (i.e., when it's on the truck, it's yours). Unless otherwise stated, Seller may exercise its judgment in choosing the carrier and means of delivery. No deferment of shipment at Buyers' request beyond the respective dates indicated will be made except on terms that will indemnify, defend and hold Seller harmless against all loss and additional expense. Buyer shall be responsible for any additional shipping charges incurred by Seller due to Buyer's changes in shipping, product specifications or in accordance with Section 13, herein.
- 4. Warranty. Seller warrants that the Products sold hereunder shall be free from defects in material or workmanship for a period of twelve months from the date of delivery to Buyer or 2,000 hours of normal use, whichever occurs first. This warranty is made only to Buyer and does not extend to anyone to whom Products are sold after purchased from Seller. The prices charged for Seller's products are based upon the exclusive limited warranty stated above, and upon the following disclaimer: Disclaimer of Warranty: This warranty comprises the sole and entire warranty pertaining to products provided hereunder. SELLER DISCLAIMSALL OTHERWARRANTIES, EXPRESS AND IMPLIED, INCLUDING MERCHANTABILITY AND FITNESS FOR A PARTICULAR PURPOSE.
- 5. Claims; Commencement of Actions. Buyer shall promptly inspect all Products upon delivery. No claims for shortages will be allowed unless reported to the Seller within 10 days of delivery. No other claims against Seller will be allowed unless asserted in writing within 60 days after delivery or, in the case of an alleged breach of warranty, within 30 days after the date within the warranty period on which the defect is or should have been discovered by Buyer. Any action based upon breach of this agreement or upon any other claim arising out of this sale (other than an action by Seller for any amount due to Seller from Buyer) must be commenced within thirteen months from the date of tender of delivery by Seller or, for a cause of action based upon an alleged breach of warranty, within thirteen months from the date within the warranty period on which the defect is or should have been discovered by Buyer.
- 6. LIMITATION OF LIABILITY. UPON NOTIFICATION, SELLER WILL, AT ITS OPTION, REPAIR OR REPLACEA DEFECTIVE PRODUCT, OR REFUNDTHE PURCHASE PRICE. IN NO EVENT SHALL SELLER BE LIABLE TO BUYER FOR ANY SPECIAL, INDIRECT, INCIDENTAL OR CONSEQUENTIAL DAMAGES ARISING OUT OF, OR ASTHE RESULT OF, THE SALE, DELIVERY, NON-DELIVERY, SERVICING, USE OR LOSS OF USE OF THE PRODUCTS OR ANY PART THEREOF, OR FOR ANY CHARGES OR EXPENSES OF ANY NATURE INCURRED WITHOUT SELLER'S WRITTEN CONSENT, EVEN IF SELLER HAS BEEN NEGLIGENT, WHETHER IN CONTRACT, TORT OR OTHER LEGAL THEORY. IN NO EVENT SHALL SELLER'S LIABILITY UNDER ANY CLAIM MADE BY BUYER EXCEED THE PURCHASE PRICE OF THE PRODUCTS.
- 7. Contingencies. Seller shall not be liable for any default or delay in performance if caused by circumstances beyond the reasonable control of Seller.
- 8. User Responsibility. The user, through its own analysis and testing, is solely responsible for making the final selection of the system and Product and assuring that all performance, endurance, maintenance, safety and warning requirements of the application are met. The user must analyze all aspects of the application and follow applicable industry standards and Product information. If Seller provides Product or system options, the user is responsible for determining that such data and specifications are suitable and sufficient for all applications and reasonably foreseeable uses of the Products or systems.
- 9. Loss to Buyer's Property. Any designs, tools, patterns, materials, drawings, confidential information or equipment furnished by Buyer or any other items which become Buyer's property, may be considered obsolete and may be destroyed by Seller after two consecutive years have elapsed without Buyer placing an order for the items which are manufactured using such property. Seller shall not be responsible for any loss or damage to such property while it is in Seller's possession or control.
- 10. Special Tooling. A tooling charge may be imposed for any special tooling, including without limitation, dies, fixtures, molds and patterns, acquired to manufacture Products. Such special tooling shall be and remain Seller's property notwithstanding payment of any charges by Buyer. In no event will Buyer acquire any interest in apparatus belonging to Seller which is utilized in the manufacture of the Products, even if such apparatus has been specially converted or adapted for such manufacture and notwithstanding any charges paid by Buyer. Unless otherwise agreed, Seller shall have the right to alter, discard or otherwise dispose of any special tooling or other property in its sole discretion at any time.

- 11. Buyer's Obligation; Rights of Seller. To secure payment of all sums due or otherwise, Seller shall retain a security interest in the goods delivered and this agreement shall be deemed a Security Agreement under the Uniform Commercial Code. Buyer authorizes Seller as its attorney to execute and file on Buyer's behalf all documents Seller deems necessary to perfect its security interest. Seller shall have a security interest in, and lien upon, any property of Buyer in Seller's possession as security for the payment of any amounts owed to Seller by Buyer.
- 12. Improper use and Indemnity. Buyer shall indemnify, defend, and hold Seller harmless from any claim, liability, damages, lawsuits, and costs (including attorney fees), whether for personal injury, property damage, patent, trademark or copyright infringement or any other claim, brought by or incurred by Buyer, Buyer's employees, or any other person, arising out of: (a) improper selection, improper application or other misuse of Products purchased by Buyer from Seller; (b) any act or omission, negligent or otherwise, of Buyer; (c) Seller's use of patterns, plans, drawings, or specifications furnished by Buyer manufacture Product; or (d) Buyer's failure to comply with these terms and conditions. Seller shall not indemnify Buyer under any circumstance except as otherwise provided.
- 13. Cancellations and Changes. Orders shall not be subject to cancellation or change by Buyer for any reason, except with Seller's written consent and upon terms that will indemnify, defend and hold Seller harmless against all direct, incidental and consequential loss or damage. Seller may change product features, specifications, designs and availability with notice to Buyer.
- 14. Limitation on Assignment. Buyer may not assign its rights or obligations under this agreement without the prior written consent of Seller.
- 15. Entire Agreement. This agreement contains the entire agreement between the Buyer and Seller and constitutes the final, complete and exclusive expression of the terms of the agreement. All prior or contemporaneous written or oral agreements or negotiations with respect to the subject matter are herein merged.
- 16. Waiver and Severability. Failure to enforce any provision of this agreement will not waive that provision nor will any such failure prejudice Seller's right to enforce that provision in the future. Invalidation of any provision of this agreement by legislation or other rule of law shall not invalidate any other provision herein. The remaining provisions of this agreement will remain in full force and effect.
- 17. Termination. This agreement may be terminated by Seller for any reason and at any time by giving Buyer thirty (30) days written notice of termination. In addition, Seller may by written notice immediately terminate this agreement for the following: (a) Buyer commits a breach of any provision of this agreement (b) the appointment of a trustee, receiver or custodian for all or any part of Buyer's property (b) the filing of a petition for relief in bankruptcy of the other Party on its own behalf, or by a third party (c) an assignment for the benefit of creditors, or (d) the dissolution or liquidation of the Buyer.
- 18. Governing Law. This agreement and the sale and delivery of all Products hereunder shall be deemed to have taken place in and shall be governed and construed in accordance with the laws of the State of Ohio, as applicable to contracts executed and wholly performed therein and without regard to conflicts of laws principles. Buyer irrevocably agrees and consents to the exclusive jurisdiction and venue of the courts of Cuyahoga County, Ohio with respect to any dispute, controversy or claim arising out of or relating to this agreement. Disputes between the parties shall not be settled by arbitration unless, after a dispute has arisen, both parties expressly agree in writing to arbitrate the dispute.
- 19. Indemnity for Infringement of Intellectual Property Rights. Seller shall have no liability for infringement of any patents, trademarks, copyrights, trade dress, trade secrets or similar rights except as provided in this Section. Seller will defend and indemnify Buyer against allegations of infringement of U.S. patents, U.S. trademarks, copyrights, trade dress and trade secrets ("Intellectual Property Rights"). Seller will defend at its expense and will pay the cost of any settlement or damages awarded in an action brought against Buyer based on an allegation that a Product sold pursuant to this Agreement infringes the Intellectual Property Rights of a third party. Seller's obligation to defend and indemnify Buyer is contingent on Buyer notifying Seller within ten (10) days after Buyer becomes aware of such allegations of infringement, and Seller having sole control over the defense of any allegations or actions including all negotiations for settlement or compromise. If a Product is subject to a claim that it infringes the Intellectual Property Rights of a third party, Seller may, at its sole expense and option, procure for Buyer the right to continue using the Product, replace or modify the Product so as to make it noninfringing, or offer to accept return of the Product and return the purchase price less a reasonable allowance for depreciation. Notwithstanding the foregoing, Seller shall have no liability for claims of infringement based on information provided by Buyer, or directed to Products delivered hereunder for which the designs are specified in whole or part by Buyer, or infringements resulting from the modification, combination or use in a system of any Product sold hereunder. The foregoing provisions of this Section shall constitute Seller's sole and exclusive liability and Buyer's sole and exclusive liability and
- 20. Taxes. Unless otherwise indicated, all prices and charges are exclusive of excise, sales, use, property, occupational or like taxes which may be imposed by any taxing authority upon the manufacture, sale or delivery of Products.
- 21. Equal Opportunity Clause. For the performance of government contracts and where dollar value of the Products exceed \$10,000, the equal employment opportunity clauses in Executive Order 11246, VEVRAA, and 41 C.F.R. §§ 60-1.4(a), 60-741.5(a), and 60-250.4, are hereby incorporated.





Your Local Authorized Parker Distributor

 $@2010\ Parker\ Hannifin\ Corporation.\ Product\ names\ are\ trademarks\ or\ registered\ trademarks\ of\ their\ respective\ companies.$

CSS 5125 10/10



Parker Hannifin Corporation **Composite Sealing Systems Division** 7664 Panasonic Way San Diego, CA 92154 Phone: 619 661 7000

fax: 619 671 3202