



aerospace climate control electromechanical filtration fluid & gas handling hydraulics pneumatics process control sealing & shielding





Mobile Hydraulics Innovative Products and System Solutions





ENGINEERING YOUR SUCCESS.

Table of Contents

Introduction

Parker Hannifin Corporation	
Customer Driven Solutions	
Parker's Value Proposition	4
Mobile Hydraulic Components	6
Products	
Accumulators	
Compact Hydraulics	
Cylinders	
Control Systems	
Filtration	
Fluid Connectors	01
Rubber Hose Products	
Brass Products	
Quick Couplings	
Tube Fittings	
Hydrostatic Transmissions & Steering Units	
Motors	
Low Speed High Torque	
Fixed Displacement Low Speed High Torque	
Variable Displacement Axial Piston	
Fixed Displacement Bent Axis Piston	
High Speed.	
Calzoni Radial Piston Vane	
Power Take Offs (PTOs)	
Pumps	40
Piston Vane	
Hybrid/Piston/Cartridge	
Pumps/Motors	
Rotary Actuators	
Valves	50
Open-Center Directional Control Load-Sense Directional Control	
Hydraulic	
Remote Control Systems	
Threaded Cartridge	
Integrated Hydraulic Circuits	71
Information	
Action Directory	72
DVD Catalog	



Parker Hannifin Corporation ENGINEERING YOUR SUCCESS.



The Parker Brand

Parker Hannifin is your trusted single source partner for all your motion and control solutions.

aerospace

climate control electromechanical filtration fluid & gas handling hydraulics pneumatics process control sealing & shielding A global Fortune 300 company with customers in 48 countries, Parker Hannifin is the world's leading supplier of hydraulic, pneumatic and electromechanical systems and components. Customers rely on Parker for engineering excellence, worldclass manufacturing and outstanding customer service to provide comprehensive application solutions that are second to none.

- More than \$12.2 billion in sales
- 298 plants worldwide
- 12,000 distributors
- 449,000 customers
- Serving 1,200 distinct markets

Let Parker become part of your design team. Whether you need to develop new products, redesign existing applications or design completely new systems, Parker offers unparalleled engineering expertise.

As the leader in the motion and control industry, Parker strives to be our customers' preferred single source partner. These relationships are cultivated by listening closely to our customers and repeatedly providing them with value measured in real dollars: saved time, reduced waste, gained efficiency, expanded output and increased profitability.











Customer-Driven Solutions

Customer-Driven Solutions

Parker mobile hydraulics is dedicated to providing its customers with engineered solutions that maximize machine performance, eliminate downtime, improve fuel efficiency, provide faster cycle times, reduce noise and heat and lower emissions while containing costs and improving their bottom line.

Parker Mobile Hydraulic Systems Engineering Centers are strategically located throughout the world and are staffed by application and systems engineers with expertise in mobile machines and applications. Using the industry's leading edge technology and proven solution processes, Parker can provide customers with any combination of components, sub-assemblies or complete motion and control systems for any mobile application.

Mobile Markets Served

- Aerial Devices
- Agriculture
- Construction
- Off-Highway
- Forestry
- Material Handling
- Mining and Drilling
- Turf Care
- Waste Handling

Making Sure We Get It Right... Together

Communication Know application and plan scope

Determination Baseline test and benchmark

Rationalization Evaluate options

Optimization Choose the right system

Evaluation Prototype

Qualification Prove the benefits

Validation Meet or exceed requirements

Implementation Release design



We support customers with a firm process for identifying, designing and implementing mobile solutions.







Hydraulic Products for Every Application

At the heart of every mobile hydraulics solution is Parker's 75-year reputation for innovation and quality manufacturing. Parker maintains more than 200,000 hydraulic model numbers in its inventory to meet any mobile requirement. Additionally, Parker believes that it takes more than great products, competitive prices and on-time delivery to satisfy customer demands. It takes a commitment to provide exceptional value.



At Parker, value is not a commodity. Instead, it is the result of personal interaction and resources. Our value added services include:

- Machine Analysis and Troubleshooting
- Design-Engineering Support
- Component Selection
- New Product Development
- Custom-Component Manufacturing
- Prototyping and Testing
- Bill of Material
- Assemblies and Kits
- Sub-Systems
- Training
- Global Support and Service







Parker's Value Proposition





Support and Service

When it comes to mobile hydraulics, Parker's worldwide network of degreed field-sales engineers are the best trained in the business and can be your single-point of contact. Our field-sales teams coordinate Parker's vast global resources including platform and technology experts to satisfy any mobile application.

Parker's ultimate competitive advantage in serving customers has been built with a global network of 12,000 distributors that can provide Parker products and services nearly anywhere, anytime.





Mobile Technology Service

At the core of Parker's hydraulic distribution is a select group of Mobile Technology Centers. MTCs are Parker distributors who offer a one-stop shop for a wide range of products, engineering services, computeraided design, fabrication and assembly. MTCs can assist with equipment design, prototyping along with the integration of electronic controls.

Locate your nearest Parker MTC by calling 1-800-C-PARKER or via our web site at www.parker.com/distloc.

Centralized Order Management (COM)

Parker's Centralized Order Management (COM) service provides one-call ordering, scheduling and logistic solutions that expedite the supply-chain process. COM is also your resource for customized kits and provides sub-assemblies and components in one complete, ready-to-install package.



Parker's Value Proposition



Training Excellence

Parker technical training for hydraulic, pneumatic and electromechanical technology is the best in the world. We offer complete and comprehensive texts, web-based training and hands-on classes for employees, distributors and customers.

Hundreds of North American colleges and universities use Parker textbooks in motion and control courses. In addition to texts, Parker provides these institutions instructor guides, computer-based training discs, digital images, final exams, drafting and simulation software, lab manuals and trainer stands.

Find out more about Parker's Involvement Training by visiting: www.parker.com/training, or call 216-896-2495.



A Click Away

This product range presentation features Parker's new "ZIP" URLs. Simply type in the short URL located above the product photo and you will go directly to that product on Parker's Web site.

Additionally, the accompanying DVD contains a full line of catalogs for individual products that can be searched in Adobe Acrobat. Obtain the relevant catalog information quickly by typing the product code printed next to the DVD icon in the brochure into Acrobat's search field.





Parker is your partner when it comes to increased productivity and profitability. No matter what your needs, Parker is your single source provider of all your mobile hydraulic motion and control solutions.

Parker - Engineering your Success.



Mobile Hydraulic Components

Parker offers one of the world's most extensive *mobile hydraulic product* lines. From pumps and valves to motors and motion controllers, all of our products share a common heritage of advanced technology for your applications. They incorporate electronic control for precise motion, innovative new designs to reduce size, and a greater choice of functions than ever before. Parker mobile hydraulic components and systems are designed to deliver precise and reliable control.

Accumulators

Parker is the industry's most complete source for accumulators and related products. We offer a complete range of piston, bladder and diaphragm type accumulators, as well as gas bottles. KleenVent reservoir isolators and other accessories. These reliable components improve hydraulic system efficiency by maintaining pressure, supplementing pump flow and absorbing system shocks. Sturdy construction provides years of efficient, reliable service.



Compact Power Systems

Compact, powerful and efficient performance is delivered from Parker Oildyne products. Robust, simple designs provide power density, easy installation and flexibility for use across a wide variety of applications. Reliable solutions for your design challenges include electrohydraulic actuators, miniature power units, fluid power systems, piston pumps, cartridge piston pumps and hand pumps. High quality and smooth, quiet operation make these products a durable fit in the design arena. Locking circuits and manual release availability enable safe, secure operation in critical situations and harsh environments. Extended service life dramatically lowers maintenance requirements and costs.

Control Systems

With nearly three decades of worldwide Parker experience in advanced electronics and mobile hydraulics, we can provide solutions ranging from simple driver cards to sophisticated, distributed display and control systems. We offer full custom design capabilities, operator instrument clusters and specialized sensors. In addition to custom designs, Parker also has robust standard sensors, controllers and displays combined with easy to use software tools. This allows Parker to present a full spectrum of products to fit every customer's needs and technological requirements.



Cylinders

Parker is a leading manufacturer of hydraulic cylinders for mobile equipment applications. Our cylinders keep on performing like you would only expect from Parker. By offering you more power per pound and more power per dollar over millions of trouble-free cycles, Parker cylinders have proven to be the most reliable and cost effective cylinders available.

Filtration/Fluid Analysis

Parker filtration products are designed to maximize the reliability of your hydraulic systems and components with positive protection against fluid contaminants. Our comprehensive line of pressure and return line filters enhances machine life, reduces maintenance and lowers costs. High, medium and low pressure filters are offered, as well as portable filter carts and replacement elements.

Fluid Connectors

Parker has a complete line of fluid connector products and services for hydraulic, pneumatic and fluid systems. Products range from stateof-the-art fittings, valves and quick couplings, to pressure hose that is available in a wide range of core-tube materials, reinforcement designs and outer covers. Our global distribution network and strategically located service centers ensure that you can get the products you need, whenever and wherever you need them.

Hydrostatic Steering Units

Parker offers a full line of hydrostatic steering units for a wide range of off-road equipment applications. These rugged components are designed to withstand system contaminants and engineered to handle higher oil pressure and temperatures than competitive products. A choice of sizes is offered in open-center, closed-center and load-sense configurations.

Motors

Our full line of high and low speed motors provide power ranging up to 15,000 inch-pounds of torque with speeds ranging from 1/2 rpm (Calzoni) to 13,000 rpm (Bent Axis). A complete range of sizes is offered in gear, gerotor, vane and piston style operating configurations. Fixed and variable displacement motors are available. Parker hydraulic motors deliver excellent performance with high efficiency, true wear compensation and longer service life.

Power Take-Offs (PTOs)

Whether you're pulling, pushing or lifting, you need performance you can count on everyday – performance and reliability you will get from Chelsea auxiliary power systems. Chelsea has served the auxiliary power market since 1945 with the broadest coverage in the industry. This industry-leading engineering, innovation and performance is now available from Parker, and offers value-added and premier customer service. When you need a Power Take-Offs system, vou need Chelsea Products from Parker.

Pumps

Parker's broad line of energyefficient hydraulic pumps includes fixed or variable displacement models of piston, vane and gear pumps. Designed to handle a wide range of applications, Parker pumps are available with a full complement of electronic and computer controls. Like all Parker products, these pumps are manufactured with the finest materials under strict quality control. The result is a pump that delivers high efficiency and low maintenance under the toughest operating conditions.

Rotary Actuators

Parker rotary actuators are recognized for their durability and life and are used wherever reliability is critical to the application. Our broad product range offers performance features to meet all common mobile applications. We will work with customers on special designs to meet unique needs. Rotary actuators offer the mobile equipment designer a unique solution for developing high torque from a compact, selfcontained, precision machined, drop-in package

Hydraulic Valves

Parker makes hydraulic valves for virtually every mobile equipment application, from simple on/off functions to precise motion control. These include bankable control valves, motion control valves, remote controllers, directional valves, and manifold mounted directional and proportional valves.

Cartridge Valves & Integrated Circuits

Parker is the world leader in the design and manufacture of integrated hydraulic circuits. We provide solutions for complex circuits by selecting threaded cartridge valves from our wide range of products, and integrating them into a single manifold. We utilize 3D CAD software, state-of-the-art HC machining centers and complete automated testing to maximize application performance.



Accumulators

Piston Accumulators



- Low temperature solutions to -50°F
- Over 50 standard capacities from 5 cu. in. (.075 liters) to 50 gallons (189 liters)
- 2", 3", 4", 6", 7", 8", 9" and 12" nominal bore sizes
- 207, 276 and 350 Bar (3000, 4000 and 5000 PSI) operating pressures
- Patented five-bladed V-O-ring piston seals in five standard seal compounds

www.parker.com/hyd/pistonaccum

- Accumulator and gas bottle configurations
- CRN/CSA, AS1210, DNV, ABS, ASME, CE and other certifications available
- Specials up to 200 gallons and 20,000 psi
- Stainless steel models for water/seawater/chemical service

ACP Series Non-Repairable Piston Accumulators



- Piston design
- 1½", 2", 3" and 4" bore sizes (40, 50, 80, 100 mm)
- Standard capacities from 5 cu. in. (.075 liters) to 488 cu. in. (8 liters)
- 276 Bar (4000 PSI) operating pressure

www.parker.com/hyd/acp

- Low-cost, non-repairable design
- Multiple port options
- No gas valve option
- Fast delivery

Bladder Accumulators



- Standard capacities from 10 cu. in. (.16 liters) to 15 gallons (56 liters)
- Maximum operating pressures up to 414 Bar (6000 PSI)
- Bladders manufactured in-house
- Six bladder compound to suit a variety of fluids and temperatures
- Bottom and top repairable; medium and high-flow, transfer barriers and gas bottles

www.parker.com/hyd/bladder

- Water/chemical service available
- CRN/CSA, AS1210, DNV, ABS, ASME, CE and other certifications available
 - 24 Hour Emergency Bladder Kit program

Fluid Connectors

ransmission Steering Unit

PT0s

Pumps

-Parl

Compact Hydraulics

tems

Son

Cylinders

Fluid Analysis & Conditioning

Fluid Connectors

Accumulators

Diaphragm Accumulators

www.parker.com/hyd/diaphragm



- Standard capacities from 5 cu. in. (.075 liters) to 170 cu. in. (2.8 liters)
- Maximum operating pressures up to 250 Bar (3600 PSI)
- Compact and lightweight
- Low-cost, non-repairable design
- Quick responding diaphragms of nitrile or hydrin

Inline Pulse-Tone[™] Shock Suppressors



- Reduces pulsations and shock
- Compact size, inline mounting
- 207 and 345 Bar (3000 and 5000 PSI) models
- NPT, BSPP, SAE and split flange connections
- Stainless steel model for water/ chemical service

Accumulator Charging Kit and Mounting Accessories



- Charging and gauging equipment
- Gauge adapters and assemblies
- Unloading valves
- · Mounting clamps and base brackets
- U-Bolt mounting hardware
- Accumulator repair tools

www.parker.com/hyd/accumkit



9

www.parker.com/hyd/pulsetone



St Ta Motors

PT0s

Sal-

Compact Hydraulics

108 Series



- AC or DC motor
- 4 pump sizes: up to 2.8 LPM (.75 GPM)
- Single or bidirectional rotation
- Adjustable relief valve(s)
- Locking check valves available
 on all models
- Variety of hydraulic circuits

www.parker.com/hyd/108fps

- Reservoirs from .45 to 5.6 L (28 cu. in. to 1.5 gallons)
- 241 Bar (3500 PSI) capability

165 Series



- 1 HP, 12 VDC motor
- Up to 5.4 LPM (1.4 GPM)
- Variety of circuits including reversible locking
- Soft seat load hold check valves
- 241 Bar (3500 PSI) capability
- Many reservoir choices

Compact EHA (Electro-Hydraulic Actuator)



- Compact, power dense, low noise "Plug 'N Play" solution
- Robust, leak free one piece
 housing design
- Speed range up to 130 mm/sec (5.1"/sec)
- Force range up to 22,200 N (5000 lbs)
- Cylinder stroke length of 102, 152 and 203 mm (4", 6" and 8")

www.parker.com/hyd/eha

- Variety of pump displacements, cylinder rod and bore sizes
- 12 or 24 VDC motor, .18 kW to .56 kW (1/4 to 3/4 hp) for intermittent duty
- Comes pre-flushed, filled & sealed
- Compatible with hostile environments, can be washed down

Control System:

Pumps



www.parker.com/hyd/165

Cylinders



Parker offers single or doubleacting telescopic cylinders and single or double-acting "rod type" mobile cylinders, available with:

- Bore sizes from 3"-14"
- Stroke up to 1270 cm (500")
- Operating pressures up to 689 Bar (10,000 PSI)
- Various materials and coatings including chrome, nitriding, stainless steel and double chrome

- Typical options
 - Load holding valves
 - Flow controls and fuses
 - End of stroke cushions

Single-acting telescopics are available off the shelf or in production quantities. Parker can also design and manufacture cylinders to customer specifications from one piece to production quantities.

www.parker.com/hyd/mobcylinders

Our standard single-acting telescopic cylinders can be used with almost any mounting setup: doghouse, bail, side frame, underbody, inverted mounts or inverted mount design. These cylinders allow you to mount it and forget it.

Design Features

- Longer sleeve overlap for stability
- External packing nuts add strength
- Beveled steel stop rings for superior strength
- Hi-strength tubing has up to 27% greater cross-section area
- Chevron packing and selfadjusting wave springs
- Wide rod bearings and improved, longer life urethane wiper rings
- Steel pin-eye mount
- Cylinder design that allows for easy repacking and repair

Standard Build



Our Standard Build program offers the benefit of standard tube and rod sizes with custom design options to create a highly engineered, quality cylinder configurable to provide quick delivery. Various mounting options are available. The configurable menu provides same day assembly drawings and same day pricing. Bill of materials and manufacturing processes support a reduced lead time. Seal kits are available on same day delivery for consistent quality and standardization in service needs.

Standard Build cylinders are manufactured with Parker "Zero Leak" sealing technology which offers the following benefits:

- Additional outside diameter lip that prevents contaminates from entering the system by bypassing the OD of the wiper body
- Superior BTU rod seal increases the conformity of the seal to the rod. The second lip on the seal improves stability, limiting the rocking motion of the seal to reduce seepage
- Buffer ring acts as a primary seal and pressure spike suppressor. The combination of rod seal and buffer ring results in an exceptionally dry rod for longer life

 Piston includes 2 wear rings and bronze filled PTFE seal designed for leak-free service life

www.parker.com/hyd/standbuild

- 1045/1050 chrome plated, induction hardened, 100K yield rod is more resistant to damage to rod and seal
- 1026 DOM cylinder tube bores are skived and roller burnished to provide precision finishes for extended seal life



Mobile Electronic Control

The Electronic Controls Division provides a full spectrum of system solutions comprising control modules, displays, sensors, harnesses and electromechanical products. We offer a complete line of custom designed products as well as standard components to fulfill virtually any customer's needs.

Electronic control systems offer customers numerous benefits and cost savings in diagnostic capabilities, speed of application development, ease of operation and improved functionality. User programmability with Windows[™] based software tools reduces programming cost and development time. The control products are extremely flexible; some displays support multiple languages and many parts can be "branded" with custom overlays.

Our system experts can assist you in writing specifications, selecting components, developing applications and performing system integration.



Rugged Hardware

A wide range of rugged modules with flexible I/O are available to ensure a fit with practically any mobile machine application. Our hardware is tested for robust operation and compatibility with mobile hydraulic equipment. Products are designed to interface with mobile communication protocols and tested to industry

and government standards for operation in severe conditions including vibration, high or low temperatures, mechanical impact, or electromagnetic interference.

Systems are created by selecting and combining from our range of products to design a custom solution for your mobile equipment. The available software packages enhance a manufacturer's ability to quickly develop their system, reducing time and expense.





<u>Accumulators</u>





Simple Software

Programming is easy with software tools for IQAN or VMM. Both offer complete freedom to design customized applications without having advanced programming skills. A graphical programming interface and diagnostic tools allow rapid application development, helping you design simple to complex functionality for your mobile machine.

The IQAN software studios cover all phases of a machine's life cycle, from development through production to after sales. There are three different studios available; IQAN Creative Studio, a user programmable software for the R&D department; IQAN Productive Studio, an automation tool for production and maintenance; and IQAN Active Studio, a service software for diagnostics and adjustments. VMMS is a ladder-logic based programming tool that allows users to define the logic for their VMM system as well as perform real-time diagnostics.



Displays and Panels

Parker has developed numerous rugged displays, monitors, and instrument clusters for the heavy equipment industries. These products communicate with other devices using industry standard protocols, including CAN, J1939, ISO 11783, RS 232, J1708, and Power Line Carrier (PLC). Our displays feature color TFT or monochrome LCD technology. Instrument panels have LCD, LED, and/or stepper motor gauges. Many of our displays, monitors, and instrument clusters support digital and analog inputs and protected digital and proportional outputs.

Parker employs a wide range of button and switch technologies, including membrane, mechanical rocker, toggle, and backlit styles. For custom and semi custom products the enclosure and mounting options, including ball-joints and breathable membranes, can be matched to each application. Two families of display products are offered.



Intelligent, programmable master modules incorporate powerful computing capacity with high processing speeds and multiple CAN bus interfaces. These features make the units extremely flexible and adaptable to a variety of applications with a wide range of hydraulic components and input devices such as joysticks, pedals and sensors.

Monitors and instrument clusters are highly customizable and are used for operator information display in vehicle cabs. From basic user configurable display panels, up to shaped, cabin pillar or dash clusters for OEM's, Parker's displays and panels are offered to meet a variety of design requirements.





Compac Hydrauli

Control Systems

Sylinders

uid Analysis Conditioning

nectors

imission & ring Unite




Controllers

Parker's range of robust control modules with flexible I/O are available with a variety of input and output types. The controllers range from stand alone master units and simple valve drivers to multiplexed module systems and CANbus controllers. The Parker systems offer a building-block approach that simplifies component design and installation and reduces development time and expense. Our hardware is tested for robust operation and compatibility with mobile hydraulic equipment. In addition, the controllers

meet industry and government standards for operation in severe conditions that include extremely high or low temperatures, vibrations, mechanical impact and electromagnetic interference. Dedicated diesel engine controllers mount right on the engine block. Transmission controls, that can be customized for any transmission, help with the design of the entire driveline.

Joysticks and Levers

Parker's large, coordinate joystick is available in analog or CAN interfaces. All Parker control devices incorporate ruggedness, functionality and light-weight with high flexibility for mobile market applications. The joysticks and single axis levers are extremely robust, able to withstand aggressive conditions during outdoor use and in outdoor installations, including EMI, vibrations and a wide temperature range. All signals are from dual, contactless, Hall effect sensors to provide redundancy for high safety and reliability. The units feature a compact ergonomic design making them ideal for armrest and panel installations in mobile equipment.





Pumps

Pumps/

/Motors

Valves & Controls

Sensors

The latest range of advanced sensors has been introduced to help manufacturers and end users of mobile hydraulic systems improve long term operating performance while reducing overall life cycle costs. Parker offers a full range of pressure, temperature, proximity, speed, rotary, tilt and specialty sensors. The sensors use proven, reliable technology, and are extremely compact and lightweight. They have been developed to meet the needs of the mobile and industrial sectors, where they can enhance equipment productivity and profitability.



Parker offers a variety of switches and sensors to meet your leveling needs. The switch type will indicate a 10° or less tilt in any direction. For proportional indication of the degree of tilt, use our single axis or dual axis Hall effect sensors.



Our rotary sensors are robust and reliable. A variety of working angles and drive types are available to fit your specifications. Parkers extensive line includes friction rotary controls and springloaded sensors. For added safety and reliability, we offer rotary sensors with redundant outputs.

Speed sensors come with different mounting styles for the versatility to be used in any application. Geartooth type speed sensors come in two mounting styles. The flange mounted speed proximity sensor has an integral o-ring for sealed installations. The threaded barrel speed proximity sensor makes installation and adjustment simple. Our true ground speed RADAR is a rugged sensor that uses a microwave signal and the Doppler effect to provide an accurate, true ground speed indication, even under the most adverse environmental conditions.

Ferrous proximity sensors use reliable, simple, but effective reed switch technology for superior mechanical and electronic characteristics. These flange mounted proximity switches activate when a ferrous metal object comes into range. There is even a high powered version with an internal relay.

15

Active temperature sensors provide better resolution and easier installation for your system. Multiple interface and connector choices to fulfill your requirements. The temperature sensors cover a range of -50°C to +150°C.

Our reliable pressure transducers monitor the condition of your hydraulic system. Two pressure ranges meet your low and high pressure needs. The sensors are offered with two interface and connector combinations.

Parker sensors are mounted in tough stainless steel or plastic housings, complete with all signal conditioning electronics and are fully protected against shock, vibration and electromagnetic interference (EMI). Most sensors are IP67 rated, for exposed outdoor installations. These features work together to make Parker sensors suitable for use in many different mobile and off-highway applications, from construction and forestry, to lift trucks, buses and commercial vehicles.







Mobile Electronic Control Displays

www.parker.com/hyd/displays



Display Types	Models
Color TFT Master	IQAN-MDL2, IQAN-MD3, LINUX 6.5, LINUX 10.4
Monochrome LCD Master	Universal terminal, ISObus terminal
Monochrome LCD Monitor	VMD1216
Panel, Configurable	DPS
Light Array	LIM-16H, LIM-24C
Custom	Contact Parker

Mobile Electronic Control Module Types



www.parker.com/hyd/modules

Models
IQAN-MC2, CM3620
IQAN-XA2, IQAN-XS2, IQAN-XT2
VMM0604, VMM1210, VMM2404
IQAN-TOC2
Contact Parker



Pumps/Motors

Rotary Actuators



Mobile Electronic Control Joysticks and Levers



Joysticks and Levers	Models
CAN Joystick	IQAN-LC5-C01
Analog Joystick	IQAN-LC5-X05
Analog Lever	IQAN-LSL
Analog Paddle	IQAN-LST, IQAN-LF1
Custom	Contact Parker

Mobile Electronic Control Sensors



Sensor Types	Models
Tip, Tilt, Level	RM50, ATS50, ATS90, ACC50
Rotary	RF50, RS52, RS53-360, RS60, RS70
Proximity	FP2000, FP3000, FP4000
Speed	GS50, GS60, 740RADAR
Temperature	IQAN-ST-G-B, IQAN-ST-U-D, IQAN-ST-M-B
Pressure	IQAN-SP035, IQAN-SP500
Custom	Contact Parker

www.parker.com/hyd/joysticks

www.parker.com/hyd/sensors



Control Systems

Valves & Controls

Filtration

Low Pressure



- Various mounting configurations
- High capacity/high efficiency Microglass III media
- Visual and electrical indicators with several connector styles
- www.parker.com/hyd/filterlow
- Flange options for low profile, easy mounting

Model	Max Flow LPM (GPM)	Max Pressure Bar (PSI)	Mounting Style
12AT	64 (17)	10.3 (150)	Spin-on
50AT	190 (50)	10.3 (150)	Spin-on
12AS	94 (25)	34.5 (500)	Inline
50AS	220 (60)	34.5 (500)	Inline
PT	190 (50)	10.3 (150)	Tank top
KLT/KLS	455 (120)	10.3 (150)	Tank top
RF7	1136 (300)	10.3 (150)	Tank top
ILP, RFP	452 (120)	13.8 (200)	Inline, In-tank
BGTS	2400 (640)	10.3 (150)	Return in-tank

Medium Pressure



- NPT, SAE or flange ports
- High capacity/high efficiency Microglass III media
- Cartridge style bypass valve
- www.parker.com/hyd/filtermed

www.parker.com/hyd/filterhigh

 Visual and electrical indicators with several connector styles

Model	Max Flow LPM (GPM)	Max Pressure Bar (PSI)	Mounting Style
15CN	94 (25)	69 (1000)	Inline
40CN	302 (80)	69 (1000)	Inline
80CN	452 (120)	69 (1000)	Inline
MPD	581 (150)	82.8 (1200)	Duplex
IL8	1609 (425)	34.5 (500)	Inline, duplex, quadplex

High Pressure



- SAE, flange or ISO ports
- High capacity/high efficiency Microglass III media
- Visual and electrical indicators with several connector styles

•	Manifold mount option (50P and 15P/30P and WPF Series)
•	Reverse flow option
	(50PR Series) for
	HST circuits

Model	Max Flow LPM (GPM)	Max Pressure Bar (PSI)	Mounting Style
15P	75 (20)	207 (3000)	Inline, manifold
30P	170 (45)	207 (3000)	Inline, manifold
30PD	94 (25)	207 (3000)	Inline, duplex
50P	377 (100)	345 (5000)	Inline, bowl up
50PR	264 (70)	345 (5000)	Inline, reverse flow
WPF1	40 (10)	483 (7000)	Inline
WPF2	100 (26)	483 (7000)	Inline
WPF3	160 (42)	483 (7000)	Inline
WPF4	360 (95)	483 (7000)	Inline
WPF5	520 (137)	483 (7000)	Inline
ServoSaver	115 (30)	275 (4000)	Manifold, sandwich plate
12S	95 (25)	1380 (20,000)	Inline

Pumps



Comp Hydrau

Control Systems

Cylinders

Connectors

ġ

Motors

PTOs

Fluid





- elements for any filter brand
- Over 6500 competitive interchange listings help consolidate vendor base by allowing users to acquire all replacement elements from one source

Reservoir Accessories



- · Metallic and non-metallic breathers and filler breathers
- Triceptor[™] desiccant breathers •
- Spin-on breathers
- Diffusers
- Fluid level/temperature gauges
- Suction strainers

www.parker.com/hyd/resacc





Syst

Compact Hydraulics

Cylinders

Filtration

Laser CM (LCM)



The LCM laser particle counter is designed primarily for on-line particle counting with a userprogrammable automatic count feature with data storage for continuous monitoring. Additional features include:

 Particle count test cycle in 2 minutes reported in ISO or NAS format

A complete laboratory analysis

A water based fluid kit and a

petroleum based fluid kit are

available. Each kit includes a

pre-cleaned sample bottle, data

sheet and mailing container. The

performed on a small volume of

fluid, Par-Test results are provided

in an organized three-page format.

www.parker.com/hyd/lcm

- On-line sampling up to 414 Bar (6000 PSI)
- RS232 serial port with data storage capacity up to 300 tests
- Integral printer with data graphing and Windows-based software

Par-Test

Icount PD



MS100 Moisture Sensor



The MS100 Moisture Sensor provides a compact, real-time solution to continuous water contamination monitoring. Designed to work well in petroleum/ synthetic hydraulic and lubricating oil applications.

www.parker.com/hyd/partest

standard tests included with the service are:

- Particle count
- Photomicrograph
- Viscosity analysis
- Water analysis
- Neutralization
 analysis

www.parker.com/hyd/ms100

- Simple LEDs provide local Go/No-Go indication
- Panel meter for local or remote display reports 0–100% saturation
- Meter scale is color coded for positive/easy identification
- 0-10 VDC analog and 120 VAC logic output

PT0s

Valves Contro



The Icount Particle Detector from Parker represents the most up-todate technology in solid particle detection. The design dynamics, attention to detail and small size of the permanently mounted, online particle detector brings a truly innovative product to all industry.

The laser based, leading-edge technology is a cost effective market solution to fluid management and contamination control.

- Independent monitoring of system contamination trends
- Moisture % RH LED indicator (optional)

www.parker.com/hyd/icountpd

- Early warning LED or digital display indicators for Low, Medium and High contamination levels
- Cost effective solution in prolonging fluid life and reducing machine downtime
- Visual indicators with power and alarm output warnings
- Continuous performance for dependable analysis
- Hydraulic, phosphate ester and fuel fluid compatible construction
- Self diagnostic software
- Fully PC/PLC integration technology such as: RS232 and 0-5 Volt, 4-20mA.

Accumulators

alves & ontrols

Fluid Connectors Rubber Hose Products

Low Pressure, Medium Pressure, High Pressure

Parker offers the largest selection of hoses plus more fitting sizes and configurations than any other manufacturer. You'll find a wide variety of hoses including braided, spiral, specialty and multi-purpose and more than 750 Parkrimp fittings. Parker products have been designed, tested and approved to meet and exceed global standards, including SAE, DIN, ISO, ABS, DNV, USCG among others.

Parker Parkrimp assemblies consist of No-Skive hose and fittings, permanently joined by one of the Parkrimp crimp machines. The teeth in Parker's crimped fittings "bite down" to the hose wire providing a metal-to-metal grip with maximum integrity. Parker's Monoblok[™] fittings are manufactured from a single piece of steel as compared to a twopiece fitting. Their lack of brazed or soldered joints provides the maximum in leak protection, eliminating any potential leak paths. Parker Monoblok fittings are available in a wide variety of end configurations and fitting series.

www.parkerhose.com

Parker one-piece fittings are designed, manufactured and tested to work with our low, medium and high pressure hoses to help keep your equipment up and running.

The right product is available for your application - including hoses that feature a variety of abrasionresistant cover choices, flexibility, a wide range of media compatibility and more - characteristics that make Parker your hose supplier of choice.





Low Pressure

Pneumatic, specialty, airconditioning and heavy-duty truck/ mobile equipment hose makes up the bulk of the low pressure market. In addition to diesel engine and return line hoses, Parker

Medium Pressure

From SAE 100R1 and 100R2 to compact and abrasion resistant one- and two-wire braided hoses, Parker offers high performance manufactures the Push-lok Plus multipurpose hose line which can be assembled in seconds without the need for clamps or bands using Parker 82 Series fittings or HY Series crimped fittings.

hose and fittings for your medium pressure needs. Parker's 43 Series fittings provide a broad offering to configurations and connection sizes.



High Pressure

The combination of Parker's high pressure, spiral-reinforced No-Skive hoses, coupled with Monoblok one-piece fittings, provides the best in leak-free operation. A variety of abrasionresistant covers, inner tube compounds and accessories enhance many of Parker's high pressure hoses to maximize their performance in your application.

For a complete review of Parker Rubber Hose Products, please reference Catalog 4400.



Fluid Connectors Thermoplastic Products

Straight and Formed Thermoplastic Hydraulic Products



- Mobile and industrial hydraulic applications
- Thermoplastic hoses up to 5000 PSI
- Non-conductive, low temperature and flame resistant hoses
- Rubber/Thermoplastic Hybrid™ hoses

www.parker.com/pfd/cat4660

- · High pressure diagnostic and lubrication products
- Preformed and coiled hose
- Twinline and Multi-line products
- Crimpers, tooling and accessories

Fluoropolymer Hose Products



- · High temperature/high pressure hydraulic applications
- **Corrosive environments** and/or media
- Metal lined hoses

www.parker.com/pfd/page

- · Specialty hoses for food/ beverage and pharmaceutical
- Sizes: .250" up to 4"

Ultra High Pressure Products



- Hydraulics up to 55,000 PSI
- · Water blast products
- Adapters, fittings and valves Umbilicals for subsea
- applications

www.parker.com/epd/cat4900

• Multitube[™] bundled products for energy and processing markets

Fluoropolymer Tubing Products



PEEK[™] is a registered trademark of Victrex

- Materials PTFE, FEP, PFA, HP PFA FDA and USP Class IV compliant ETFE. ECTFE and PEEK™
- Smoothbore, convoluted, corrugated, coiled and heat shrink
- High temperature, chemical resistant applications

www.parker.com/pfd/texlok

- Custom tubing and profile extrusions
- Sizes: .004" ID up to 4" OD

Pneumatic and Transportation Products



- Industrial pneumatics - Tubing and coils in polyethylene, nylon, polypropylene, polyurethane and clear vinyl
- **Transportation products** - Airbrake tubing, Airbrake coils, fuel tubing and harnesses

www.parker.com/pfd/cat4660

Industrial **Pneumatics**

Transportation

For a complete review of Parker Thermoplastic Products, please reference Catalog 4660.



PT0s

Pumps

Manifolds



23

For a complete review of Parker Brass Products, please reference Catalog 3501-E.



Son

Fluid Connectors Quick Couplings

General Purpose Quick Couplings



General purpose couplings are used across the spectrum of hydraulic and pneumatic applications. They can also be custom engineered for more demanding applications and design challenges.

Non-Spill Quick Couplings



Non-spill couplings meet today's requirements for more environmentally and user-safe products. They eliminate excess spillage, reducing hazards in the workplace. as well as contamination to the environment.

The S and PS Series swivels are

designed to reduce torque and

eliminate hose twist, dramatically

increasing the service life of hose

and fittings. The full flow design

optimum system performance.

minimizes pressure drop for

www.parker.com/qcd/gpqcouplings

- Sizes from 1/8" to 21/2"
- Brass, steel, stainless steel, plastic
- Pressures to 6000 PSI
- Flows up to 200 GPM
- Temp. range from -40° to +400°F

www.parker.com/qcd/nsqcouplings

- Sizes from ¹/₄" to 2"
- Steel, stainless steel, plastic
- Pressures to 10.000 PSI
- Flows up to 50 GPM
- Temp. range from -40° to +400°F

Swivels



Check Valves



several configurations, so they can be easily adapted to nearly any hydraulic application. Parker check valves offer several unique features that will ensure years of trouble-free operation.

Check valves are available in

www.parker.com/qcd/diagequipment

Equipment:

- ServiceJunior measures pressure to 8700 PSI
- Serviceman measures pressure, temperature, RPM and flow
- The Parker Service Master - measures and stores pressure, temperature, RPM, and flow

RPM and temperature. For a complete review of Parker Quick Coupling Products,

please reference Catalog 3800.



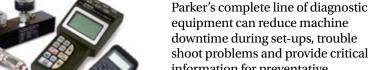
Control Systems

Accumulators

Pumps

Pumps/Motors

Diagnostic Equipment and Test Port Couplings



downtime during set-ups, trouble shoot problems and provide critical information for preventative maintenance. Diagnostic nipples provide quick access for testing while diagnostic equipment measures system pressure, flow,

Sizes from ¼" to 2"

www.parker.com/qcd/swivels

- Steel, stainless steel
- Pressures to 5000 PSI
- Inline and 90° (PS Series); 90° (S Series)
- Standard zinc with clear trivalent. plating, nickel plating

www.parker.com/qcd/checkvalves

- Standard inline configuration
- Sizes from 1/4" to 1-14"
- Pressures to 5000 PSI
- Crack pressures: 5-200 PSI



Fluid Connectors Tube Fittings

· O-ring seal for leak-free connec-

Adaptable to inch and metric

tube and hose assemblies

· Metal to metal seal for wide

Adaptable to inch and metric

tube and hose assemblies

· Metal to metal seal for wide

to heavy

temperature range application

· Suitable for use with inch tube in wall thicknesses from medium

Three pressure ranges for opti-

For use with metric tube and

Metric and BSP conversion

BSPP 60° cone fittings and

NPT fittings and adapters

mum compactness

hose assemblies

adapters

adapters

temperature range application

 Flat face design provides zero tube entry and excellent over

tions up to 9000 PSI

torque resistance

O-Ring Face Seal Fittings



37° Flare Fittings



24° Flareless Fittings



Metric 24° Flareless Fittings

Pipe Fittings and Adapters



4-Bolt Flange Connections



- · Forged construction for optimal performance
- Available in kit form with mounting hardware
- Flanges offered with female SAE, NPT, BSPP, socket-weld and butt-weld connections

www.parker.com/tfd/hydraulicflange

- Flange adapters offered with O-ring face seal. 37° flare and 24° flareless connections
- Meets SAE J518 and ISO 6162

Compact Hydraulics

Motors

PT0s

Pumps

Pumps/Motors

Rotary Actuators

· Offered with SAE, NPT, ISO 6149, BSPP, BSPT, metric parallel and tapered port ends

www.parker.com/tfd/seallok

www.parker.com/tfd/triplelok

www.parker.com/tfd/ferulok

· Offered with SAE, NPT, ISO 6149,

Meets SAE J1453 and ISO 8434-3

Offered with SAE, NPT, ISO 6149,

· Offered with SAE and NPT port ends

Meets SAE J514

and ISO 8434-2

Meets SAE J514

BSPP, BSPT and metric port ends

BSPP and metric port ends

 Meets DIN 2353 and ISO 8434-1

www.parker.com/tfd/pipeandport

- BSPP 30° flare fittings and adapters
- Metric 30° flare fittings and adapters

For a complete review of Parker Tube Fittings, please reference Catalog 4300.





Hydrostatic Transmission

Gold Cup



The Gold Cup Hydrostatic Transmission pumps are variable displacement piston pumps of an unparalleled rugged design. Rated to 5000 PSI continuous pressure and continuous duty, the Gold Cup design has the unique feature of an internal servo/replenish and the ability to utilize system over pressure to directly control the stroking chambers. This affords the fastest and most stable control strategy available.

The controls are completely modular in design and can be configured to meet most any system requirements with standard factory options.

All internal wear surfaces are hydrostatically balanced and/or hydraulically linked allowing for a long and serviceable life. The Gold Cup pump also has the ability to run in many open loop applications and also has digital (Flow/ Pressure) capability for the most difficult of control requirements. The Gold Cup Series has been designed to operate in a wide range of industries needing closed-loop control, high pressure, high power density such as Blast Hole Drill Rigs, Shredding, Cranes, Mining, Hydraulic Test Stands, Pulp and Paper, Military, Marine and Power Generation.

- Quick change valve block easy to service or replace
- Modular controls easy to service and change
- Versatile controls can be located on either side of pump or motor for maximum freedom of design
- Dampened low inertia rocker cam – more stable, quieter and faster than other designs
- Exclusive zero-backlash rotary servo design – lifetime accuracy
- Field adjustable compensator override – easily adjusted without removing from machinery
- Precision barrel bearing, a distinctive Parker Denison Hydraulics feature for over 30 years – permits high speeds, high pressure and provides long life
- Patented ring style replenishing checks fastest operation with no sliding poppets or parts and low pressure drop
- Hot oil shuttle available fast, reliable operation
- Auxiliary pump can be changed without disassembling the transmission

www.parker.com/hyd/goldcup

- Standard SAE keyed or splined drive shafts are available
- High pressure mechanical shaft seals can be changed without disassembling the transmission. Double lip seals are also available
- One piece stroking vane/cam means no lost motion, zero backlash, better control, and no linkages to wear out
- Stroking vane seals are pressure loaded for longer life
- Standard compensator vent ports allow for a wide variety of controls (See applications manual)
- Rocker cam displacement indicator helps troubleshoot the system
- Modulated servo pressure saves power
- Standard Code 62 SAE split flange connections
- Conforms to SAE mounting standards. These products are qualified to meet Military specifications MIL-P-17869A and MIL-S-901-C Grade A
- Fastest compensator response: Gives maximum of 10% pressure overshoot at rated conditions (guaranteed times under all conditions; faster response times possible depending upon application)

Frame Size P/M	6	7	8	11	14	24	30
Displacement (cm ³ /rev)	98.3	118.8	131.1	180.3	229.5	403.2	501.5
(in ³ /rev)	6	7.25	8	11	14	24.6	30.6
Max. continuous pressure (Bar)	350	350	250	350	350	350*	350*
(PSI)	5000	5000	3600	5000	5000	5000*	5000*
Max. intermittent pressure** (Bar)	420	420	250	420	420	350*	350*
(PSI)	6000	6000	4500	6000	6000	5000*	5000*
Max. rated drive speed (RPM)	3000	3000	2100	2400	2400	1800	1800

*Variable speed. Higher servo pressure may be required.

**10% of operating time, not exceeding 6 successive seconds.



Cylinders

Conn

PTOS

Motors

Compact Hydraulics

www.parker.com/hyd/hgf

Hydraguide[™] Hydrostatic Steering Units

HGF

- Compact package size
- Patented pressure dams
- Removable upper column
- Full pressure shaft seal
- Internal relief valve
- Low noise option
- Manual emergency steering

Frame size HGF	-08	-10	-12	-16	-20	-24
Displacement (cm ³ /rev)	54.1	67.7	81.1	108.2	135.2	162.3
(in ³ /rev)	3.30	4.13	4.95	6.60	8.25	9.9
Max continuous pressure (Bar)	124	124	124	124	124	124
(PSI)	1800	1800	1800	1800	1800	1800
Flow (LPM)	30	30	30	30	30	30
(GPM)	8	8	8	8	8	8









Motors Low Speed High Torque

Nichols

www.parker.com/hyd/700 • www.parker.com/hyd/110a • www.parker.com/hyd/716

- Single and two-speed styles
- Rugged, compact design
- Unique IGR power element
- Integral selector valve on two-speed styles
- Maximum supply pressure 276 Bar (4000 PSI)



Series 700	072	108	142	176	212	258
Geometric displacement Series (cm ³ /rev) (in ³ /rev) Parallel (cm ³ /rev) (in ³ /rev)	59 3.6 118 7.2	88 5.4 177 10.8	116 7.1 233 14.2	144 8.8 288 17.6	174 10.6 347 21.2	211 12.9 423 25.8
Max cont. differential pressure Series (Bar) (PSI) Parallel (Bar) (PSI)	170 2500 170 2500	170 2500 170 2500	170 2500 170 2500	170 2500 170 2500	155 2250 155 2250	155 2250 138 2000
Max operating speed Series (rev/min) Parallel (rev/min)	890 782	843 656	695 481	688 419	580 352	440 268

Series 110A	036	054	071	088	106	129	164	189	241
Geometric displacement (cm ³ /rev)	59	89	116	144	174	211	269	310	395
(in ³ /rev)	3.6	5.4	7.1	8.8	10.6	12.9	16.4	18.9	24.1
Max Continuous pressure (Bar)	170	170	170	170	155	155	140	140	120
(PSI)	2500	2500	2500	2500	2250	2250	2000	2000	1750
Max operating speed (rev/min)	858	740	684	622	519	437	415	350	279

Series 716	072	108	142	176	212	258
Geometric displacement Series (cm ³ /rev) (in ³ /rev) Parallel (cm ³ /rev) (in ³ /rev)	59 3.6 118 7.2	88 5.4 177 10.8	116 7.1 233 14.2	144 8.8 288 17.6	174 10.6 347 21.2	211 12.9 423 25.8
Max cont. differential pressure Series (Bar) (PSI) Parallel (Bar) (PSI)	170 2500 170 2500	170 2500 140 2000	170 2500 100 1500	170 2500 85 1250	155 2250 85 1250	120 1750 70 1000
Max operating speed Series (rev/min) Parallel (rev/min)	890 782	843 656	695 481	688 419	580 352	440 268

Rotary Actuators



Accumulators

Compact Hydraulics

Pumps

Pumps/Motors

Motors Fixed Displacement Low Speed High Torque

Torqmotor[™] Small Frame

www.parker.com/hyd/tc • www.parker.com/hyd/tb • www.parker.com/hyd/te

- High volumetric efficiency
- Long life
- Full flow spline cooling
- High pressure shaft seal
- High flow shaft seal cooling
- High starting torque



TC

Frame size TC	-0036	-0045	-0050	-0065	-0080	-0100	-0130	-0165	-0195	-0230	-0260	-0295	-0330	-0365	-0390
Displacement (cm ³ /rev)	36	41	49	65	82	98	130	163	195	228	260	293	328	370	392
(in ³ /rev)	2.2	2.5	3.0	4.0	5.0	6.0	8.0	10.0	11.9	13.9	15.9	17.9	20.0	22.6	24.0
Max cont pressure (Bar)	86	86	86	86	86	86	86	86	86	76	66	59	52	45	45
(PSI)	1250	1250	1250	1250	1250	1250	1250	1250	1250	1100	950	850	750	650	650
Max operating speed (rpm)	902	794	688	517	413	460	429	346	287	246	217	193	173	152	144
Frame size TB	-0036	-0045	-0050	-0065	-0080	-0100	-0130	-0165	-0195	-0230	-0260	-0295	-0330	-0365	-0390
Displacement (cm ³ /rev)	36	41	49	65	82	98	130	163	195	228	260	293	328	370	392
(in ³ /rev)	2.2	2.5	3.0	4.0	5.0	6.0	8.0	10.0	11.9	13.9	15.9	17.9	20.0	22.6	24.0
Max cont pressure (Bar)	125	125	125	125	125	125	125	125	125	103	100	97	93	86	83
(PSI)	1800	1800	1800	1800	1800	1800	1800	1800	1800	1500	1450	1400	1350	1250	1200
Max operating speed (rpm)	932	805	678	511	409	454	430	343	287	246	216	191	171	151	143
Frame size TE	-0036	-0045	-0050	-0065	-0080	-0100	-0130	<mark>-0165</mark>	-0195	-0230	-0260	-0295	-0330	-0365	-0390
Displacement (cm ³ /rev)	36	41	49	65	82	98	130	163	195	228	260	293	328	370	392
(in ³ /rev)	2.2	2.5	3.0	4.0	5.0	6.0	8.0	10.0	11.9	13.9	15.9	17.9	20.0	22.6	24.0
Max cont pressure (Bar)	140	140	140	140	140	140	140	140	140	120	110	100	100	95	85
(PSI)	2030	2030	2030	2030	2030	2030	2030	2030	2030	1740	1595	1450	1450	1378	1233
Max operating speed (rpm)	1141	1024	1020	877	695	582	438	348	292	328	287	256	228	203	191

<u>Torqmotor™ Medium Frame</u>



- High volumetric efficiency
- Full flow spline cooling
- High pressure shaft seal
- High flow shaft seal cooling

- www.parker.com/hyd/tj
- High starting torque
- High side load capacity
- Long life

Frame size TJ	-0045	-0050	-0065	-0080	-0100	-0130	-0165	-0195	-0230	-0260	-0295	-0330	-0365	-0390
Displacement (cm ³ /rev)	41	49	65	82	98	130	163	195	228	260	293	328	370	392
(in ³ /rev)	2.5	3.0	4.0	5.0	6.0	8.0	10.0	11.9	13.9	15.9	17.9	20.0	22.6	24.0
Max cont pressure (Bar)	140	140	140	140	140	140	140	140	120	110	100	100	95	85
(PSI)	2030	2030	2030	2030	2030	2030	2030	2030	1740	1595	1450	1450	1378	1233
Max operating speed (rpm)	1024	1020	877	695	582	438	348	292	328	287	256	228	203	191

29



Valves & Controls

Motors Fixed Displacement Low Speed High Torque

Torqmotor[™] Large Frame

www.parker.com/hyd/tf • www.parker.com/hyd/tg • www.parker.com/hyd/th • www.parker.com/hyd/th • www.parker.com/hyd/tk

- TH TL. ΤK TF ΤG
- High volumetric efficiency
- Full flow spline cooling
- · High pressure shaft seal
- High flow shaft seal cooling
- High starting torque
- High side load capacity
- Long life

Frame size TF	-0080	-0100	-0130	-0140	-0170	-0195	-0240	-0280	-0360	-0405	-0475
Displacement (cm ³ /rev)	81	100	128	141	169	197	238	280	364	405	477
(in ³ /rev)	4.9	6.1	7.8	8.6	10.3	12.0	14.5	17.1	22.2	24.7	29.1
Max cont pressure (Bar)	207	155	138	138	138	138	138	138	130	128	113
(PSI)	3000	2250	2000	2000	2000	2000	2000	2000	1880	1850	1645
Max operating speed (rpm)	693	749	583	530	444	381	394	334	258	231	195

Frame size TL	-0140	-0170	-0195	-0240	-0280	-0310	-0360
Displacement (cm/rev)	140	169	195	238	280	310	364
(in/rev)	8.6	10.3	11.9	14.5	17.1	18.9	22.2
Max cont pressure (Bar)	190	190	190	190	190	190	172
(PSI)	2750	2750	2750	2750	2750	2750	2500
Max operating speed (rpm)	613	512	484	399	335	310	255

Frame size TG	-0140	-0170	-0195	-0240	-0280	-0310	-0335	-0405	-0475	-0530	-0625	-0785	-0960
Displacement (cm/rev)	141	169	195	238	280	310	337	405	477	528	623	786	959
(in/rev)	8.6	10.3	11.9	14.5	17.1	18.9	20.6	24.7	29.1	32.3	38.0	48.0	58.5
Max cont pressure (Bar)	207	207	207	207	207	207	207	172	138	138	121	103	69
(PSI)	3000	3000	3000	3000	3000	3000	3000	2500	2000	2000	1750	1500	1000
Max operating speed (rpm)	660	554	477	393	334	303	277	232	237	213	182	143	118

Frame size TH	-0140	-0170	-0195	-0240	-0280	-0310	-0335	-0405	-0475	-0530	-0625	-0785	-0960
Displacement (cm/rev)	141	169	195	238	280	310	337	405	477	528	623	786	959
(in/rev)	8.6	10.3	11.9	14.5	17.1	18.9	20.6	24.7	29.1	32.3	38.0	48.0	58.5
Max cont pressure (Bar)	207	207	207	207	207	207	207	172	138	138	121	103	69
(PSI)	3000	3000	3000	3000	3000	3000	3000	2500	2000	2000	1750	1500	1000
Max operating speed (rpm)	660	554	477	393	334	303	277	232	237	213	182	143	118

Frame size TK	-0250	-0315	-0400	-0500	-0630	-0800	-1000
Displacement (cm ³ /rev)	250	315	400	500	630	800	1000
(in ³ /rev)	15.3	19.2	24.4	30.5	38.4	48.8	61
Max cont pressure (Bar)	241	241	207	207	207	190	172
(PSI)	3500	3500	3000	3000	3000	2750	2500
Max operating speed (rpm)	523	413	373	298	237	276	218

30



Motors Fixed Displacement Low Speed High Torque

Torqmotor[™] and Brake Motors

www.parker.com/hyd/df • www.parker.com/hyd/dg • www.parker.com/hyd/bg • www.parker.com/hyd/bh



DF, DG



BG, BH

- High volumetric efficiency
- Full flow spline cooling
- · High pressure shaft seal
- High flow shaft seal cooling
- · High starting torque
- High side load capacity
- Long life

Mechanical Brakes

Frame size DF	-0080	-0100	-0130	-0140	-0170	-0195	-0240	-0280	-0360	-0405	-0475
Displacement (cm ³ /rev)	81	100	128	141	169	197	238	280	364	405	477
(in ³ /rev)	4.9	6.1	7.8	8.6	10.3	12.0	14.5	17.1	22.2	24.7	29.1
Max cont pressure (Bar)	207	155	138	138	138	138	138	138	130	128	113
(PSI)	3000	2250	2000	2000	2000	2000	2000	2000	1880	1850	1645
Max operating speed (rpm)	693	749	583	530	444	381	394	334	258	231	195

Max holding torque: 497 Nm (4400 in lbs)

Frame size DG	-0140	-0170	-0195	-0240	-0280	-0310	-0335	-0405	-0475	-0530	-0625	-0785	-0960
Displacement (cm/rev)	141	169	195	238	280	310	337	405	477	528	623	786	959
(in/rev)	8.6	10.3	11.9	14.5	17.1	18.9	20.6	24.7	29.1	32.3	38.0	48.0	58.5
Max cont pressure (Bar)	207	207	207	207	207	207	207	172	138	138	121	103	69
(PSI)	3000	3000	3000	3000	3000	3000	3000	2500	2000	2000	1750	1500	1000
Max operating speed (rpm)	660	554	477	393	334	303	277	232	237	213	182	143	118

Max holding torque: 497 Nm (4400 in lbs)

Spring Applied, Hydraulically Released Brakes

Frame size BG	-0140	-0170	-0195	-0240	-0280	-0310	-0335	-0405	-0475	-0530	-0625	-0785	-0960
Displacement (cm/rev)	141	169	195	238	280	310	337	405	477	528	623	786	959
(in/rev)	8.6	10.3	11.9	14.5	17.1	18.9	20.6	24.7	29.1	32.3	38.0	48.0	58.5
Max cont pressure (Bar)	207	207	207	207	207	207	207	172	138	138	121	103	69
(PSI)	3000	3000	3000	3000	3000	3000	3000	2500	2000	2000	1750	1500	1000
Max operating speed (rpm)	660	554	477	393	334	303	277	232	237	213	182	143	118

Rated holding capacity: 1350 Nm (12,000 in lbs)

Frame size BH	-0140	-0170	-0195	-0240	-0280	-0310	-0335	-0405	-0475	-0530	-0625	-0785	-0960
Displacement (cm/rev)	141	169	195	238	280	310	337	405	477	528	623	786	959
(in/rev)	8.6	10.3	11.9	14.5	17.1	18.9	20.6	24.7	29.1	32.3	38.0	48.0	58.5
Max cont pressure (Bar)	207	207	207	207	207	207	207	172	138	138	121	103	69
(PSI)	3000	3000	3000	3000	3000	3000	3000	2500	2000	2000	1750	1500	1000
Max operating speed (rpm)	660	554	477	393	334	303	277	232	237	213	182	143	118

Rated holding capacity: 1800 Nm (16,000 in lbs)



Motors Variable Displacement Axial Piston

V12



- Very high operating speeds
- Displacement ratio 5:1
- Pressures to 482 Bar (7000 PSI)
- Very high power capability
- High starting torque
- Low weight

www.parker.com/hyd/v12

- High overall efficiency
- Axial or side ports
- · Controls available for most needs
- ISO, SAE and cartridge versions

Frame size V12	-60	-80
Displacement: 35° (max): (cm ³ /rev)	60	80
(in ³ /rev)	3.66	4.88
6.5° (min): (cm ³ /rev)	12	16
(in ³ /rev)	0.73	0.98
Max continuous pressure (Bar)	420	420
(PSI)	6000	6000
Max operating speed* (RPM)	5600	5000

*At reduced displacement

<u>V14</u>



- For open or closed circuits
- High starting torque and smooth operation
- Increased shaft speeds and improved support
- Improved sealing
- Faster control response
- · Enlarged setting piston

- www.parker.com/hyd/v14
- Tapered roller bearings
- Wide displacement range-5:1
- Small envelope size and high power-to-weight ratio
- Robust motor with long service life and proven reliability

Frame size* V14	-110	-160
Displacement: 35° (max): (cm ³ /rev)	110	160
(in ³ /rev)	6.71	9.76
6.5° (min): (cm ³ /rev)	22	32
(in ³ /rev)	1.34	1.95
Max continuous pressure (Bar)	420	420
(PSI)	6000	6000
Max operating speed** (RPM)	5700	5000

*Additional frame sizes in preparation.

**At reduced displacement

<u>T12</u>



- Designed specifically for track drives
- Very high operating speeds
- Pressures to 482 Bar (7000 PSI)
- Very high power capability
- High starting torque

www.parker.com/hyd/t12

- Low weight
- High overall efficiency
- Axial or side ports
- Two-position control
- Cartridge version available

Frame size T12	-60	-80
Displacement: 35° (max): (cm³/rev)	60	80
(in³/rev)	3.66	4.88
10° (min): (cm³/rev)	18	24
(in³/rev)	1.10	1.46
Max continuous pressure (Bar)	420	420
(PSI)	6000	6000
Max operating speed* (RPM)	5600	5000

*At reduced displacement

Control System:

Fluid

Cylinders

Pumps

Pumps/Motors

Motors Fixed Displacement Bent-Axis Piston

F11



F11 is the well proven bent-axis, fixed displacement heavy-duty motor/ pump series. They can be used in numerous applications in on both open and closed loop circuits.

- · Very high motor operating speeds
- Pressures to 420 Bar (6000 PSI)
- Efficient (low losses)
- · Accepts high external shaft loads
- SAE, ISO and Cartridge mount available

www.parker.com/hyd/f11

- Compact, lightweight motor and pump
- Integral anti-cavitation valves available on certain displacements
- · Good resistance to vibrations and temperature shocks
- Proven reliability
- · Easy to service with very few moving parts
- · Heavy duty roller bearings

Frame size* F11	-05	-10	-12	-14	-19	-150	-250
Displacement (cm ³ /rev)	4.9	9.8	12.5	14.3	19.0	150.0	242.0
(in ³ /rev)	0.30	0.60	0.76	0.87	1.16	9.15	14.80
Max continuous pressure (Bar)	350	350	350	350	350	350	350
(PSI)	5000	5000	5000	5000	5000	5000	5000
Max operating speed** (RPM)	12,800	10,200	9400	9000	8100	3200	2700

*Use F12 for medium range displacement

**Functioning as motor

F12



Series F12 is the high performance bent-axis, fixed displacement heavy-duty motor/pump Series. They can be used in numerous applications at unusually high shaft speeds.

- · Very high motor operating speeds
- Pressures to 480 Bar (7000 PSI)
- High starting torque
- · Very high power capability
- High overall efficiency
- · Compact, lightweight motor and pump

www.parker.com/hyd/f12

- Laminated piston ring provides low internal leakage and thermal shock resistance
- Accessory valves available
- ISO, SAE and cartridge versions available
- Proven reliability
- · Easy to service with very few moving parts
- Super-shockless swing relief valve

Frame size F12	-30	-40	-60	-80	-90	-110	-125
Displacement (cm ³ /rev)	30.0	40.0	59.8	80.4	93.0	110.1	125.0
(in ³ /rev)	1.83	2.44	3.65	4.90	5.7	6.72	7.6
Max continuous pressure (Bar)	420	420	420	420	420	420	420
(PSI)	6000	6000	6000	6000	6000	6000	6000
Max operating speed (RPM)	6700	6100	5300	4800	4600	4400	4200



Motors High Speed

<u>M2</u>



- High starting torque typically 90% of running torque
- Smooth output torque throughout the entire speed range
- Bi-directional operation
- High pressure shaft seal

www.parker.com/hyd/m2

- Standard SAE mounting
- Long life and quiet operation
- Heavy duty bearings

Frame size M2	-085	-127	-169	-254	-339	-508
Displacement (cm ³ /rev)	13.9	20.8	27.7	41.6	55.6	83.2
(in ³ /rev)	0.85	1.27	1.69	2.54	3.39	5.08
Max continuous pressure (Bar)	138	138	138	138	138	69
(PSI)	2000	2000	2000	2000	2000	1000
Max intermittent pressure* (Bar)	166	166	166	166	166	97
(PSI)	2400	2400	2400	2400	2400	1400
Max transient pressure** (Bar)	207	207	207	207	207	117
(PSI)	3000	3000	3000	3000	3000	1700
Recommended speeds (RPM)	50-5000	40-4000	36-3600	30-3000	20-2000	15-1500

*Intermittent conditions are to be less than 10% of each minute.

**Transient conditions are to be less than 1% of every minute.

Minimum speeds based on constant load. Consult factory for speeds outside range.

<u>M4</u>



- High starting torque typically 90% of running torque
- Smooth output torque throughout the entire speed range
- Bi-directional operation
- High pressure shaft seal
- Standard SAE mounting
- Long life and quiet operation
- · Heavy duty bearings

Frame size M4	-015	-030	-045	-060	-075
Displacement (cm³/rev)	2.45	4.91	7.37	9.83	12.29
(in³/rev)	0.15	0.30	0.45	0.60	0.75
Max continuous pressure (Bar)	138	138	138	138	138
(PSI)	2000	2000	2000	2000	2000
Max intermittent pressure* (Bar)	166	166	166	166	166
(PSI)	2400	2400	2400	2400	2400
Max transient pressure** (Bar)	207	207	207	207	207
(PSI)	3000	3000	3000	3000	3000
Recommended speeds (RPM)	75-7500	50-5000	50-5000	36-3600	30-3000

*Intermittent conditions are to be less than 10% of each minute.

**Transient conditions are to be less than 1% of every minute.

Minimum speeds based on constant load. Consult factory for speeds outside range.



Comp: Hydrau

Hydros Transmis Steering

Motors

PTOS

Pumps

Pumps/Motors

Motors Calzoni Radial Piston LSHT

Calzoni Motors

The outstanding performance of this robust product is the result of our original, patented design. Used widely in the mining, off shore drilling, oil field, and marine winch markets; the Parker Calzoni motor is produced in sizes from 32cc up to 6 gallons per revolution. The efficiency of our design allows for a smaller installed product for the same displacement vs our competitors. Since there are no internal connecting rods we have greatly reduced frictional drag as well as most thrust loading. By creating a static balance on the shaft we have extended the expected lifetime as well.

MR-MRE Series-Fixed Displacement



Max pressure (Bar)

Max speed (RPM)

(PSI)

250

3626

250

300

4350

220

300

4350

215

- 5 piston design
- Wide range of displacement
- Starting torque from 90-95% theoretical
- Total efficiency up to 96%

www.parker.com/hyd/calzoni

- Resistance to thermal shocks ΔT =176°F
- Speed feedback accessories optional

Frame size MR/E*	33	57	73	93	110	1	25	160	190)	200	250	300
Displacement (cm ³ /rev) (in ³ /rev)	32.1 2.0	56.4 3.4	72.6 4.4	92.6 5.7	109.0 6.7		4.7 .6	159. 9.8	7 191. 11.	-	199.2 12.2	250.9 15.3	304.4 18.6
Max pressure (Bar) (PSI)	300 4350	300 4350	300 4350	300 4350	300 4350	-	00 350	300 4350	300 435		300 4350	300 4350	300 4350
Max speed (RPM)	1400	1300	1200	1150	1100	9	00	900	850)	800	800	750
												1	
Frame size MR/E*	330*	350	450	500*	600	7	00	800	110	0	1400*	1600	1800
Displacement (cm ³ /rev) (in ³ /rev)	332.4 20.1	349.5 21.3	451.6 27.6	497.9 30.4	607.9 37.1	-	6.9 3.1	804.: 49.1	2 1125 68.7	-	1369.5 83.6	1598.4 97.5	1809.6 110.4
Max pressure (Bar) (PSI)	250 3626	300 4350	300 4350	250 3626	300 4350	-	00 350	250 3626	300 435		250 3626	300 4350	300 4350
Max speed (RPM)	750	640	600	600	520	5	00	450	330)	280	260	250
Frame size MR/E*	2100*	2400	2800	310	0* 3	600	45	500	5400*	e	6500	7000*	8200
Displacement (cm ³ /rev) (in ³ /rev)	2091.2 127.6	2393.1 139.9	2792. 170.4			36.8 21.9	-	02.7 '4.8	5401.2 329.6	-	460.5 94.2	6967.2 408.7	8226.4 502

250

3626

215

300

4350

180

300

4350

170

250

3626

160

300

4350

130



300

4350

130

250

3626

130

Motors Calzoni Radial Piston LSHT

• Hydraulically balanced 10 and

14 piston twin row design

• Wide range of displacements

Starting torque from 91%

theoretical

MRT-MRTE-MRTF Series-Fixed Displacement

•

www.parker.com/hyd/calzoni

- Total efficiency up to 96%
- Speed feedback accessories
 optional

Frame size MRT/E*/F**	7100	7800**	8500*	9000	9900**	10800*	14000	15500**
Displacement (cm ³ /rev)	7100.4	7808.4	8517.3	9005.4	9903.9	10802.4	14010	15276
(in ³ /rev)	433.5	476.5	519.8	549.5	604.4	659.2	854.9	932.3
Max pressure (Bar)	300	250	250	300	250	250	300	250
(PSI)	4350	3626	3626	4350	3626	3626	4350	3626
Max speed (RPM)	150	130	120	130	120	110	80	75

Frame size MRT/E*/F**	16500*	17000	18000**	19500	20000*	21500**	23000*
Displacement (cm ³ /rev)	16542	16759	18025	19508	19788	21271	23034
(in ³ /rev)	1009.5	1022.7	1100	1190.5	1207.5	1298	1405.6
Max pressure (Bar)	250	300	250	300	250	250	250
(PSI)	3626	4350	3626	4350	3626	3626	3626
Max speed (RPM)	70	70	65	60	60	55	50

MRD-MRDE Series-Dual Displacement, MRV-MRVE Series-Variable Displacement

www.parker.com/hyd/calzoni



- 5 piston design
- Displacement ratios of 1:2 or 1:3
- Starting torque from 90-95% theoretical
- Total efficiency up to 96%
- Resistance to thermal shocks ∆T=176°F
 Speed feedback accessories
- optional

Frame size MRV/E* MRD/E*	300	330*	450 450	500*	700 700	800* 800*	1100 1100	1400* 1400*
Displacement (cm ³ /rev) (in ³ /rev)	304.1 18.6	332.4 20.3	451.6 27.6	497.9 30.4	706.9 43.1	804.2 49.1	1125.8 68.7	1369.5 83.6
Max pressure (Bar) (PSI)	300 4350	250 3626	300 4350	250 3626	300 4350	250 3626	300 4350	250 3626
Max speed (RPM)	1000	1000	850	800	700	650	580	550
Frame size MRV/E* MRD/E*	1800 1800		00* 00*	2800 2800	3100* 3100*	-	00 00	5400* 5400*

Frame size MRV/E* MRD/E*	1800	2100* 2100*	2800	3100* 3100*	4500 4500	5400* 5400*
Displacement (cm ³ /rev)	1809.6	2091.2	2792.0	3103.7	4502.7	5401.2
(in ³ /rev)	110.4	127.6	170.4	189.4	274.8	329.6
Max pressure (Bar)	300	250	300	250	300	250
(PSI)	4350	3626	4350	3626	4350	3626
Max speed (RPM)	400	370	280	280	250	



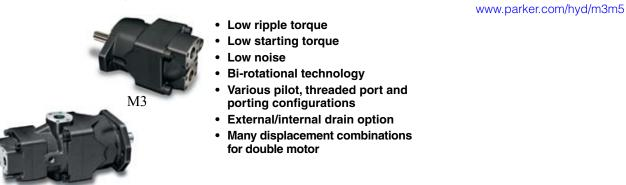
Control Systems

Motors

Pumps

Motors Vane

M3-M5 Fixed Displacement



M4

M5AF-M5BF Fan Drive Vane Motors



- Low noise
- Designed for severe duty applications
- High efficiency
- High starting torque
- Low torque ripple
- Long life
- Interchangeable rotating groups
- Cross port check valve on M5BF/1

M5AF

Series M	3B	4C	4SC	4D	4SD	4E	4SE
Displacement (cm ³ /rev)	9.2-37.1	24.4-80.1	24.4-80.1	65.1-144.4	65.1-144.4	158.5-222	158.5-222
(in ³ /rev)	.5-2.3	1.4-4.9	1.4-4.9	3.9-8.8	3.9-8.8	9.6-13.6	9.6-13.6
Max pressure* (Bar)	210	175	230	175	230	175	190
(PSI)	3000	2535	3335	2535	3335	2535	2795
Max speed* (rpm)	4000	4000	4000	4000	4000	3600	3600

Frame size M	4DC	4SDC
Displacement (cm ³ /rev)	89.5-224.5	89.5-224.5
(in ³ /rev)	5.4-13.7	5.4-13.7
Max pressure* (Bar)	175	230
(PSI)	2535	3335
Max speed* (rpm)	4000	

Frame size M	5AF	5B/S	5BF
Displacement (cm ³ /rev)	6.3-25	12-45	12-45
(in ³ /rev)	0.3-1.5	0.7	2.8
Max pressure* (Bar)	300	320	320
(PSI)	4350	4650	4650
Max speed* (rpm)	6000	6000	

*Intermittent conditions are to be less than 10% of each minute.

Minimum speeds based on constant load. Consult factory for speeds outside range.



www.parker.com/hyd/m5af-m5bf

Compact Hydraulics

Accumulators

ie S

252 Series 6-Bolt



- The 252 Series features the latest
 Excellent gear contact ratio PTO technology for automatic transmissions
- The Controlled Compression Interface Gasket - Eliminates the setting of gear backlash
- The lightweight housing design - Allows for maximum heat dissipation

www.parker.com/hyd/252

- -Quiet operation
- Integrated Catridge Valve - Reduced Installation Time
- Torque up to 120 Lbs.ft Able to ٠ power your application requirements

Series	252*D	252*M	
Standard output shaft size	1" Round w/key		
Intermittent torque rating (lbs. ft)	120	50	
Intermittent torque rating (Nm)	163	68	
Horsepower rating for intermittentService:			
at 500 RPM of output shaft (HP)	11	5	
at 1000 RPM of output shaft (HP)	23	10	
at 500 RPM of output shaft (Kw)	9	4	
at 1000 RPM of output shaft (Kw)	17	7	
Approximate Weight	25 lbs. (11 kg)		

236 Series 6-Bolt



- Powershift
- Patent pending internal self adjusting shaft brake option
- Wide selection of input gears for virtually all currently produced transmissions
- Inspection cove for adjusting • backlash

www.parker.com/hyd/236

- Helical gears and optional pressure lubrication to extend P.T.O. service life
- Air or electric/air shift unit

Series	236*D	236*K	236*Q	236*U
Standard output shaft size	1¼"	1¼"	1¼"	1¼"
Intermittent torque rating (lbs. ft)	250	250	250	225
Horsepower rating for intermittent Service: at 500 RPM of output shaft at 1000 RPM of output shaft	23.8	23.8 47.6	23.8 47.6	21.4 42.8

880 Series 8-Bolt



- Two-gear
- Wide coverage for tough applications
- Speed ratios for high and low speed applications

www.parker.com/hyd/880

- Removable shift cover for adjusting backlash
- **Dual-pump output for** mounting a pump on each end of the P.T.O.

Series	880*B	880*D	880*G	880*J	880*M	880*P	880*R	880*T
Standard output shaft size		11/2" 10 spline with 1410 flange						
Intermittent torque rating (lbs. ft)	500	500	500	500	500	500	400	350
Service: at 500 RPM of output shaft at 1000 RPM of output shaft	47 94	47 94	47 94	47 94	47 94	47 94	38 76	33 66



Comp Hydrau

Fluid Analy & Conditior

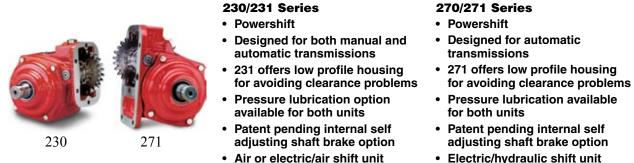
Connectors Fluid

Pumps/Motors



230/231, 270/271 Series 6-Bolt

www.parker.com/hyd/230-231 • www.parker.com/hyd/270-271



Electric/hydraulic shift unit

Series	230*A, B, D, K & Q 270* A, B, D w/Pressure Lube	230*A, B, D, K & Q 270* A, B, D w/Standard Lube	231 & 271 All Units w/Pressure Lube	230*U/231*U All Lube Types
Standard output shaft size	1¼"	1¼"	1¼"	11⁄4"
Intermittent torque rating (lbs. ft)	300	250	250	225
Horsepower rating for intermittent				
Service: at 500 RPM of output shaft		23.5	23.5	21.4
at 1000 RPM of output shaft	57	47	47	42.8

277 & 278 Series 10-Bolt





Exceeds the torque capacity • of a 6-bolt PTO, while offering the tighter sealing of a 10-bolt pattern

- Available in five speed ratios • and fourteen output options, including Chelsea's popular 360° rotatable flange
- SuperTorqueTM gears available for 20% higher intermittent torque ratings
- **Electronic Overspeed Control** • (EOC) available to protect driven equipment from overspeeding

- www.parker.com/hyd/277 www.parker.com/hyd/278
 - Electric/Hydraulic Shift w/ new cartridge valve for better transmission/chassis fitment
 - PTO/Dump pump combo valve • options available
 - Shaft brake option (patent # 7159701) available for product pump applications
 - Wet spline option available • which increases spline life by a factor of 10

Series	277*B 278*B	277*D 278*D	277*G 278*G	277*M 278*M	277*S 278*S	278*T
Standard output shaft size	1¼"	1¼"	1¼"	1¼"	1¼"	1¼"
Intermittent torque rating (lbs. ft)	335	325	300	265	250	250
Horsepower rating for intermittent Service: at 500 RPM of output shaft at 1000 RPM of output shaft	31.8	30.9 61.8	28.5 57	25.2 50.4	23.8 47.6	21.4 42.8

39



Rotary Actuators

247 Series 6-Bolt (for Ford TorgShift™ Transmissions)

www.parker.com/hyd/247



- The only Ford tested tough P.T.O. One wiring harness for both gas for the TorqShift™ transmission
- · Operates in all gears
- Specially matched P.T.O. and pumps for superior work load capabilities
- One P.T.O. for 4 x 2 and 4 x 4 • applications
- and diesel engines
- Speed ratio of 154% of engine speed
- Intermittent torque rating of 120 lbs.-ft.

Series	247
Standard output shaft size	1.25"
Intermittent torque rating (lbs. ft)	120
Horsepower rating for intermittent Service: at 500 RPM of output shaft at 1000 RPM of output shaft at 1200 RPM of output shaft	- - 42

800, 852, 885 Series 8-Bolt

www.parker.com/hyd/800 • www.parker.com/hyd/852 • www.parker.com/hyd/885



852

800 Series

- Only single gear powershift P.T.O. on the market today
- · Compact size makes it a good solution when space is limited
- Pressure lubrication standard ٠
- Electric/hydraulic shift unit

852 Series

- Designed for heavy duty applications
- Three speed ratios to choose from
- Pump flanges to fit most • popular hydraulic pumps
- Pressure lubrication standard
- Electric/hydraulic shift unit

885 Series

- Designed for heavy duty applications such as pneumatic blowers
- Rugged cast iron housing
- Four speed ratios to choose from
- **Pressure lubrication available**
- · Electric/air shift unit

Series	800*M Single Gear	852*B, G, J Two Gear	885*B, G, J, M
Standard output shaft size	1 <i>Z</i> ∖," rd.	1½" 10 spline w/1410 flange	-
Intermittent torque rating (lbs. ft)	250	500	500
Horsepower rating for intermittent Service: at 500 RPM of output shaft at 1000 RPM of output shaft	23.5 47	47 94	47 94



Pumps

Pumps/Motors



ves &

Power Take Off CHELSEA®

890 Series

www.parker.com/hyd/890



- Fits Allison 3000/4000 Series
 Transmissions
- Moves the P.T.O. mounting flange to the rear of the transmission
- Allows direct mounting of larger pumps
- P.T.O. torque ratings up to 670 lbs-ft. - able to transmit the maximum torques allowable from the Allison Transmissions
- Wet spline outputs extends shaft life and eliminates the need to disassemble the PTO/ pump to frequently grease the shaft splines

- Electric Overspeed Control (EOC) available to protect driven equipment from overspeeding
- Heavy duty gears, bearings, shafts and housing - tested to withstand the severest applications such as refuse, cranes and fire/rescue
- Electric/hydraulic shift w/ new cartridge valve - better transmission/chassis fitment

Series	890*A	890*E	890*F
Standard output shaft size	S.A.E	. "C" ("XS") C	Dutput
Intermittent torque rating (lbs. ft)	600	600	600
Intermittent torque rating (N.m.)	813	813	813
Horsepower rating for intermittent Service: at 500 RPM of output shaft (HP) at 1000 RPM of output shaft (HP) at 500 RPM of output shaft (Kw) at 1000 RPM of output shaft (Kw)	57 114 43 85	57 114 43 85	57 114 43 85
Approximate weight	86 lbs. (39 kg)		

*Check application pages for actual torque ratings

442 Series 6-Bolt & 489 Series 8-Bolt



442 Series

- Two-gear
- Engineered to work with virtually all existing transmission applications
- Economical workhorse features a cast iron housing
- Tapered cone bearings for high torque rating and long service life
- Slip fit idler pin for easy interchange from one transmission to another
- · Easy to set backlash
- Wide range of shift, output options

www.parker.com/hyd/442 • www.parker.com/hyd/489

489 Series

- Two-gear442 Series family, but with an
- 8-bolt mounting flange
- No adapter plate needed
- Less installation time, less expense and less chance of leakage
- Wide range of shifters options and pump flanges

Series	442*A 489*A	442*C 489*C	442*F 489*F	442*L 489*L	442*Q 489*Q	442*R 489*R	442*S 489*S	442*U 489*U	442*W 489*W	442*X 489*X
Standard output shaft size	1¼"	1¼"	1¼"	1 ¼"	1 ¼"	1¼"	1¼"	1 ¼"	1 ¼"	1 ¼"
Intermittent torque rating (lbs. ft)	250	250	250	250	225	225	200	195	175	140
Horsepower rating for intermittent Service: at 500 RPM of output shaft at 1000 RPM of output shaft	23.5 47	23.5 47	23.5 47	23.5 47	21.4 42.8	21.4 42.8	19 38	18.6 37.2	16.7 33.3	13.2 26.5



41

859 Series 10-Bolt



- Highest torque capacities of any P.T.O. offered for the Allison World transmissions
- P.T.O. torque ratings from 285 to 575 Ft. lbs
- Electronic overspeed control available to protect driven equipment from overspeeding

www.parker.com/hyd/859

- Advanced gear design for increased tooth-contact ratio for quieter operation
- Electric/hydraulic shift

Series	859*G	859*M	859*R	859*T	
Standard output shaft size	11/2" 10 spline with 1410 flange				
Intermittent torque rating (lbs. ft)	575	490	415	350	
Horsepower rating for intermittent					
Service: at 500 RPM of output shaft		46.6	39.5	33.3	
at 1000 RPM of output shaft	109.4	93.2	79	66.4	

267 & 269 Series 10-Bolt



267 Series

- Approved for use with Allison
 World Transmissions
- Constant Mesh (non-shiftable) P.T.O. that is ideal for applications requiring continuous power
- Three speed ratios and ten output options
- SuperTorque[™] gears available for 20% higher intermittent torque ratings
- No backlash to adjust
- · Wet spline output options available

269 Series

- Wet spline design virtually eliminates spline fretting
- · Increases shaft life by a factor of 10

www.parker.com/hyd/267 • www.parker.com/hyd/269

- Two year warranty
- Standard intermittent torque rating of 300 lbs-ft and 360 lbs-ft for Super Torque gears
- P.T.O. output shaft speed of 96% (G ratio) on Allison MD transmissions
- Three other speeds to choose from, see ALL-13 & 14 application pages
- Available with an "XY" output (DIN 5462) flange
- Specially designed to Direct
 Mount a Parker VP1 Series pump
 or similar style pump on Allison
 MD and HD transmissions

Series	267*B	267	7*G	267*S	267*SB	267	SG	267*SS	
					Super Torque				
Standard output shaft size				1!	/4"				
Intermittent torque rating (lbs. ft)	335	30	00	250	402	36	60	265	
Intermittent torque rating (Nm)	454	4()7	339	545	48	88	359	
Horsepower rating for intermittent Service: at 500 RPM of output shaft at 1000 RPM of output shaft at 500 RPM of output shaft at 1000 RPM of output shaft	32 64 24 48	5	9 7 1 3	24 48 18 36	38 77 29 57	3- 62 20 5	9 6	25 50 19 38	
Approximate weight				35 lbs.	(16 kg)				
Series	269*B	269*D	269*G	269*M	269SB	269SD	269SG	269SM	
	200 2	200 2	200 0.	200	Super Torque				
Standard output shaft size			DIN	5462/ISO 1	4 ("XY" Oi				
Intermittent torque rating (lbs. ft)	335	325	300	265	402	390	360	318	
Intermittent torque rating (Nm)	454	441	407	359	545	529	488	431	
Horsepower rating for intermittent Service: at 500 RPM of output shaft (HP) at 1000 RPM of output shaft (HP) at 500 RPM of output shaft (Kw) at 1000 RPM of output shaft (Kw)	32 64 24 48	31 62 23 46	29 57 21 43	25 50 19 38	38 77 29 57	37 74 28 56	34 69 26 51	30 61 23 45	



Cont

Pumps



Max continuous pressure (Bar)

Self priming speed @ 1 Bar

inlet pressure

(PSI)

- Variable displacement, axial piston pump for open-circuit applications
- Medium pressure, continuous operation at pressures up to

280

4000

3200

280

4000

3200

www.parker.com/hyd/p1

- Compact overall package size
- Elastomer seals that eliminate gaskets and external leakage
- · High operating efficiency results in lower power consumption and

	• Q c:	apability	icient contr further reduc		reduced heat generationSimple "no-leak" hydraulic controls				
Frame size P1	-018	-028	-045	-060	-075	-100	-140		
Displacement (cm ³ /rev)	18	28	45	60	75	100	140		
(in ³ /rev)	1.10	1.71	2.75	3.7	4.6	6.0	8.5		

-045	-060	-075	-100	-140
45	60	75	100	140
2.75	3.7	4.6	6.0	8.5
280	280	280	280	280
4000	4000	4000	4000	4000
2600	2500	2300	2100	2000

P2

P1



The newly developed variable displacement piston pumps from Parker Hannifin, designated "P2," are intended for mobile applications, featuring a very compact design, low noise level and low pressure ripple. Stable and quick to respond to system demands in many different types of mobile

www.parker.com/hyd/p2

machinery, the P2 is designed for cost effective installation within the limited space available on modern mobile machines.

- · Sealed shaft bearing
- · High self-priming speed

Flexible, reliable, • service friendly

Frame size P2	-060	-075	-105	-145
Displacement (cm ³ /rev)	60	75	105	145
(in ³ /rev)	3.7	4.6	6.4	8.8
Max continuous pressure (Bar)	317	317	317	317
(PSI)	4600	4600	4600	4600
Self priming speed @ 1 Bar inlet pressure	2800	2500	2300	2200

P3



P3 piston pumps are ideal for mobile applications that require high self-priming speed and operating pressure up to 4600 PSI. These high performance pumps are suited for mobile applications where inlet fill characteristics are not ideal; i.e. high altitudes, long inlet lines, cold

www.parker.com/hyd/p3

weather and high pump drive speeds.

- Sealed shaft bearing
- ٠ Compact packaging
- · Low noise level
- Easy to install •
- Flexible, reliable, • service friendly

Frame size P3	-075	-105	-145
Displacement (cm ³ /rev)	75	105	145
(in ³ /rev)	4.6	6.4	8.8
Max continuous pressure (Bar)	317	317	317
(PSI)	4600	4600	4600
Self priming speed @ 1 Bar inlet pressure	3000	2600	2500



Compact Hydraulics

Pumps Piston

PAVC



PAVC piston pumps are ideal for many industrial applications with operating pressure up to 3000 PSI. These compact pumps feature convenient cartridge style controls and carry a full pressure rating on most water glycol fluids.

- High strength cast-iron housing
- Built-in supercharger
- High speed capability 3000 RPM (2600 RPM PAVC100)
- Sealed shaft bearing
- Two piece design for ease of service

www.parker.com/hyd/pavc

- Cartridge bronze clad port plate
- Airbleed standard for quick priming
- Hydrodynamic cylinder barrel bearing
- Thru-shaft (PAVC100 only)
- Full pressure rating on water glycol fluids
- Pump case and shaft seal see inlet pressure only
- Filter and/or cool drain line (100 PSI Max.)

Frame size PAVC	-33	-38	-65	-100
Displacement (cm ³ /rev)	33	38	65	100
(in ³ /rev)	2.0	2.3	4.0	6.1
Max continuous pressure (Bar)	207	207	207	207
(PSI)	3000	3000	3000	3000
Max self priming speed at 0 PSI gauge (RPM)	3000	3000	3000	2600

PVP



PVP piston pumps are ideal for medium duty industrial applications with operating pressure up to 3600 PSI. These service friendly pumps are quiet and respond quickly to flow demand changes.

- High strength cast-iron housing
- Optional inlet/outlet locations

www.parker.com/hyd/pvp

- Replaceable bronze port plate
- Replaceable piston slipper plate
- Low noise levels
- Fast response times
- Metric pilot, shaft and ports available

Frame size PVP	-16	-23	-33	-41	-48
Displacement (cm ³ /rev)	16	23	33	41	48
(in ³ /rev)	1.0	1.4	2.0	2.5	2.9
Max continuous pressure (Bar)	248	248	248	248	248
(PSI)	3600	3600	3600	3600	3600
Max self priming speed at 0 PSI gauge (RPM)	3000	3000	3000	2800	2400

Pumps

Pumps/Motors

Cont



Compact Hydraulics

lves & ntrols

<u>H3 & H4</u>



The H3 and H4 Series are manually controlled closed loop axial piston pumps. When paired with Parker's low speed, high torque orbit – type hydraulic motors, they create highly efficient hydrostatic transmissions. These cost effective transmissions are often used as drive systems for the propulsion of off – highway vehicles under 50 horsepower

Pumps Piston

H3

- Closed loop
- High strength aluminum housing and endcap
- Forged trunnion shaft
- Bi-metal bronze/steel valve plate
- Large area cooling fins

www.parker.com/hyd/h3h4

H4

- Closed loop
- Robust, higher pressure design
- Heavier drive shaft and radial bearing
- High strength aluminum housing and endcap
- Forged tunnion shaft
- Bi-metal bronze/steel valve plate
- Large area cooling fins

Frame size	-10 (H3)	-10 (H4)	-12 (H4)	-14 (H4)
Displacement (cm ³ /rev)	10.2	10.1	11.5	14.1
(in ³ /rev)	0.62	0.62	0.7	0.86
Max continuous pressure (Bar)	69	104	90	104
(PSI)	1000	1500	1300	1500
Max operating speed (RPM)	3600	3600	3600	3600

Premier



The open-loop Premier Series pumps are variable displacement piston pumps with emphasis on superior design with few maintenance requirements. Low inlet velocity requirements allow the pumps to run faster than competitive models without the added expense of boosting the inlet. Modified pistons that reduce the amount of trapped fluid volume result in improved efficiency.

www.parker.com/hyd/premier

The Premier Series pumps have been designed to operate in a wide range of industries where variable flow, high pressure and/or high speeds are required; such as: presses, construction machinery, injection molding, wood, aircraft, drilling, mining, steel and cranes.

Frame Size P	05/080	07/110	09/140	12/200	16/260
Displacement (cm ³ /rev)	80.3	109.8	140.9	200.0	262.2
(in ³ /rev)	4.9	6.7	8.6	12.2	16.0
Max. continuous pressure (Bar)	414	414	414	414	414
(PSI)	6000	6000	6000	6000	6000
Max. intermittent pressure (Bar)	500	500	500	500	500
(PSI)	7250	7250	7250	7250	7250
Max. rated drive speed (RPM)	2550	2450	2300	2100	1850



Pumps Piston



The VP1 is the world's first variable displacement pump for truck applications. It can be close-coupled to a gearbox PTO (power take-off) or to a coupling independent PTO (e.g. an engine PTO) which meets ISO standard 7653-1985.

www.parker.com/hyd/vp1

- Variable, Load Sense Control
- Low noise level
- High power-to-weight ratio
- Compact and lightweight
- Withstands low temperatures
- Sturdy design
- Highly efficient

Frame size VP1	-45	-75	-95	-120
Displacement (cm ³ /rev)	45	75	95	120
(in ³ /rev)	2.75	4.58	5.8	7.32
Max continuous pressure (Bar)	300	300	400	300
(PSI)	4350	4350	5800	4350
Self priming speed* (RPM)	2400	2100	2200	1800

*21⁄2" suction line

<u>F1/F2</u>



F1 fixed displacement piston pumps are widely used on truck applications with operating pressure up to 5000 PSI. These lightweight, efficient pumps were designed specifically for truck applications including cargo cranes, hook loaders, forest cranes and concrete mixers.

www.parker.com/hyd/f1f2

- Pressures up to 350 Bar (5000 PSI)
- High power capability
- Twin flow version available
- High self-priming speed
- Easy to install
- · Easy to service

Series F1	25	41	51	61	81	101
Displacement (cm ³ /rev)	25.6	40.9	51.1	59.5	81.6	102.9
(in ³ /rev)	1.59	2.50	3.11	3.66	5.00	6.29
Max. operating pressure (Bar)	350	350	350	350	350	350
(PSI)	5000	5000	5000	5000	5000	5000
Shaft speed (RPM): unloaded	2700	2700	2700	2700	2300	2300
at 350 Bar ²	2600	2400	2200	2200	2000 ³	1800 ³
Torque ¹ at 350 Bar (Nm)	142	227	284	331	453	572
(ĺb-in)	1261	2016	2522	2939	4023	5079
Input power, continuous (kW)	31	46	52	61	76	86
(hp)	39	57	67	84	102	115

1 Theoretical value

2 Valid at an inlet pressure of 1.0 Bar (abs.) when operating on mineral oil at a viscosity of 30 mm²/s (cSt). 3 Valid with 2½" inlet (suction) line. With 2" suction line: F1-80 – max 1400 RPM. F1-101 – max 1200 RPM.

Series F2	42/42	55/28	53/53	70/35	70/70
Displacement, Port A/Port B (cm ³ /rev)	43/41	55/28	54/52	69/36	68/68
(in ³ /rev)	2.62/2.50	3.36/1.71	3.30/3.17	4.27/2.14	4.15/4.15
Max. operating pressure (Bar)	350	350	350	350	300
(PSI)	5000	5000	5000	5000	4350
Max. shaft speed, unloaded (RPM)	2550	2550	2550	2550	2550
Max. self-priming speed (RPM):					
Max. self-priming speed (RPM): Ports A ^{1, 2} and B ^{1, 2} pressurized	1800	1800	1800	1800	1650
Port A ² unloaded, pressure in Port B	2100	2100	2100	2100	2100
Input power, continuous (kW)	70	70	88	88	112
(hp)	118	118	147	147	150

1 Valid with $2\frac{1}{2}$ " inlet line, q = 120 l/min. With 2" inlet line: max 1400 RPM. 2 Measured at 1.0 bar abs. inlet pressure.



Compact Hydraulics

ysis ning

ntrols

Pumps Vane

SDV Single



The SDV Series includes fixed displacement vane pump ideal for low to mid pressure applications. Their compact design and low noise features make them well suited for filter carts, test stands and remote pilot pumps.

www.parker.com/hyd/sdvsingle

- Two compact frame sizes
- Low noise
- 100% tested
- Easy to convert or repair

Series SDV10	-1	-2	-3	-4	-5	-6	-7
Displacement (cm ³ /rev) (in ³ /rev)	3.3 0.2	6.6 0.4	9.8 0.6	13.1 0.8	16.4 1.0	19.5 1.2	22.8 1.4
Max. continuous pressure (bar) (PSI)	175 2500	175 2500	175 2500	175 2500	175 2500	150 2200	140 2000
Max. speed (RPM)	1800	1800	1800	1800	1800	1800	1800
Series SDV20	-6	-7	-8	-9	-11	-12	-13
Displacement (cm ³ /rev) (in ³ /rev)	19.5 1.2	22.8 1.4	26.5 1.6	29.7 1.8	36.4 2.2	39.0 2.4	42.4 2.6
Max. continuous pressure (bar) (PSI)	175 2500	175 2500	175 2500	175 2500	175 2500	150 2200	150 2200
Max. speed (RPM)	1800	1800	1800	1800	1800	1800	1800

SDV Double



The SDV Series includes fixed displacement vane pumps ideal for low to mid-pressure applications. A double pump provides the flexibility of two different displacements within one housing. Compact design and low-noise features make them well

www.parker.com/hyd/sdvdouble

suited for filter carts, test stands, remote pilot pumps, and for hi/lo circuits.

- Two compact frame sizes
- Low noise
- 100% tested
- Easy to convert or repair

Series SDV2010	-7	-8	-9	-11	-12	-13
Displacement* (cm ³ /rev)	26.1 - 45.6	29.8 - 49.3	33.0 - 52.5	39.7 - 59.2	42.3 - 61.8	45.7 - 65.2
(in ³ /rev)	1.6 - 2.8	1.8 - 3.0	2.0 - 3.2	2.4 - 3.6	2.6 - 3.8	2.8 - 4.0
Max. continuous pressure (Bar)	175	175	175	175	150	150
(PSI)	2500	2500	2500	2500	2200	2200
Max. speed (RPM)	1800	1800	1800	1800	1800	1800

*Range calculated by adding displacement for SDV20 to range of displacements for SDV10.

Series SDV2020	-7	-8	-9	-11	-12	-13
Displacement* (cm ³ /rev)	42.3 - 52.5	46.0 - 56.2	49.2 - 59.4	55.9 - 72.8	58.5 - 75.4	61.9 - 78.8
(in ³ /rev)	2.6 - 3.2	2.8 - 3.4	3.0 - 3.6	3.4 - 4.4	3.6 - 4.6	3.8 - 4.8
Max. continuous pressure (Bar)	175	175	175	175	150	150
(PSI)	2500	2500	2500	2500	2200	2200
Max. speed (RPM)	1800	1800	1800	1800	1800	1800

*Range calculated by adding displacement for SDV20 (shaft end) to range of SDV20 (cover end).





Pumps Vane

T Series-Double

T Series-Triple

Frame Size T-Single

T Series

www.parker.com/hyd/tseries

The T Series fixed displacement vane pump is the highest performance pump of its kind. The balanced design and double lip vane technology are key features in providing a contamination resistant and reliable pump.

- Fixed displacement vane
- Silent technology
- Wide range of displacements
- User-friendly easy conversions and evolutions
- Wide number of shafts available
- Double shaft seal option possible
- Drive train options
 available (SAE-A/B/C)

6DM

6EM

Γ	Series	-Single
---	--------	---------

Displacement* (cm ³ /rev) (in ³ /rev)	10.8 - 100 0.66 - 6.1	46 - 100 2.8 - 6.1	47.5 - 158 2.9 - 9.6	132.3 - 227 8.1 - 13.8
Max pressure** (Bar) (PSI)	275 4000	275 4000	300 3500	240 3500
Max speed** (RPM)	2800	2800	2500	2200
Frame Size T-Double	6CCM	6DCM	6ECM	6EDM
Displacement* (cm ³ /rev) (in ³ /rev)	21.6 - 200 1.3 - 12.2	58.3 - 258 3.6 - 15.7	143.1 - 327 8.7 - 19.9	179.7 - 385 11.0 - 23.5
Max pressure** (Bar) (PSI)	275 4000	275 4000	275 4000	275 4000
Max speed (RPM)	2800	2500	2200	2200
Frame Size T-Triple	6DCCM		6E	DCM/S

6CM

6CP

Frame Size T-Triple	6DCCM	6EDCM/S
Displacement* (cm ³ /rev)	69.1 - 358	190.5 - 485
(in ³ /rev)	4.2 - 21.8	11.6 - 29.6
Max pressure** (Bar)	275	275
(PSI)	4000	4000
Max speed (RPM)	2500	2200

*Available range based on various combinations of displacements. **Lower for larger displacements; see catalog on CD.

Fluid

Accumulators

Comp Hydrau

Control Systems

Cylinders

Fluid An & Condit

PTOs



Compact Hydraulics

Pumps Hybrid/Piston/Cartridge

Variable Piston/Fixed Vane



T6H Series

The hybrid pump is a combination of fixed displacement vane pump B, C, D cartridges combined with a variable cartridge of PV20 or PV29 piston pump. The cartridges are driven by a common shaft without coupling in between. They have a large common suction port and two or three independent outlet ports: One for the piston, one or two for the vane pump.

www.parker.com/hyd/t6h

- Very compact
- High pressure ratings
- Low noise
- Independent outlets for fixed and variable flow allow simultaneous cycles
- Internal or external drain
- Choice of controls
- Wide range of acceptable fluids

Frame Size T6H***	T6H20B***	T6H20C***	T6H29B***	T6H29C***	T6H29D ***	T6H29DB ***
Displacement* (cm ³ /rev)	5.7 - 92.9	10.8 - 142.9	5.7 - 111.9	10.8 - 161.9	47.5 - 219.9	53.2 - 269.9
(in ³ /rev)	2.97 - 5.67	3.28 - 8.72	4.13 - 6.83	4.44 - 9.88	6.68 - 13.42	7.03 - 16.47
Max pressure** (Bar)	241	241	207	207	207	207
(PSI)	3500	3500	3000	3000	3000	3000
Max speed** (RPM)	2600	2600	2400	2400	2400	2400

*Piston pump at full displacement

**Lower for larger displacements. See catalog

***See catalog on CD for complete information

Piston Pumps



- Designed for open circuit systems
- Fixed displacement
- Clockwise, counter-clockwise, or bi-directional rotation
- Naturally aspirated to 5000 rpm

www.parker.com/hyd/ppumps

www.parker.com/hyd/cpumps

- Porting on sides or rear
- Operate efficiently on thin (1 cS) fluid
- Operating temperature: -40° to 300°F

 Designed to fit specially machined

manifolds

Frame size H	-156	-206	-259	-311	-346	-417	-519	-692	-865
Displacement (cm ³ /rev)	0.156	0.206	0.259	0.311	0.346	0.417	0.519	0.692	0.865
(in ³ /rev)	0.0095	0.0126	0.0158	0.0190	0.0211	0.0255	0.0317	0.0422	0.0527
Max continuous pressure (Bar)	241	241	241	241	241	241	241	224	207
(PSI)	3500	3500	3500	3500	3500	3500	3500	3250	3000
Max speed (rpm)	4400	4200	4000	3800	3800	3700	3700	3600	3500

Cartridge Pumps



- Three-piston design
- Fixed displacement determined by internal cam angle
- Uni-directional

Displacement (cc/rev)	0.1 to 0.33
(in ³ /rev)	0.006 to 0.020
Max continuous pressure (Bar)	207
(PSI)	3000
Max speed (rpm)	5000



Gerotor Pump and Motor



- Gerotor design (HSLT- High Speed/Low Torque)
- Aluminum construction for optimum power to weight ratio
- Bi-directional designed for fan drive and cut off applications
- High-pressure mechanical seals available for series application to 1000 PSI back pressure
- Roller bearings for long life and high OHL capacity
- Buna-N Seals are standard for petroleum and glycol based fluids
- MGG-Motor Shaft speeds to 5000 RPM
- PGG-Pump Shaft speeds to 3500 RPM
- Up to 17 HP output for motors

Frame size MGG2/PGG2	0010	0016	0020	0025	0030
Displacement (cm ³ /rev) (in ³ /rev)	3.572 .218	6.096 .372	7.374 .450	9.505 .580	11.471 .700
Max continuous pressure (Bar) (PSI)	138 2000	138 2000	138 2000	138 2000	104 1500
MGG2 Max. speed at 0 inlet & Max. outlet pressure (RPM)	5000	5000	5000	5000	5000
PGG2 Max. speed at 0 inlet & Max. outlet pressure (RPM)	3500	3500	3500	3500	3000

P16 Series



Frame size P16

Max speed (RPM)

(in³/rev)

(PSI)

Displacement (cm³/rev)

Max continuous pressure (Bar)

-45

14.4

0.88

207

3000

3600

- Aluminum flange and cover
- Cast iron gear plate
- Clockwise or counterclockwise rotation
- Flows to 38 GPM per section

-85

27.3

1.67

207

3000

3400

-100

32.1

1.96

207

3000

3300

-115

36.7

2.24

207

3000

3100

Journal bearings

-65

20.8

1.27

207

3000

3600

www.parker.com/hyd/p16

- Available with fluorocarbon seals
- Available in tandem and piggyback configurations
- Integral priority valve available

-180

57.4

3.51

152

2200

2500

-200

63.9

3.90

138

2000

2200

• Electric clutches available

-150

48.1

2.93

207

3000

2800



Control Systems

Cylinders

Fluid Analysis & Conditioning

Fluid Connectors

Transmi Steerin

Motors

Accumulators

Pumps/Motors Gear

20 Series



- Aluminum or cast iron construction
- Clockwise or counterclockwise rotation
- Flows to 98 GPM per section
- Journal bearings
- Available with fluorocarbon seals

www.parker.com/hyd/20series

- Available in tandem and piggyback configurations
- Available with integral logic valves

Frame size 20	-150	-200	-250	-300	-350	-400	-450
Displacement (cm ³ /rev)	49.5	66.2	82.9	99.1	115.9	132.4	149.1
(in ³ /rev)	3.02	4.04	5.06	6.05	7.07	8.08	9.10
Max continuous pressure (Bar)	172	172	172	172	172	172	172
(PSI)	2500	2500	2500	2500	2500	2500	2500
Max speed (RPM)	2500	2500	2500	2500	2500	2500	2500

25 Series



- Aluminum or cast iron construction
- Clockwise or counterclockwise rotation
- Flows to 208 GPM per section
- Journal bearings

www.parker.com/hyd/25series

- Available with fluorocarbon seals
- Available in tandem and piggyback configurations

Frame size 25	-300	-350	-400	-450	-500	-550	-660	-770	-950
Displacement (cm ³ /rev)	99.1	115.9	132.4	149.1	164.7	181.22	219.9	254.4	315.0
(in ³ /rev)	6.05	7.07	8.08	9.10	10.05	11.06	13.42	15.50	19.22
Max continuous pressure (Bar)	207	207	207	207	172	172	172*	172*	172*
(PSI)	3000	3000	3000	3000	2500	2500	2500*	2500*	2500*
Max speed (RPM)	2500	2500	2500	2500	2500	2500	2500	2500	2500

*Consult factory



HP7 Series



- Aluminum or cast iron construction
- Clockwise or counterclockwise rotation
- Flows to 116 GPM per section
- Journal bearings

www.parker.com/hyd/hp7

- · Available with fluorocarbon seals
- Also available as tandem and piggy-back configuration pump

Frame size HP7	-250	-300	-350	-400	-450	-500	-550
Displacement (cm ³ /rev)	82.9	99.1	115.9	128.3	143.4	159.8	176.0
(in ³ /rev)	5.06	6.05	7.07	7.83	8.75	9.75	10.74
Max continuous pressure (Bar)	276	276	276	276	255	228	207
(PSI)	4000	4000	4000	4000	3700	3300	3000
Max speed (RPM)	2500	2500	2500	2500	2500	2500	2500

HP8 Series



- Aluminum construction
- · Clockwise or counterclockwise rotation
- Flows to 177 GPM per section

www.parker.com/hyd/hp8

- Journal bearings
- Available with fluorocarbon seals
- Also available as tandem pump

Frame size HP8	-400	-450	-500	-550	-600	-660	-770	-850
Displacement (cm ³ /rev)	128.3	143.4	159.8	176.0	193.0	213.9	246.0	268.3
(in ³ /rev)	7.83	8.75	9.75	10.74	11.78	13.05	15.01	16.38
Max continuous pressure (Bar)	276	276	276	276	276	248	228	207
(PSI)	4000	4000	4000	4000	4000	3600	3300	3000
Max speed* (RPM)	2500	2500	2500	2500	2500	2500	2500	2500

*Speeds above 2000 RPM require the suction to be pressurized to 5 PSI minimum.

Control System:

Fluid





PGP 300 Series



www.parker.com/hyd/pgp300

- Three-piece cast iron construction
- Low friction bushing design
- Single, multiple, piggyback and thru-drive assemblies
- Heavy duty application
- Long life in severe operating environments
- Integrated or bolt-on valve options available
- Direct clutch mount available
- Can be configured as pump or motor

Frame size PGP315/PGM315	-05	-06	-07	-08	-10	-11	-12	-13	-15	-16	-17	-18	-20
Displacement (cm ³ /rev)	10.2	12.7	15.2	17.8	20.3	22.9		27.9	30.5	33.0	35.6	38.1	40.6
(in ³ /rev)	.620	.775	.930	1.09	1.24	1.40		1.71	1.86	2.02	2.17	2.33	2.48
Max continuous pressure (Bar)	245	245	245	245	245	245	245	245	225	215	200	190	175
(PSI)	3500	3500	3500	3500	3500	3500	3500	3500	3300	3100	2900	2700	2500
Max speed (RPM)	3000	3000	3000	3000	3000	3000	3000	3000	3000	3000	3000	3000	3000

Frame size PGP330/PGM330	-05	-07	-10	-12	-15	-17	-20
Displacement (cm ³ /rev)	16.1	24.2	32.3	40.4	48.4	56.5	64.6
(in ³ /rev)	.985	1.47	1.97	2.46	2.95	3.44	3.94
Max continuous pressure (Bar)	245	245	245	245	245	225	210
(PSI)	3500	3500	3500	3500	3500	3250	3000
Max speed (RPM)	3000	3000	3000	3000	3000	3000	3000

Frame size PGP350/PGM350	-05	-07	-10	-12	-15	-17	-20	-22	-25
Displacement (cm ³ /rev)	20.9	31.3	41.8	52.2	62.7	73.1	83.6	94.0	104.5
(in ³ /rev)	1.28	1.91	2.55	3.19	3.82	4.46	5.10	5.73	6.38
Max continuous pressure (Bar)	245	245	245	245	245	225	210	190	175
(PSI)	3500	3500	3500	3500	3500	3250	3000	2750	2500
Max speed (RPM)	2400	2400	2400	2400	2400	2400	2400	2400	2400

Fram	e size PGP365/PGM365	-07	-10	-12	-15	-17	-20	-22	-25
	Displacement (cm ³ /rev) (in ³ /rev)	44.3 2.70	59.0 3.60	73.8 4.50	88.5 5.40	103.3 6.30	118.0 7.20	132.8 8.10	147.5 9.00
Max c	ontinuous pressure (Bar) (PSI)	245 3500	245 3500	245 3500	245 3500	245 3500	245 3500	225 3250	210 3000
	Max speed (RPM)	2400	2400	2400	2400	2400	2400	2400	2400

*Functioning as motor

Valves & Controls



PGP 500 Series

www.parker.com/hyd/pgp500

- Superior performance
- High efficiency
- Low noise operation at high operating pressures
- International mounts and connections
- Integrated valve capabilities
- Common inlet multiple pump configurations
- Can be configured as a pump or motor

Frame size PGP505/PGM505	-2	-:	3	-4	-5	-6		-7	-8	-9	-10) -	11	-12
Displacement (cm ³ /rev) (in ³ /rev)	2 .12	.1		4 .24	5 .31	6 .37	,	7 43	8 .49	9 .55	10 .61		11 67	12 .73
Max continuous pressure (Bar) (PSI)	275 3988	27 3 39	-	275 988	275 3988	275 398		75 988	275 3988	250 3625	250 362		250 625	220 3190
Max speed at 0 inlet & max outlet pressure (RPM)	4000	40	00 4	000	4000	360	0 3	300	3000	2900	280	0 24	400	2400
								1	1					
Frame size PGP511/PGM511	-6	-7	-8	-10	-11	-14	-16	-18	-19	-21	-23	-27	-28	-31
Displacement (cm ³ /rev) (in ³ /rev)	6 .37	7 .43	8 .49	10 .61	11 .67	14 .85	16 .98	18 1.10	19 1.16	21 1.28	23 1.40	27 1.65	28 1.71	31 1.89
Max continuous pressure (Bar) (PSI)	275 3988	260 3770	260 3770	235 3408	235 3408	200 2900	190 2705	170 2465						
Max speed at 0 inlet & max outlet pressure (RPM)	4000	4000	4000	3600	3600	3300	3000	3000	3000	2800	2800	2400	2300	2300



Control Systems





Rotary Actuators

Valves & Controls

Pumps/Motors Gear

PGP 600 Series



610

- Patented, interlocking body design
- 12 tooth gears, bronze thrust plates
- Tandem, triple and cross-frame pumps available
- Common inlets available for tandem and triple pumps
- Continuous operating pressures up to 275 bar
- Production run-in available to suit OEM application conditions and to provide optimized volumetric efficiencies

www.parker.com/hyd/pgp600

- Pressure balanced design for high efficiency
- Reduced system noise levels compared to earlier models and competitor's pumps
- High power through-drive capability
- Wide range of integral valves for power steering, power brakes, fan drives and implement hydraulics
- Load-sense and solenoidoperated unloading valves



620



640



620 Tandem

Frame Size PGP/PGM610	0070	0100	0140	0	160	0180	0210	כ	0230		0260	028	30	0320
Displacement (cc/rev) (in ³ /rev)	7 .43	10 .61	14 .85		16 I.04	18 1.10	21 1.28	3	23 1.40		26 1.59	28 1.7		32 1.95
Continuous pressure (Bar) (PSI)	275 3989	275 3989	275 3989		275 989	265 3843	245 3553		235 3408		215 3118	20 290	-	175 2538
Intermittent pressure (Bar) (PSI)	300 4351	300 4351	300 4351		300 351	290 4206	270 3916		260 3771		240 3480	22 319	-	175 2538
Frame Size PGP/PGM620	0190	0230	026	0	0290	03	30	03	70	04	10	0440		0500
Displacement (cc/rev) (in ³ /rev)	19 1.16	23 1.40	26 1.5		29 1.77	3 2.0	3 01	-	7 26		1 50	44 2.68		50 3.05
Continuous pressure (Bar) (PSI)	275 3989	275 3989	275 398	-	275 3989	27 39	75 89		50 26		20 91	210 3046		210 3046
Intermittent pressure (Bar) (PSI)	300 4351	300 4351	300 435	-	300 4351	30 43			75 89		45 53	230 3336		210 3046
Frame Size PGP/PGM640	0300	0	350	(0450	05	50		0650		07	50		0800
Displacement (cc/rev) (in ³ /rev)	30 1.83		35 2.14	2	45 2.75	-	5 36		65 3.97		7! 4.5	-		80 4.88

Continuous pressure (Bar) 275 275 275 275 275 235 215 (PSI) 3989 3989 3989 3989 3989 3408 3118 Intermittent pressure (Bar) 300 300 300 300 300 260 240 (PSI) 4351 4351 4351 4351 4351 3771 3481



Rotary Actuators

HTR Series, LTR Series, M(Mill) Series

www.parker.com/hyd/htr • www.parker.com/hyd/ltr • www.parker.com/hyd/mill



The **HTR** is a rack and pinion rotary actuator in a compact package, providing high power at low rotational speed. The gearing and cylinders are self-contained and protected against contamination, all within a precision machined housing that can be integrated into the end user's product. Heavy duty bearings support large externally applied shaft loads. Standard and custom rotations are available with a variety of options.

The **LTR Series** is suitable for low-pressure applications. High strength alloy steel rack and pinion gearing is combined with lightweight aluminum housings to provide an effective, compact solution over a wide range of rotation and power needs. Three positions of rotation available with a full range of options.

The **Mill (M) Series** is the nontierod version of the rack and pinion actuator that provides dependability features, improved durability and enhanced ease of maintenance. Encompassing a wide range of performance and special features, it offers custom configurations to fit special needs for materials, and performance provisions for power, speed, and duty cycle.

HTR Series	Pressure Bar (PSI)	Displacement cm ³ / rad (in ³ /rad)	Torque Newton Meter (Ib-in)		
.9	207 (3000)	6 (0.36)	102 (900)		
1.8	207 (3000)	12 (0.7)	203 (1800)		
3.7	207 (3000)	25 (1.5)	418 (3700)		
5	207 (3000)	33 (2.0)	565 (5000)		
7.5	207 (3000)	51 (3.1)	847 (7500)		
10	207 (3000)	65 (4.0)	1130 (10,000)		
15	207 (3000)	93 (5.7)	1695 (15,000)		
22	138 (2000)	145 (8.8)	1695 (15,000)		
30	207 (3000)	186 (11.3)	3390 (30,000)		
45	138 (2000)	290 (17.7)	3390 (30,000)		
75	207 (3000)	480 (29.3)	8474 (75,000)		
150	207 (3000)	960 (58.6)	16,948 (150,000)		
300	207 (3000)	1856 (113.3)	33,896 (300,000)		
600	207 (3000)	3701 (226.0)	67,791 (600,000)		
LTR Serie	s				
101	102 (1500)	7 (0.40)	67 (592)		
102	68 (1000)	13 (0.80)	67 (592)		
151	102 (1500)	20 (1.20)	200 (1770)		
152	102 (1500)	39 (2.41)	399 (3530)		
201	102 (1500)	46 (2.81)	479 (4240)		
251	102 (1500)	70 (4.30)	728 (6443)		
202	102 (1500)	93 (5.67)	957 (8470)		
252	102 (1500)	141 (8.59)	1456 (12,885)		
321	68 (1000)	187 (11.40)	1289 (11,407)		
322	68 (1000)	374 (22.80)	2578 (22,813)		
M (Mill) Se	ries				
75	207 (3000)	442 (27)	8474 (75,000)		
150	207 (3000)	901 (55)	16,948 (150,000)		
300	207 (3000)	1836 (112)	33,896 (300,000)		
600	207 (3000)	3669 (224)	67,791 (600,000)		
1000	207 (3000)	5800 (354)	113,000 (1,000,000)		
50000	207 (3000)	285,523 (17,423)	5,650,000 (50,000,000)		

Cylinders

Pumps

Motors

Motors

Rotary Actuators

HRN Series

www.parker.com/hyd/hrn

www.parker.com/hyd/torkmor



The HRN Series provides an additional range of vane actuator technology, allowing more options in optimum torque and pressure. Single and double vane options provide high torque in a compact package for the medium to high operating pressure range. The rugged construction assures long life and reliability. The units are precision machined from high grade materials and the compact size offers maximum flexibility in mounting and packaging. Unique cushion options are available for applications where control of high inertia loads is critical.

HRN Series	Pressure Bar (PSI)	Displacement cm ³ / rad (in ³ /rad)	Torque Newton Meter (Ib-in)
10S	69 (1000)	2.12 (0.13)	9.8 (86.7)
10D	69 (1000)	4.14 (0.25)	19.6 (173.5)
15S	69 (1000)	3.61 (0.2)	19.6 (173.5)
15D	69 (1000)	7.00 (0.4)	39.2 (346.9)
20S	69 (1000)	5.09 (0.3)	29.4 (260.2)
20D	69 (1000)	10.19 (0.6)	58.8 (520.4)
30S	69 (1000)	10.82 (0.7)	58.8 (520.4)
30D	69 (1000)	21.65 (1.3)	117.6 (1040.8)
100S	69 (1000)	23.55 (1.4)	123 (1088.6)
100D	69 (1000)	47.11 (2.9)	245 (2168.3)
200S	69 (1000)	46.90 (2.9)	314 (2779.0)
200D	69 (1000)	93.58 (5.7)	627 (5549.2)
400S	69 (1000)	92.31 (5.6)	539 (4770.4)
400D	69 (1000)	184.62 (11.3)	1078 (9540.7)
700S	69 (1000)	165.52 (10.1)	980 (8673.4)
700D	69 (1000)	331.04 (20.2)	1960.1 (17,346.7)

Tork-Mor Series



The Tork-Mor Series converts fluid pressure to rotational power using vane actuator technology. Torque output is provided within a limited range of rotation, either 100 degrees on a double vane or 280 degrees on a single vane unit. The compact, cylindrically shaped housing can be easily integrated. Bearing capacity is limited and seal bypass leakage flow compensation is required to hold position. Units can be selected with a variety of options for mounting, shaft configuration, seals, stops and switches.

Tork Mor	Pressure Bar (PSI)	Displacement cm ³ / rad (in ³ /rad)	Torque Newton Meter (Ib-in)
S33	34 (500)	29.48 (1.8)	90 (800)
DS33	34 (500)	58.97 (3.6)	184 (1625)
S42	68 (1000)	60.61 (3.7)	381 (3370)
DS42	68 (1000)	168.71 (10.3)	762 (6740)
S44	51 (750)	106.47 (6.5)	463 (4100)
DS44	34 (500)	298.12 (18.2)	621 (5500)
S46	34 (500)	160.52 (9.8)	458 (4050)
DS46	17 (250)	319.41 (19.5)	424 (3750)
S74	68 (1000)	355.45 (21.7)	2260 (20,000)
DS74	51 (750)	710.89 (43.4)	3344 (29,600)
S77	51 (750)	624.08 (38.1)	2859 (25,300)
DS77	51 (750)	1764.11 (106.6)	3819 (33,800)
S105	68 (1000)	1092.55 (66.7)	6926 (61,300)
DS105	68 (1000)	2186.73 (133.5)	14,010 (124,000)
S108	51 (750)	1746.11 (103.6)	8022 (71,000)
DS108	51 (750)	3490.58 (213.1)	16,383 (145,000)
S1012	34 (500)	2617.52 (159.8)	7943 (70,300)
DS1012	34 (500)	5236.69 (319.7)	16,044 (142,000)

57



ដ្ដុខ្ល

Pumps/Motors

Valves Open-Center Directional Control

MV3, VA/VG20, P70CF/P70CP, VA/VG35, V70/V90, V040, V20

www.parker.com/hyd/oc-dcv

Parker offers a wide range of Parker's valve models come with a open-center directional control wide selection of special metering spools designed to optimize valves for mobile markets that also can be used as closed-center. machine control and enhance operator comfort. Our market constant-pressure and constant-MV3 pressure unloaded valves. Each experience in machine control will valve technology offers unique direct you to the right solution. features for improved machine A full line of pilot controllers performance and cost. with spring packs matched to Parker also provides machine our remote-actuated directional designers with a broad choice of control valves ensures predictable circuitries, spool positioners and and reliable machine performance. port accessories within each valve For electrohydraulic operation, model. Field-proven differential all of our valves are designed to VA/VG20 area and pilot-operated relief interface with our IQAN electronics valves also are available. package. **P70CF/P70CP** VA/VG35 VO40 V70/V90 V20 **Open-Center Technology** Max Max Work Max Max Constant Input Flow Port Flow Pressure Pressure Open Closed Constant Pressure Load Series LPM (GPM) Center Unloaded LPM (GPM) PSI Bar Center Pressure Sense MV3 30 (8) 30 (8) 3000 207 Х Х 3000 207 Х **BV06-solenoid only** 38 (10) 38 (10) Х V10 57 (15) 57 (15) 3500 240 Х Х **BV18** 76 (20) 76 (20) 3500 241 P70CF. P70CP 76 (20) 76 (20) 4600 Х Х 315 Х Х Х Х MD06-solenoid only 95 (25) 95 (25) 3000 207 3500 240 Х V20 95 (25) 95 (25) Х Х **VA20** 2500 172 Х Х Х 170 (45) 170 (45) VG20 3500 240



VA35

VG35

VO40

V70, V90

246 (65)

379 (100)

40 (11)

2500

3500

3500

4350

246 (65)

379 (100)

40 (11)

172

240

240

300

Х

Х

Х

х

Х

Х

/alves &

Valves Load-Sense Directional Control

Parker's range of load-sensing

models of load-sense only valves,

five models of pre-compensated

control valves includes three

M400LS, PC25/55, VPL, L90LS, K220LS, VP170

www.parker.com/hyd/ls-dcv

Post-compensated valves share

flow during pump over-demand

conditions. All models have a

full line of manual, hydraulic

valves, and three models of pilot, and electrohydraulic spool post-compensated valves. All of positioners. Additionally, a wide our load-sense control valves variety of special metering spools offer improved machine control are available to maximize machine M400LS and efficiency. Market demands control or to limit the speed of a for improved productivity and function. reduced horsepower consumption A full line of pilot controllers with make all of these control valves spring packs matched to our excellent candidates for your remote-actuated directional machines. control valves ensures predictable Pre-compensated valves use and reliable machineperformance. traditional technology for load-For electrohydraulic operation, all sense pressure-compensation, of our valves are designed to PC25/55 and can limit pressure on selected interface with our IQAN work ports without flow loss. electronics package. L90LS **K220LS VP170** VPL Load-Sense – Pre & Post Compensated Max Work Max Max Load Sense Load Sense Max Load **Pre-Pressure** Input Flow Port Flow Pressure Pressure **Post-Pressure** Series LPM (GPM) LPM (GPM) PSI Bar Sense Compensated Compensated V20LS 114 (30) 114 (30) 3500 240 Х VG80LS 454 (120) 379 (100) 3500 240 Х M200LS, M400LS Х 901 (238) 454 (120) 4000 275 PC25 227 (60) 170 (45) 4000 275 Х **PC55** 284 (75) 246 (65) **VP170** 227 (60) 170 (45) 5000 345 Х Х V86 416 (110) 341 (90) 240 3500 VPL 189 (50) 114 (30) 5000 345 Х VP, VPO 208 (55) 4000 Х 379 (100) 275 L90LS 151 (40) 91 (24) 4600 Х 315 K170LS 284 (75) 170 (45) 3800 262 Х K220LS Х 379 (100) 220 (58) 5000 345





Directional Control Valves

www.parker.com/hyd/dcv • www.parker.com/hyd/manifolds



- NFPA manifold mounted Rugged spools with four control lands; up to 21 spool styles
- available depending on operator Solenoid, lever, cam, air or oil pilot
- operated
- Soft-shift available on D1 and D3 solenoid operated valves
- · Low pressure drop
- Phosphate finish body
- Easy access mounting bolts

Series	D1SE	D1V	D3V	D31V	D61V	D81V	D101V
Maximum flow* (LPM)	20	83	150	175	390	622	946
(GPM)	4	22	40	45	100	180	250
Max operating pressure (Bar)	350	345	345	345	207	345	207
(PSI)	5000	5000	5000	5000	3000	5000	3000
Mounting style (NFPA)	D03	D03	D05	D05H	D08	D08	D10
(CETOP)	3	3	5	5H	8	8	10
(NG)	6	6	10	-	25	25	32

*Depending on spool

Proportional Directional Control Valves



- · Optional integrated control electronics with ramp adjustment
- Progressive flow characteristics for improved low flow resolution
- Wide selection of spool options and flow capacity

Sandwich Valves



www.parker.com/hyd/d1fw-d3fw

www.parker.com/hyd/manapak

- Mounted between directional control valves and their mounting surface
- Steel bodies and internal hardened steel components for strength and durability

Series	СМ	СРОМ	FM	PRDM	PRM	RM	SPC
Туре	Check	P.O. Check	Flow control	Direct operating pressure reducing	Pressure reducing	Pressure relief	Compensator
Maximum flow LPM (GPM) D03 Mounting, Size 2 D05 Mounting, Size 3 D08 Mounting, Size 6	76 (20) 113 (30) 340 (90)	53 (14) 76 (20) 227 (60)	76 (20) 113 (30) 340 (90)	151 (40) 303 (80)	64 (17) 189 (50)	53 (14) 76 (20) 340 (90)	33 (9) 85 (22)
Max optional pressure: (Bar) (PSI)	345 5000	345 5000	345 5000	315 4560	345 5000	345 5000	350 5075



Control Systems

Cylinders

Motors

Pumps

Pumps/Motors

Exectrol Directional Control Valves



- One and 2-stage versions
- Shear-type positive seal
- Low leakage (one drop/minute per port)
- Ideal for both hydraulic oil and water soluble fluids
- Standard valves are interflow
- High tolerance to contamination and silting
- Manual overrides standard

www.parker.com/hyd/exectrol

- Operating temperature range -40° to +225° with nitrile o-rings
- One version offers centralized lubricating system
- Self-cleaning and dirt resistant
- Shear-type positive seal

Series	21100	21200	25100	25200	21353	21356
Port Size	Subplate	Subplate	Subplate	Subplate	3⁄8"	3⁄4"
Maximum flow (LPM) (GPM)	11.3 3	38 10	94 25	169 45	30 8	30 8
Working pressure (Bar) (PSI)	414 6000	414 6000	414 6000	414 6000	310 4500	310 4500
Operation Solenoid Air/Oil	х	х	х	х	X X	X X
Body material Steel Aluminum	х	х	х	х	х	x

Lo-Torq Directional Control Valves



- Shear-type positive seat
- Zero leakage
- High contamination tolerance
- Standard valves are interflow
- Low turning torque
- Side, bottom or subplate mounted

www.parker.com/hyd/lo-torq

- Panel mounting standard
- Lubricated air, hydraulic oil and water
- Operating temperature -40° to +250°F

Series	8000E	8100E	8000C	8100C	8400E	8500
Size, NPT	1⁄8" - 3⁄4"	1⁄8" - 1"	11⁄4" - 11⁄2"	11⁄4" - 11⁄2"	1⁄8" - 1⁄4"	1⁄8" - 1"
Working Pressure (Bar) (PSI)	207 3000	414 6000	207 3000	414 6000	207 3000	207 3000
Body Material Steel Aluminum Alloy	х	x	х	х	х	x

61



Compact Hydraulics

Pressure Control Valves

62**, 63**, 64**

665

In-Line Mounted

- Right angle or in-line-style valves
- Pressure ranges between 0.25
- and 250 Bar (4 and 3600 PSI)
 Soft-seat poppets in brass or stainless steel for near zero leaks
- Non-standard and special port styles available on request

VBY

www.parker.com/hyd/pcv

Manifold-Mounted

- Pilot operated, normally closed, quick response and spool-type valves available
- Pressure range of 25 to 350 Bar (363 to 5075 PSI)
- Subplate or slip-in mounting offered
- · 2 or 3 adjustment modes





UR*M, US*M



R5V



VB

PR*M







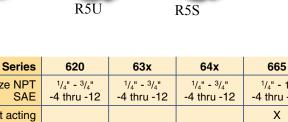
S*M



R5P







Te O		Size NPT SAE	¹ / ₄ " - ³ / ₄ " -4 thru -12	¹ / ₄ " - ³ / ₄ " -4 thru -12	¹ / ₄ " - ³ / ₄ " -4 thru -12	^{1/} 4" - 1" -4 thru -16
		Direct acting Pilot operated				х
	R5A	Working pressure (Bar) (PSI)	0.3 - 248 4 - 3600	0.3 - 248 4 - 3600	0.3 - 248 4 - 3600	0.3 - 248 4 - 3600
		Body material Aluminum	х	х		х
		Brass Stainless steel Soft seat	х	X	X X	X X





R5R

Compact Hydraulics

PTOs

Pumps

62

Series/Function	R*M	R*R	RS*M	RS*R	PR*M	S*M	UR*M	US*M	VS	VM	VBY	VB
Relief	Х	Х	Х	Х					Х	Х		
Sequence						Х					Х	Х
Pressure Reducer					Х							
Unloader							Х					
Max. Operating Pressure (Bar) (PSI)	350 5000	350 5000	350 5000	350 5000	350 5000	350 5000	350 5000	350 5000	350 5000	350 5000	350 5000	350 5000
Maximum Flow NG06 LPM (GPM)									25 (7)	25 (7)	40 (11)	25 (7)
NG10 LPM (GPM)	150 (40)	250 (67)	150 (40)	250 (67)	150 (40)	150 (40)	150 (40)	150 (40)		60 (16)	160 (43)	60 (16)
NG25 LPM (GPM)	300 (80)	500 (133.3)	300 (80)	500 (133.3)	350 (80)	350 (80)	350 (80)	350 (80)				
NG32 LPM (GPM)	650 (173)	650 (173)	650 (173)	650 (173)	650 (173)	650 (173)	650 (173)	650 (173)				

Series/Function	R5V	R5R	R5U	R5S	R5A	R5P	R4V
Relief	Х						
Sequence				Х			X
Pressure Reducer		Х					
Unloader			Х				
Compensator					Х	Х	
Max. Operating Pressure (Bar) (PSI)	210, 280, 350 3045, 4060, 5075	280, 350 3045, 4060, 5075	280, 350 3045, 4060, 5075	210, 280, 350 3045, 4060, 5075			
Maximum Flow (In-line) SAE 8 LPM (GPM)							90 (23.7)
SAE 16 LPM (GPM)							300 (79.2)
SAE 12 LPM (GPM)							300 (79.2)
SAE 20 LPM (GPM)							600 (158.5)
Maximum Flow (Flange) SAE ³ /4" LPM (GPM)	90 (24)	90 (24)	90 (24)	90 (24)	90 (24)	90 (24)	90 (24)
SAE 1" LPM (GPM)	300 (79)	300 (79)	300 (79)	300 (79)	300 (79)	300 (79)	300 (79)
SAE 1 ¹ / ₄ " LPM (GPM)	600 (159)	600 (159)	600 (159)	600 (159)	600 (159)	600 (159)	600 (159)
SAE 11/2" LPM* (GPM)	600 (159)	600 (159)	600 (159)	600 (159)			

*3-port body only

Valves & Controls



Check Valves

480

AVF 580 VCL VLS LT

J416A

- · Hydraulic velocity fuse valves
- Low cost check valves
- **Restrictor and poppet-style** ٠ check valves
- Double cylinder locking valves Military equivalent versions
- available



C5V



www.parker.com/hyd/check

- Versions for high shock and high velocity applications
- Valves mount in a variety of positions
- · Pilot operated types



Series	С	VCL	СР	LT, LTF	VLS	440, 450	480, 490	580, 590
Туре	Check	Check	P.O. Check	Line Throttle	Velocity Fuse	High Press.	Soft Seat	Swing
Max flow range (LPM) (GPM)	11 - 569 3 - 150	23 - 189 5 - 50	30 - 95 8 - 25		2 - 341 .5 - 90			
Body material Brass Aluminum Steel Stainless steel	X X X	x	x	x	х	x x x	x x x	x
Port types/sizes: NPT SAE BSPP BSPT JIC	¹ / ₈ " - 2" -4 thru -32 ¹ / ₈ "- 2" ¹ / ₈ " - ³ / ₄ "	¹ / ₄ " - 1 ¹ / ₄ " ³ / ₈ " - 1 ¹ / ₄ "	3/8", 3/4"	^{1/} 2", ³ /4" -8 thru -12	³ / ₈ " - 1" -6 thru -24 ³ / ₈ " - 1"	¹ / ₈ " - 2" -4 thru -32 ¹ / ₄ " - 2"	¹ / ₈ " - 2" -4 thru -32 ¹ / ₄ " - 2"	¹ / ₈ " - 2" -4 thru -32 ¹ / ₄ " - 2"
Max operating press (Bar) (PSI)	345 5000	210 3000	210 3000	210 3000	210 3000	345 5000	210 3000	24 350

						A	/F
Series	C5P	C5V	SPR	SVLE	J416A, J417A	Pneu	Hyd
Туре	P.O. Check	Check	Check	P.O. Check	Mini	Velocit	y Fuse
Max flow range (LPM) (GPM)	180 - 600 48 - 159	100 - 700 27 - 185	180 - 585 48 - 155	180 - 585 48 - 155	4 - 110 1 - 29	5 - 60 SCFM	2 - 227 2 - 60
Body material Brass Aluminum						х	
Steel Stainless steel	Х	Х	Х	Х	х		Х
Port types/sizes: NPT SAE BSPP BSPT					-4 thru -16	¹ /4" - ³ /4"	¹ /4" - 1"
SAE 61 SAE 62	x	x x			¹ /4" - 1"		
Subplate			³ / ₈ ", ³ / ₄ ", 1 ¹ / ₂ "	³ / ₈ ", ³ / ₄ ", 1 ¹ / ₂ "			
Max operating press (Bar) (PSI)	350 5075	420 6090	350 5075	350 5075	345 5000	136 2000	340 5000

Fluid

Accumulators

Compa Hydraul

lics

Control Systems

Cylinders

Fluid Analysis & Conditioning

Compact Hydraulics

Valves Hydraulic

Auxiliary Valves



- Small dimensions
- Easy to install
- · Hardened and ground parts
- High stability

Series	Valve Type	Max Working Pressure Bar (PSI)	Max Setting Pressure Bar (PSI)	FlowCapacity LPM (GPM)
PLC	Direct-Acting pressure relief	241 (3500)	420 (6000)	350 (93)
PLD	Direct-Acting pressure relief	241 (3500)	300 (4350)	40 (11)
PRS6	Pressure reducing	241 (3500)	250 (3625)	30 (8)
QDS6	Sequence, 3-way	241 (3500)	250 (3625)	20 (5.3)
VV6	Shuttle	345 (5000)	250 (3625)	20 (5.3)

Ball Valves



- Designed for hydraulic, pneumatic and other media
- Fully ported for low pressure drop and maximum, system efficiency
- Polyamide thrust bearing and ball seal compounds
- Low actuation torque and high cycles

www.parker.com/hyd/ball

- Assortment of port configurations including threaded, manifold mounted, SAE split flange and a unique 4-bolt rotating SAE flange
- Options include locking handles, panel mounting and limit switches

Series	Function	Pressure Bar (PSI)	Port Sizes	Material
High Pressure				
BVHP	2-Way	414 (6000)	1/4 " - 1 "	Steel or Stainless Steel
BVAH	2-Way	414 (6000)	1 ¹ /4" - 4"	Steel or Stainless Steel
BVHH	2-Way	689 (10,000)	1⁄2" - 2"	Steel or Stainless Steel
BV3H/BV4H	3 & 4-Way	414 (6000)	¹ /4" - 2"	Steel or Stainless Steel
BVMM	2 & 3-Way	414 (6000)	¹ /4" - 2"	Steel or Stainless Steel
Medium Pressure				
BV3D	3-Way (Diverter)	207 (3000)	^{1/4} " - 2"	Steel or Stainless Steel
V500CS	2-Way	138 (2000)	1/4 " - 1 "	Steel
V502SS	2-Way	138 (2000)	¹ /4" - 2"	Stainless Steel
Low Pressure				
BVAL	2-Way (Suction)	28 (400)	¹ /4" - 4"	Aluminum
V500P	2-Way	41 (600)	¹ /4" - 2"	Brass
V590P	2-Way (Right Angle)	17 (250)	¹ /4" - ½"	Brass





Mobile Accessories

www.parker.com/hyd/accessories



- Flow controls, flow dividers, pilot operated check valves, relief valves, selector valves and bankable/stackable directional control valves
- Flows to 225 LPM (60 GPM)
- Pressures to 207 Bar (3000 PSI)
- Cast iron bodies

Series	Function	Pressure Flow	Pressure (SAE Porting)	Pressure (NTPF Porting)
CFD	Priority-type flow control	56 Liters/Min (15 GPM)	207 Bar (3000 PSI)	138 Bar (2000 PSI)
CFDA	P.C., Priority-type flow control	56 Liters/Min (15 GPM)	172 Bar (2500 PSI)	138 Bar (2000 PSI)
DC	P.C., Priority-type flow control	98 Liters/Min (26 GPM)	241 Bar (3500 PSI)	138 Bar (2000 PSI)
PD/PDC	Flow divider/combiner	75 Liters/Min (20 GPM)	172 Bar (2500 PSI)	138 Bar (2000 PSI)
LO	Sgl./Dbl. pilot operated check	94 Liters/Min (25 GPM)	207 Bar (3000 PSI)	138 Bar (2000 PSI)
LOA	Sgl./Dbl. pilot operated check	38 Liters/Min (10 GPM)	207 Bar (3000 PSI)	138 Bar (2000 PSI)
WJL	Diff. area poppet relief	94 Liters/Min (25 GPM)	207 Bar (3000 PSI)	138 Bar (2000 PSI)
RPJL	Pilot operated relief	94 Liters/Min (25 GPM)	345 Bar (5000 PSI)	138 Bar (2000 PSI)
RPL	P.O. poppet type relief	225 Liters/Min (60 GPM)	345 Bar (5000 PSI)	138 Bar (2000 PSI)
DXV	Ball-type crossover relief	38 Liters/Min (10 GPM)	172 Bar (2500 PSI)	138 Bar (2000 PSI)
DWV	Diff. area crossover relief	113 Liters/Min (30 GPM)	345 Bar (5000 PSI)	138 Bar (2000 PSI)
HP 20	Hydraulic pilot pressure	75 Liters/Min (20 GPM)	207 Bar (3000 PSI)	138 Bar (2000 PSI)
HP 50	Hydraulic pilot pressure	188 Liters/Min (50 GPM)	345 Bar (5000 PSI)	138 Bar (2000 PSI)
S-50 S-75 S-100	Manual selector	75 Liters/Min (20 GPM) 113 Liters/Min (30 GPM) 225 Liters/Min (60 GPM)	207 Bar (3000 PSI)	138 Bar (2000 PSI)
SM	Manual selector	75 Liters/Min (20 GPM)	207 Bar (3000 PSI)	138 Bar (2000 PSI)
НМ	Manual selector	38 Liters/Min (10 GPM)	172 Bar (2500 PSI)	138 Bar (2000 PSI)
DS12,71,75	Manual double selector valve	94 Liters/Min (25 GPM)	207 Bar (3000 PSI)	138 Bar (2000 PSI)
CFQ	Priority-type flow control	113 Liters/Min (30 GPM)	207 Bar (3000 PSI)	138 Bar (2000 PSI)

Control Systems

Cylinders





Flow Control Valves



- Pressure and temperature compensated valves available
- Controlled flow in one or both directions
- Simple set screw locks valve settings
- Versions available with Colorflow scales
- Reverse flow checks optional on several valves
- · Variety of metering needles
- Versions offered with tamperproof option

Series	F	PC [*] K
Туре	Flow	PC flow
Max flow (LPM) (GPM)	11 - 569 3 - 150	11 - 95 3 - 25
Body material Brass Steel Stainless Steel	X X X	x
Port types/sizes NPT SAE BSPP BSPT	¹ / ₈ " - 2" -4 thru -32 ¹ / ₈ "- 2" ¹ / ₈ " - ³ / ₄ "	¹ / ₄ " - ³ / ₄ " -6 thru -12
Max operating press (Bar) (PSI)	345 5000	210 3000

www.parker.com/hyd/flow

Series	PC [*] M	PC [*] MS	TPC	FG3PKC	N	MVI	MV	D	2F1C
Туре	PC flow	PC flow	T & PC flow	T & PC flow	Needle	Cartridge Needle	Metering	Deceleration	PC flow
Max flow (LPM) (GPM)	11 - 189 3 - 50	11 - 189 3 - 50	3.8 - 95 .1 - 25	41.3 11	11 - 265 3 - 70	2 - 95 .5 - 25	4 - 110 .5 - 40	72 - 227 19 - 60	110 29
Body material Brass Steel Stainless Steel	X X	х	х	х	X X X	х	x x	х	х
Port types/sizes NPT SAE BSPP BSPT	¹ / ₄ " - 1 ¹ / ₄ " -6 thru -16		3/ ₈ " _ 3/ ₄ "		¹ / ₈ " - 1 ¹ / ₄ " -4 thru -20 ¹ / ₄ " - ¹ / ₂ "	1/4" - 3/4"	¹ / ₈ " - 1" -4 thru -16 ¹ / ₈ " - 1" ¹ / ₄ " - ¹ / ₂ "	3/8" - 3/4"	
Subplate		¹ / ₄ " - 1"		3/8"				³ / ₈ " - ³ / ₄ "	3/ ₈ ", 3/ ₄ "
Max operating press (Bar) (PSI)	210 3000	210 3000	210 3000	210 3000	345 5000	345 5000	345 5000	210 3000	350 5075

Industrial Accessories and Plug Valves



- Valves isolate the gage from damage and pressure surges
- Pressure snubber offers one-piece construction; no maintenance
- Some valves provide partial snubbing while delivering instant pressure
- Spring-loaded spool on specific valves drains fluid to reservoir

www.parker.com/hyd/indacc

- No power source required for double-acting, hand operated pumps
- Certain valves flange mount in any position



Valves Remote Control Systems

Hydraulic



The PCL4 is a hydraulic pilot system for the proportional remote control of directional valves, pumps, motors, etc. It is available with coordinate leverunits, as well as linear units for hand or foot control. The PCL4 is intended primarily for the remote control of hydraulically operated spool actuators and pump regulators in all kinds of mobile and industrial applications. www.parker.com/hyd/pcl4

All connection ports can be obtained with G $^{1}/_{4}$ ", M14x1.5 or $^{9}/_{16}$ " UNF connection threads. The coordinate valve is available in a version with all connections in the base plate. Up to 6 linear units can be built together in a block.

100
テ
PCL4-N

11	
System Type	Hydraulic Pilot Pressure
Control pressure range	1-69 Bar (14-1000 PSI)
Control flow	Max 4 LPM (1 GPM)
Individual control characteristics for each direction	X
Selectable start and final pressures	X
Selectable lever force	X
Curves with straight characteristics	X
Curves with two-step characteristics	X
Curves with forced opening (final step)	X
Friction brake for retention in any position	X
Mechanical or electromagnetic end-position detent	X

Pneumatic



The VP04 is a pneumatic pilot valve for the proportional remote control of directional valves, positioning cylinders, etc. Either linear or coordinate-lever versions of the VP04 are available.

Principal applications include the proportional remote control of pneumatic spool-actuators and positioning cylinders in mobile or industrial hydraulic systems.

68

www.parker.com/hyd/vp04

All connections are furnished with couplings of the plug-in type. The signal ports can be obtained for 6 mm or $^{1}/_{4}$ " O.D. hoses. The primary ports and tank ports are available in 6 mm, 8 mm, $^{1}/_{4}$ " or $^{5}/_{16}$ " I.D.

System Type	Pneumatic Pilot Pressure
Control pressure range	0–8 Bar (0–115 PSI)
Control flow	Max 7 NI/s (14.8 cfm)
Control curves with straight characteristics	х
Mechanical end-position detent	х



Fluid Analys & Conditionii

> Fluid Connectors

Motors

PTOS

Pumps

Pumps/Motors

Cylinders

Valves Threaded Cartridge

Threaded Cartridge Valves



Parker offers the broadest line of threaded cartridge valves, specialty valves and integrated packages in the industry. Parker is staffed with experienced cartridge and application engineers to design and specify products to meet customer applications.

Product Highlights

- Standard cavities sizes from 4–20
- Pressures to 420 Bar (6000 PSI)
- Flows up to 378 LPM (100 GPM)
- Steel and aluminum line bodies
- New RESILON[™] D-Ring Seal eliminates need for back-up rings; improves wear, extrusion and spiral failure resistance (Winner's Circle)
- Spherical Poppet design assures accurate alignment and reduces leakage rating on many valves
- New crimp design eliminates adhesive between adapter and cage
- Custom manifolds available

www.parker.com/hyd/hcs

- Most products hex-chrome free zinc plated
- Adjustment options for pressure & flow controls

Solenoid Valves

- Optional manual overrides
- SUPER COIL exceeds IP69K specifications
 - Water dunk test qualified
 - Endurance tested
 - Water spray and chemical solvent compatibility
 - 10 standard termination options (and many specials)

www.parker.com/hyd/cartcheck

Many DC and AC voltages available

Bodies and Cavities

		www.parker.com/hyd/bc
Parker standard	industry standard, -4 through -20 sizes	www.parker.com/nyd/bc
Counterbalance	single and dual	
Cavity Plugs	-8, -10, -12, -16 sizes	
Special Bodies	unique Sterling and Waterman bodies	

Check Valves

Valve Type	FlowCapacity LPM (GPM)	Max Working Pressure Bar (PSI)
Poppet/Ball type	500 (132)	420 (6000)
Pilot operated	150 (40)	420 (6000)
Dual pilot operated	190 (50)	350 (5000)

Coils and Electronics

Supercoils	IP69K, standard voltages, molded connectors	www.parker.com/hyd/ce
Unicoils	standard voltages, molded connectors	

Directional Controls

Valve Type	FlowCapacity LPM (GPM)	Max Working Pressure Bar (PSI)
Pilot operated spool	400 (105)	420 (6000)

69

Flow Controls

	Valve Type	FlowCapacity LPM (GPM)	Max Working Pressure Bar (PSI)
	Needle valves	225 (60)	420 (6000)
	Pressure compensated	56 (15)	420 (6000)
Press	ure compensated priority	90 (24)	420 (6000)
	Flow dividers/combiners	320 (85)	420 (6000)



Compact Hydraulics

Valves Threaded Cartridge

Load Motor Controls

Valve Typ	FlowCapacity Liters/Min (GPM)	Max Working Pressure Bar (PSI)
Standard pilot assiste	· · · · · · · · · · · · · · · · · · ·	350 (5000)
Vented to atmosphere	180 (48)	350 (5000)

Logic Elements

Valve Type	FlowCapacity LPM (GPM)	Max Working Pressure Bar (PSI)
Poppet	303 (80)	240 (3500)
Spool	500 (132)	420 (6000)

Manual Valves

Valve Type	FlowCapacity LPM (GPM)	Max Working Pressure Bar (PSI)	www.parker.com/hy
Poppet	45 (12)	350 (5000)	
Spool	17 (5)	350 (5000)	

www.parker.com/hyd/pv

www.parker.com/hyd/sv

Pressure Controls

Valve Type	FlowCapacity LPM (GPM)	Max Working Pressure Bar (PSI)
Direct acting relief	100 (26)	420 (6000)
Pilot operated relief	400 (106)	420 (6000)
Direct acting sequence	47 (12)	420 (6000)
Pilot operated sequence	160 (42)	420 (6000)
Direct acting reducing	56 (13)	420 (6000)
Pilot operated reducing	150 (40)	350 (5000)

Proportional Valves

Valve Type	FlowCapacity LPM (GPM)	Max Working Pressure Bar (PSI)
Pressure relieving	95 (25)	350 (5000)
Pressure reducing	30 (8)	210 (3000)
Flow controls	325 (60)	210 (3000)
Directional control	38 (10)	350 (5000)

Shuttle Valves

Valve Type	FlowCapacity LPM (GPM)	Max Working Pressure Bar (PSI)
Insert	38 (10)	420 (6000)
Cartridge	50 (13)	420 (6000)
Spool	175 (46)	420 (6000)

Solenoid Valves

Valve Type	FlowCapacity LPM (GPM)	Max Working Pressure Bar (PSI)
Poppet	75 (20)	350 (5000)
Spool	285 (75)	350 (5000)



Control Systems

Cylinders

Pumps

Rotary Actuators



Motors

PT0s

Pumps

Integrated Hydraulic Circuits



Integrated hydraulic circuits (hydraulic manifold blocks) are designed to meet the many demands on mobile hydraulic equipment. Manifold blocks offer the following benefits:

- Minimum number of tubing, hoses and couplings
- Fewer overall components
- Fewer leakage points
- Less space required
- Complete system solution with optimized functions

Additionally, manifold blocks can be flanged to one or more directional valves as well as to pumps, cylinders, motors and filters.

Some cartridge valve products offered by Parker include:

- Directional control valves
- · Logic elements and flow controls
- Pressure controls
- Proportional valves
- Powershift transmission controls
- Load holding valves
- Check and shuttle valves

Parker offers value-added services such as manifold design using in 3-D CAD and CAM software, application engineering assistance, and assembly and testing capabilities. www.parker.com/hyd/ihc

Parker's expert application engineers, along with the latest computer-aided design technology, can deliver advanced, custom products to market faster. The solution to your problem is only minutes away with parker's quick design proposals and quotes that are created using 3-D CAD.

When you need finished integrated hydraulic circuits with extremely short lead times, the Parker Speed Shop is the place to go.

Once the design is finalized, the Speed Shop process is further streamlined by utilizing electronic communications and approvals. When design specifications meet customer requirements, Parker's CAD-linked prototype machining centers go into motion producing fully functional hydraulic integrated circuits. All prototypes are then fully tested and documented before being released to production. In today's highly competitive market, speed and quality are critical for success.

Cartpak Sandwich Valves



- Standard ISO4401-03, NFPA D03, CETOP3 size bodies designed to accept common -10 size cavity cartridge valves
- Mounted between D1 Series valves and their mounting surface
- Aluminum body for 210 Bar (3000 PSI) operation; ductile iron body for 350 Bar (5000 PSI) operation
- Each Cartpak body offers a wide range of hydraulic control functions

www.parker.com/hyd/cartpak

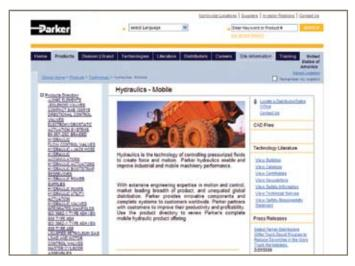
- Functions include:
 - Pressure relief
 - -Pressure reducing
 - -Pressure sequencing -Flow control
 - -Directional control
 - (two-way, three-way)
 - -Proportional flow control
 - -Proportional pressure control





Action Directory

Innovative Products and System Solutions



www.parker.com/hydraulicsgroup

When it comes to hydraulic components and solutions, no company offers more than Parker. Get a jump on your next solution by contacting Parker today.

<u>Sal</u>es

Call: 1-800-C-PARKER (800-272-7537)


Distributor Locator Call: 1-800-C-PARKER Online: www.parker.com/distloc

Literature Call: 1-800-C-PARKER e-mail: c-parker@parker.com Online: www.parker.com/mobilesystems

Training

Software and training programs Call: 216-896-2495 Online: www.parker.com/training

Parker also has Solution Guides available for the Industrial and Truck markets, each paired with an interactive DVD, call 1-800-C-PARKER.



HY19-TD01/US

🔔 WARNING - USER RESPONSIBILITY

FAILURE OR IMPROPER SELECTION OR IMPROPER USE OF THE PRODUCTS DESCRIBED HEREIN OR RELATED ITEMS CAN CAUSE DEATH, PERSONAL INJURY AND PROPERTY DAMAGE.

This document and other information from Parker-Hannifin Corporation, its subsidiaries and authorized distributors provide product or system options for further investigation by users having technical expertise.

The user, through its own analysis and testing, is solely responsible for making the final selection of the system and components and assuring that all performance, endurance, maintenance, safety and warning requirements of the application are met. The user must analyze all aspects of the application, follow applicable industry standards, and follow the information concerning the product in the current product catalog and in any other materials provided from Parker or its subsidiaries or authorized distributors.

To the extent that Parker or its subsidiaries or authorized distributors provide component or system options based upon data or specifications provided by the user, the user is responsible for determining that such data and specifications are suitable and sufficient for all applications and reasonably foreseeable uses of the components or systems.

OFFER OF SALE

The items described in this document are hereby offered for sale by Parker-Hannifin Corporation, its subsidiaries or its authorized distributor. This offer and its acceptance are governed by the provisions stated in the detailed "Offer of Sale."



DVD Catalog

*Use the DVD search codes provided in this catalog to go directly to the section for that product.



*Use the web addresses provided with each product to go directly to that product or series on the Parker web site. www.parker.com/hyd/X

System Requirements

To view the DVD, the following are required:

- Pentium[®]-class processor
- Win[®] 95 OSR 2.0, Win 98 Sec. Ed., Win ME, Win NT 4.0 (with Service Pack 5 or 6), Win 2000 or Win XP
- 16 MB of RAM (32 recommended)
- 20 MB of available hard-disk space
- DVD player

Acrobat Reader

Catalog files are viewed using Adobe Acrobat Reader. If you do not have Acrobat Reader installed on your PC, it will install from the DVD. If you have Acrobat Reader but do not have the search plug-in, you will be given the option to install Acrobat Reader 6.0 with search.

You must have the search plug-in to take advantage of the search feature described in the next section.

To View the DVD

The DVD is self-loading. Just place it in your DVD drive. Acrobat Reader will open (or install), and the opening page will appear on your monitor. From this page you can navigate to the following sections.

- Search takes you to the search feature. When the search window opens, type a word(s) or code* and press enter. A list of pages where that word appears is shown. Select one and click the View button. Repeat as needed.
- Contents takes you to the selection of catalogs and products on the DVD.
- Product Overview takes you to a .pdf file of this Industrial Hydraulic Solutions Guide.
- Warning/Offer of Sale takes you to these legal documents.
- Getting Started provides a summary of how to navigate using Acrobat Reader.
- Contact Us provides you with phone, fax and online information.

Text links are easily identified by blue type. The catalog files are fully bookmarked to make navigation quick and easy. Each catalog also has a bookmark which will take you to the Parker web home page for that division *if you are online while you are viewing the* DVD. You must first enter your web browser information into the Acrobat preferences.

Adobe and Acrobat are registered trademarks of Adobe Systems Inc.

Windows is a registered trademark of Microsoft Corp.



Sales Offices

Argentina, Buenos Aires Tel: (54) 33 2744 4129

Australia, Castle Hill Tel: (61) 2 9634 7777

Austria, Wiener Neustadt Tel: (43) 2622 23501 0

Belgium, Nivelles Tel: (32) 67 280 900

Brazil, Cachoeirinha RS Tel: (55) 51 3470 9144

Canada, Milton, Ontario Tel: (905) 693 3000

China, Beijing Tel: (86) 10 6561 0520

China, Shanghai Tel: (86) 21 5031 2525

Czech Republic and Slovakia, Klecany Tel: (420) 284 083 111

Denmark, Ballerup Tel: (45) 4356 0400

Finland, Vantaa Tel: (358) 20 753 2500

France, Contamine-sur-Arve Tel: (33) 4 50 25 80 25

Germany, Kaarst Tel: (49) 2131 4016 0

Greece, Athens Tel: (30) 210 933 6450 Hong Kong Tel: (852) 2428 8008

Hungary, Budapest Tel: (36) 1 220 4155

India, Mahape, Navi Mumbai Tel: (91) 22 6513 7081

Ireland, County Dublin, Baldonnell Tel: (353) 1 466 6370

Italy, Corsico, Milano Tel: (39) 02 45 19 21

Japan, Tokyo Tel: (81) 3 6408 3900

Korea, Seoul Tel: (82) 2 559 0400

Malaysia, Subang Jaya Tel: (60) 3 5638 1476

Mexico, Toluca, Edo. de Mexico

Tel: (52) 72 2275 4200

The Netherlands, Oldenzaal Tel: (31) 541 585000

New Zealand, Mt. Wellington Tel: (64) 9 574 1744

Norway, Ski Tel: (47) 64 91 10 00

Poland, Warsaw Tel: (48) 22 57 32400

Portugal, Leca da Palmeira Tel: (351) 22 999 7360 **Romania,** Bucharest Tel: (40) 21 252 1382

Russia, Moscow Tel: (7) 495 645 2156

Singapore, Jurong Town Tel: (65) 6 887 6300

Slovenia, Novo Mesto Tel: (386) 7 337 6650

South Africa, Kempton Park Tel: (27) 11 961 0700

Spain, Madrid Tel: (34) 91 675 7300

Sweden, Spånga Tel: (46) 8 597 95000

Taiwan, Taipei Tel: (886) 2 2298 8987

Thailand, Bangkok Tel: (662) 717 8140

Turkey, Istanbul Tel: (90) 212 482 9106

Ukraine, Kiev Tel: (380) 44 494 2731

United Arab Emirates, Abu Dhabi Tel: (971) 2 678 8587

United Kingdom, Warwick Tel: (44) 1926 317878

USA, Lincolnshire, IL Tel: (847) 821 1500

© 2009 Parker Hannifin Corporation, all rights reserved



Parker Hannifin Corporation **Hydraulics Group** 6035 Parkland Blvd. Cleveland, OH 44124 phone 216 896 3000 fax 216 896 4031 www.parker.com/hydraulicsgroup 7/09 HY19-1012/US