


GK-C CONDENSED CATALOG









MACHINE GUARDING SAFETY PRODUCTS

- Safety Interlock Switches
- Non-Contact Safety Sensors
- Emergency Cable-Pull Switches
- Safety Controllers
- Safety Light Curtains
- Hinged Safety Interlocks
- Safety Edges/Bumpers

- Safety-Rated Limit Switches
- Safety Foot Switches
- Safety Pressure Mats
- Programmable Safety Controller
- Safe Speed Monitors
- Electronic Safety Sensors
- Serial Diagnostic Gateways

SCHMERSAL Safe solutions for your industry

MACHINE SAFEGUARDING SOLUTIONS FOR YOUR INDUSTRY

8

12

Page

-
1 Safety Switches with Separate Actuator4
2 Safety Switches with Solenoid-Latching4
3 Application Accessories5
4 Speed Control5
5 Emergency Cable-Pull Switches6
6 Non-contact Safety Sensors6
7 Pulse-echo based Non-contact
Safety Sensors7

www.comoso.com

5

(3)



Page

,
}
}
)
)
)
)

1 KEYED INTERLOCK SWITCHES





AZ 17



TZG



AZ 3350



AZ 415

Switch Series	Housing Material	Envelope Dimensions	Contact Configurations
AZ17 AZ17zi	Glass-fiber, reinforced thermoplastic	1.25" × 1.25" × 2.5"	1 NO & 1 NC 2 NC
AZ15/16 AZ16zi	Glass-fiber, reinforced thermoplastic	1.25" × 2" × 3"	1 NC 1 NO & 1 NC 2 NC 1 NO & 2 NC 3 NC
TZG	Glass-fiber, reinforced thermoplastic	1.75" × 2" × 3.75"	1 NO & 1 NC 2 NC
SDG	Die-cast aluminum	1.75" × 2" × 6"	1 NO & 2 NC 2 NO & 1 NC 3 NC
AZ3350	Die-cast aluminum	1 ^{.5} " × 1.75" × 4.5"	1 NO & 2 NC 3 NC
SHGV (Key Transfer System)	Die-cast aluminum	1.75" × 1.75" × 4"	1 NO & 1 NC
AZ415	Die-cast aluminum	1.75" × 3.5" × 4"	2 NO & 2 NC

SELECTION GUIDE

2 KEYED INTERLOCK SWITCHES WITH SOLENOID LATCHING SELECTION GUI





AZM 415





	SELECTION GUIDE				
Switch Series	Housing Material	Envelope Dimensions	Contact Configurations		
AZM170	Glass-fiber, reinforced thermoplastic	1.25" × 2.5" × 5"	1 NO & 1 NC 2 NC*		
AZM161	Glass-fiber, reinforced thermoplastic	1.25" × 3.5" × 5.125"	2 NO & 4 NC		
TZF/TZM	Glass-fiber, reinforced thermoplastic	1.5" × 4" × 5"	2 NO & 1 NC*		
TKF/TKM	Die-cast aluminum	2.5" × 3.5" × 8"	2 NO & 2 NC		
TZKF/ TZKM	Glass-fiber, reinforced thermoplastic	1.75" × 2" × 7"	1 NO & 2 NC*		
AZM415	Die-cast aluminum	2" × 5" × 5.5"	2 NO & 2 NC 3 NO & 3 NC		

*Other contact versions available. Please consult factory for additional information.

3 APPLICATION ACCESSORIES

	SCHMERSAL	SELECTION GUIDE
		STS Safety Handle Assembly with Emergency Release Option
		For AZ16, AZ3350, AZ415, AZM161 & AZM415 Interlock Switches
		B25 Safety Door Handle For AZ17 & AZM170 Interlock Switches
		ZSD 3-Position Hand-held Enabling Device
STS with TFA/TFI	B25	Provides machine stop control
		TFH Safety Foot Control
		3-stage operation to stop hazardous movements whether released or fully depressed in an emergency situation
		SEPK(G) Two-Hand Control Consoles
		Lexan or die-cast housing, integrated e-stop mushroom pushbutton, light-force mushroom pushbutton actuators requiring simultaneous operation
		BDF Control Stations
BDF	ZSD	An IP65 Rated enclosure with positions for up to 4 control elements: E-Stop button, illuminated and non-illuminated pushbuttons, selector switches, keyed selector switches, or LED indicator lights.
		TFA/TFI Guard Alignment Aid
		Self centering guide helps align guard and provides end stop. For inside or outside mounting.
		CSA-M-1 Magnetic Latch
ТЕЦ	CEDV(C)	Magnetic force helps keep guard door closed and provides end stop.
TFH	SEPK(G)	

4 SPEED CONTROL







DNDS

	SELECTION GUIDE				
Switch Series	Operating Voltage	Types of inputs monitored	Type of speed control	No. of enabling circuits	No of Aux. outputs
AZS 2305	24VDC 110VAC 230VAC	Time	Timer	3	2 PNP
FWS 1205	24VDC	2 impulse sensors	Standstill	2	2 PNP
FWS 2505	24-230 VAC/DC	2 impulse sensors	Standstill	4	1 NC 2 PNP
SSW 301 HV	115V AC 230V AC 24V AC 24V DC	Back EMF (up to 690V AC)	Sensor-less standstill	2	1 NC
AZR31S1	24VDC 110VAC 230VAC	Back EMF (up to 400V)	Sensor-less standstill	3	1 NC
DNDS	24VDC	Encoder Resolver Proximity switches	Upper/lower Standstill Safe Motion	Various	Various

5 EMERGENCY CABLE-PULL SWITCHES

ZQ900	scomment da a la company
T3Z068	EX-ZQ900
	and a start of the
Ready to fit wire kits	S900

SELECTION GUIDE				
Switch Series	Housing Material	Max. Span	Contact Configurations	Integral E-Stop
ZQ700	Glass-fiber reinforced thermo- plastic	32.5 feet	1 NO & 1 NC 2 NC	No
ZQ900	Die-cast zinc	165 feet	1 NO & 1 NC 2 NC 2 NO & 2 NC 1 NO & 3 NC 4 NC	Available
T3Z 068	Die-cast iron	165 feet (Each Direction)	1 NO & 1 NC 2 NO & 2 NC 3 NO & 3 NC	No
EX-ZQ900	Die-cast Zinc	165 feet	1 NO & 1 NC 2 NC 2 NO & 2 NC 1 NO & 3 NC 4 NC	No
Cable and Accessories available, including S900 Tensioner.				

6 NON-CONTACT SAFETY SENSORS

ENS 16	ECHIERISEL (¢ BPS 280 404 Itsisse 404 ECHIERISEL (b)	
BNS 350/05/STR BNS 350/05/STR MEX.2400C, 10nh, 240m Takete BPS 38-1 BPS 38-1 Takete C		
BNS 36	BNS 303	
	SLHMERSAL N. Sharou (Jerk) (4.7/3 Ngord) 201 Br54654 Br54654 Br54654 Schultzenset 2010 Sharou (Service) (Sharou (Ser	
BNS-B20	BNS40S	

SELECTION GUIDE					
Switch Series	Approximate Envelope Dimensions	Operating Voltage	Contact Configurations		
BNS260	1.0" x 1.4" x 0.5"	24 VDC	1 NO & 1 NC, 2 NC 1 NO & 2 NC, 3 NC		
BNS36	3.5" x 1.0" x 0.5"	24 VDC	1 NO & 1 NC, 2 NC 1 NO & 2 NC, 3 NC		
BNS303	1.18" Dia x 1.74"	100 VAC/DC	1 NO & 1 NC 1 NO & 2 NC		
BNS30 & BNS300	1.18" Dia x 3.07"	24VDC	1 NC		
BNS333	4.5" x 1.7" x 1.7"	24VDC	1 NC		
BNS16	1.25" x 2" x 3"	100 VAC/DC	1 NO & 2 NC		
BNS40S	0.5" x 1.0" x 3.5"	24 VAC/DC	1 NO & 2 NC		
BNS-B20	N/A	24 VDC	1 NO & I NC		

7 PULSE-ECHO & RFID TECHNOLOGY ...NON-CONTACT SAFETY SENSORS



CSS 34

Gateway



	SELECT		
Switch Series	Туре	Envelope Dimensions	Output Configurations
CSS 180	Cylindrical Safety Sensor	0.7"Dia. × 3.6"	2 PNP Safety 1 Diagnostic
CSS 30S	Stainless Steel Cylindrical Safety Sensor	1.18"Dia. × 3.5"	2 PNP Safety 1 Diagnostic
CSS 34	Rectangular Safety Sensor	1" × 4" × 1"	2 PNP Safety 1 Diagnostic
CSS 16	Safety Sensor in AZ16 Housing	1.25" × 2" × 3"	2 PNP Safety 1 Diagnostic
RSS36	Rectangular RFID Sensor	1" x 1" x 4.2"	2 PNP Safety 1 Diagnostic
SD Gateways for Field Bus		Serial Diagn	ostic Converters

SELECTION GUIDE

...ELECTRONIC SAFETY SWITCHES WITH OR WITHOUT LOCKING



AZ 200



MZM 100



RSS36

AZM200



MZM 120

SELECTION GUIDE				
Switch	Туре	Envelope	Output	
Series		Dimensions	Configurations	
AZ 200	Interlock	1.57" x 1.96" x 8.66"	2 PNP Safety 1 or 3 Diagnostic	
AZM 200	Solenoid	1.57" x 1.96" x	2 PNP Safety	
	Interlock	8.66"	1 Diagnostic	
MZM 100	Magnetic- Latching Interlock	1.75" × 7.25" × 1.75"	2 PNP Safety 1 Diagnostic	
MZM 120	IP69K Magnetic-	1.75" × 7.25" ×	2 PNP Safety	
	Latching Interlock	1.75"	1 Diagnostic	

8 HINGED SAFETY INTERLOCK SWITCHES





TESZ





TESF

SELECTION GUIDE						
Switch Series	Housing Material	Angular Displacement for Contact Opening	Contact Configurations			
TESF	Die-cast zinc	3° Fixed or Adjustable	1 NO & 2 NC 2 NO & 2 NC			
TESZ	Glass-fiber, reinforced thermoplastic	4.5°	1 NO & 2 NC 3 NC			
TVS335	Die-cast aluminum, enamel finish	2°	1 NO & 1 NC 2 NC			
T.C 235	Die-cast zinc, enamel finish	4.5°	1 NO & 1 NC 2 NC 1 NC			
T.C 236	Glass-fiber, reinforced thermoplastic	4.5°	1 NO & 1 NC 2 NC 1 NC			

9 SAFETY-RATED LIMIT SWITCHES



*Heavy-duty limit switches available. Please consult factory.

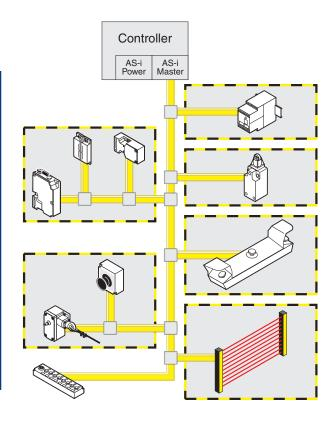
SELECTION GUIDE							
Switch Series	Housing Material	Housing Dimensions Protection		Contact Config- urations			
Z/T235	Die-cast zinc	1.25" × 1.25" × 2.5"	IP67	1 NO & 1 NC 2 NO 2 NC			
Z/T236	Glass-fibre reinforced thermoplastic	1.25" × 1.25" × 2.5"	IP67	1 NO & 1 NC 2 NO 2 NC			
Z/T335	Die-cast aluminum	1.5" × 1.25" × 3"	IP67	1 NO & 1 NC 2 NO 2 NC			
Z/T336	Glass-fibre reinforced thermoplastic	1.5" × 1.5" × 3"	IP67	1 NO & 1 NC 2 NO 2 NC			
Z332	Die-cast aluminum	1.5" × 1.5" × 3"	IP65	1 NO & 1 NC (snap-action only)			
ZSM476	Glass-fibre reinforced thermoplastic	1.4" x 1.2" x 4"	IP67	1 NC 1 NO 1 NO & 1 NC 3 NC 1 NO & 2 NC			

10 ASI TECHNOLOGY

SCHMERSAL offers a diverse family of AS-Interface Safety at Work (SaW) enabled safety components. Emergency-stop command devices, safety switches, solenoid interlocks or safety light curtains are simply connected to the yellow AS-Interface (ASi) cable. A safety monitor is added for the evaluation of the safety system. ASi wiring systems are one of the most flexible networks available, replacing more complex systems and drastically simplifying wiring and diagnostics, while reducing cost and installation time.

ASi Saw system features:

- · Up to 31 standard and safety slaves
- No safety PLC necessary
- Maximum response time of 40ms
- · Safety-relevant signals can be integrated into plant diagnostics
- · Certified up to Control Category 4 according to EN954-1
- Certified up to PLe to EN ISO 13849-1
- Certified up to SIL 3 to IEC 61508



11 FAIL-TO-SAFE SAFETY EDGES



SCHMERSAL's rugged high-tear resistant rubber safety edges are available as sub-components or produced to user specifications. With a choice of aluminum mounting rails, they offer easy installation wherever crushing or shearing points must be safeguarded.

12 SAFETY PRESSURE MATS



SCHMERSAL offers a broad family of standard and custom-made industrialgrade safety pressure mats. Available in 6 standard sizes ranging from 250mm x 500mm to 1000mm x 1500mm and an infinite choice of custom shapes

SMS 4 system available with a choice of 2 different edge finishing profiles.

SMS 5 system manufactured with an integrated trim, eliminating the need for a trim kit package.

SMS 5

13 OPTO-ELECTRONIC SAFETY DEVICES



SCHMERSAL offers a family of fully CE-compliant "Category 4" Safety Light Curtains. Units are available with 14mm, 30 and 50mm resolution for protection fields of 170mm to 1770mm. Each features an integral safety controller with dual 500mA PNP safety outputs and built-in blanking function as standard features. Units are UL & CSA certified, and IP67 rated. Models are available that provide IP69K protection — making them able to withstand high-temperature and high-pressure washdowns. Additional models are available with an integrated muting function, allowing process materials to pass through the curtain out of the hazardous area while still preventing workers from entering.

In addition SCHMERSAL offers their Series SLB Category 2 and Category 4 single light beams for perimeter guarding. Category 2 units feature a 4m sensing range. Category 4 units feature a 15m sensing range. Each is available with a compatible safety controller and plug-in cables for easy installation.

14 PROTECT – PSC



The Protect PSC is a modular, programmable safety control system designed to accept emergency-stop command devices, safety switches and opto-electronic protective devices. The modular design gives the user the ability to select individual input and output modules to configure a system to meet their individual requirements, with future expansion possible.

Unique to the PSC is the ability to build a complex safety system without programming. This is accomplished using the Mode 1 operating mode, a "hard-wired" version where the system functions result from the arrangement or order of the individual modules at the master/sub-master module. The different system modules provide the user with a fixed number of inputs and outputs. Mode 3 is the free programmable operating mode, where different inputs and outputs of the entire system can be assigned by means of an IEC 61 131-compliant programming language. The smallest system includes 8 inputs and 6 outputs, with over 250 inputs/outputs available when the system is fully extended. The Protect PSC is suitable for Control Category 4 to EN 954-1, PLe to EN13 849-1 or SIL 3 to IEC 61 508.

15 SAFETY CONTROLLERS **Protect**. SERIES

For monitoring & control of machine guarding safety systems using:

- Safety Interlock Switches
- Safety Limit Switches
- Safety Light Curtains
- E-Stop Pushbuttons
- Cable-Pull Switches
- Two-Hand Controls



SELECTION GUIDE								
Model	Operating Voltage (U _B)	Types of Inputs Monitored	No. of Input Devices Monitored	No. of Safety Outputs	No. of Auxiliary Outputs	Feedback Moni- toring	Type of Reset	Cross- short Monitoring
SRB 201 ZH	24V DC	Two-hand control (dry contacts)	2	2	1 N.C.	Yes	Automatic	Yes
SRB 301 HC/R	24V AC/DC or 48-230V AC	Two-hand control Safety Mats	2	3	1 N.C.	Yes	Monitored- manual	Yes
SRB 301 HC/T	24V AC/DC or 48-230V AC	Safety Mats	1	3	1 N.C.	Yes	Monitored- manual or Automatic	Yes
SRB 202 MSL	24V DC	Muting module	2	2	2	Yes	Automatic	Yes
SRB 206 ST*	24V AC/DC or 48-230V AC	Dry contacts	6	2	6 PNP	Yes	Monitored- manual or Automatic	No
SRB 206 SQ*	24V AC/DC or 48-230V AC	Dry contacts	6	2	6 PNP	Yes	Monitored- manual or Automatic	Yes
SRB 211 AN	24V AC/DC	Dry contacts	1	2 (stop 0) 1 (stop 1)	1 PNP	Yes	Monitored- manual or Automatic	Yes (selectable)
SRB 211 ST	24V AC/DC	Dry contacts or PNP-type outputs	1	2 (stop 0) 1 (stop 1)	1 PNP	Yes	Monitored- manual or Automatic	Yes (selectable)
SRB 301 LC or SRB 301 LCI	24V AC/DC	Dry contacts	1	3	1 N.C.	Yes	Manual or Automatic	Yes (selectable)
SRB 301 LCB	24V AC/DC	Dry contacts or PNP-type outputs	1	3	1 N.C.	Yes	Manual or Automatic	No
SRB 301 MC	24V AC/DC	Dry contacts or PNP-type outputs	1	3	1 N.C.	Yes	Manual or Automatic	Yes
SRB 301 MA	24V AC/DC	Dry contacts or PNP-type outputs	1	3	1 N.C.	Yes	Monitored- manual	Yes (selectable)
SRB 301 ST	24V AC/DC	Dry contacts or PNP-type outputs	1	3	1 N.C.	Yes	Monitored- manual or Automatic	Yes (selectable)
SRB 301 ST- 230V	48V-230V AC	Dry contacts	1	3	1 N.C.	Yes	Monitored- manual or Automatic	No
SRB 301 SQ- 230V	48V-230V AC	Dry contacts	1	3	1 N.C.	Yes	Monitored- manual or Automatic	Yes
SRB 324ST	24V AC/DC	Dry contacts or PNP-type outputs	1	3 (stop 0) 2 (stop 1)	1 N.C. plus 3 PNP	Yes	Monitored- manual or Automatic	Yes
SRB 401 LC	24V AC/DC	Dry contacts	1	4	1 N.C.	Yes	Manual or Automatic	Yes
SRB 504 ST	24V AC/DC	Dry contacts or PNP-type outputs	1	5	1 N.C. plus 3 PNP	Yes	Monitored- manual or Automatic	Yes

Model	Operating Voltage (U _B)	Types of Inputs Monitored	No. of Input Devices Monitored	No. of Safety Outputs	No. of Auxiliary Outputs	Feedback Monitoring	Type of Reset	Cross-short Monitoring		
	DIFFERENTIATED-INPUT SAFETY CONTROLLERS									
SRB 202 C	24V DC	Dry Contacts	2	2	2 N.C.	Yes	Depends upon model	Depends upon model		
SRB 400 C	24V DC	Dry Contacts	2	4	None	Yes	Depends upon model	Depends upon model		
	SAFETY OUTPUT EXPANSION MODULE									
SRB 402 EM	24V AC/DC	N/A	N/A	4	2 N.C.	Yes	Automatic	N/A		
SRB 401 EM	115V AC	N/A	N/A	4	1 N.C.	Yes	Automatic	N/A		
INPUT EXPANSION MODULE										
Protect-IE	24V DC	Dry contacts	4	N/A	4 PNP	N/A	N/A	Yes		
Protect-PE	24V DC	Dry/PNP contacts	4	N/A	5 PNP	N/A	N/A	Yes		







IP69K Light Curtain



N-Series Control Devices & Indicator Lights



MZM120 (Pulse Echo)



BNS40S (Coded-magnet)




CSS30S (Pulse Echo)

K Series joysticks



RSS36 (RFID)



IP69K Test environment

Schmersal offers a range of products that meet IP69K sealing requirements ... tolerating high temperature (up to 80°C) steam or water washdowns at pressures up to 1500 psi. They are easy to clean, specifically designed to prevent the accumulation of process substances, dirt and/or bacteria.

The IP69K rating is ideal for applications where hygienic conditions are critical (food processing, medical equipment, meat packaging and pharmaceutical manufacturing). Also for harsh outdoor environments, including construction equipment, all-terrain vehicles, portable equipment, marine and automotive applications.

The range of IP69K-rated products include N series control devices and indicator lights, K series joysticks, Type 2 or 4 safety light curtains, and non-contact sensors which use coded magnets, RFID, or Pulse Echo technologies.

For additional product information, please consult factory.



660 White Plains Road Suite 160 Tarrytown, New York 10591

Tel: (914) 347-4775 Fax: (914) 347-1567

E-mail: infousa@schmersal.com

www.schmersalusa.com

SCHMERSAL Canada

> 15 Regan Road Unit #3 Brampton, Ontario L7A 1E3

Tel: (905) 495-7540 Fax: (905) 495-7543

E-mail: infocanada@schmersal.com

www.schmersalcanada.com